

OPHTHALMIC PRODUCTS EYESFIRST®

ACCESSORIES

ADHESIVE FOILS

BINOCULARITY TESTS

COLOUR TESTS

EARLY INTERVENTION

EYE DRESSINGS

LENS OCCLUDERS

LOW VISION TESTS

OCCLUSION EYE PATCHES

OPHTHALMOSCOPES

PRISMS

REFRACTION

STEREO TESTS

SURGICAL INSTRUMENTS

VISUAL ACUITY TESTS

VISUAL REHABILITATION



EDITION 2020/2021

Legal notice:



Konrad-Zuse-Strasse 15	
33758 Schloss Holte-Stukenbrock (Germany)	

VAT no. DE 811 775477 +49 (0)5207 991688-0 Phone: +49 (0)5207 991688-28 Fax: Picture credits: © Good-Lite Company © HEINE Optotechnik GmbH & Co. KG info@eyesfirst.eu E-Mail: © Kay Pictures Ltd orders@eyesfirst.eu © MASKET DESIGN, LLC info@tshs.eu © OCULUS Optikgeräte GmbH © Pietrasanta Pharma S.p.A. Internet: www.tshs.eu © tai11 – shutterstock.com © Zobel-Fotografie Online-shop: www.eyesfirst.eu © 3B Scientific

Amtsgericht Bielefeld

HRB 34919

Commercial use solely upon prior approval of the authors

OPHTHALMIC PRODUCTS

Product section	Table of contents	Page	
Eye Patches, Eye and Wound Dressing Materials	ORTOPAD® Occlusion Eye Patches (BOYS, GIRLS, SOFT boys, SOFT girls, boys, girls, funpack, white, skin)	6 – 10	nd erials
	Information about MASTER-AID® products	11	Eye and Materi
	luxeye® Lens Occluders (rectangular and round) Eye Patches, ORTOLUX® Moisture Chamber Eye Shields Eye Compresses, Eye Shields, Spool Plasters	12 – 13 14 15	Eye Patches, Ey ound Dressing N
	Wound Dressing Materials	16	Mol
EYESFIRST®	Table of contents	Page	
Adhesive foils and Prisms	Adhesive Prism foils, Adhesive Occlusion foils, Adhesive Spherical foils Prism bars, Individual prisms, Prism Vergence stick, Prism Vergence glasses Block Prism sets	18 19 20	Foils and Prisms
Vision Tests	Paediatric Vision Tests Visual development Tests, Rehab Tests, Cognitive LEA [™] Tests, Form-Colour Preference Tests Neuro-Orthoptic Tests Fixation targets, LEA GRATINGS® Tests Preferential Looking Tests, Far distance Tests (charts) LEA [™] -Ring binders far distance, LEA [™] Core Tests, Near vision Tests, Examination Sets KAY PICTURES Visual acuity tests Massachusetts Illuminated Cabinets, Translucent VA charts, Low Contrast charts ETDRS charts for Illuminated Cabinets	21 22 - 23 24 - 25 26 27 - 28 29 - 33 34 35 36 - 43 44 - 48	Vision Tests
	Low Contrast Tests (incl. Evans, MARS, Charts, Ring binders, LEA GRATINGS®) Low Vision Tests	49 – 50 51 – 52	
Diagnostics	Binocularity Tests, Occluders, OKN Instruments, Kestenbaum glasses, Maddox Cross Trial Frames, Trial Lenses set, Refraction and accessories, Confirmation/Prism Flippers Trial Lenses (metal rim), Loupe easyloupe®, Indicators, Retina Lenses Stereo Tests (incl. LANG-STEREOPAD®, TNO-Test, Dinosaur Test) Colour Tests Visual Field Tests	53 - 61 62 - 65 66 - 67 68 - 69 70 - 71 72	Diagnostics
Accessories	Consumables Miscellaneous (Diagnostic eye products)	73 74 - 78	Access.
HEINE-Instruments	Ophthalmoscopes, digital Ophthalmoscope Ophthalmology Sets, Retinoscopes, Hand-held Slit Lamp, Ophthalmoscopy Lenses Hand-held Instruments, Chargers Handles, Rechargeable Batteries, Spare Bulbs, Accessories	80 81 82 83 - 85	HEINE Instruments
Surgical Instruments	Titanium: Forceps, Scissors, Specula, Needle Holders, Choppers, Manipulators/Hooks Stainless steel: Forceps, Scissors, Specula, Needle Holders, Cannulas Surgical Container Trays Miscellaneous (Titanium/Stainless steel)	86 - 95 96 - 100 100 101 - 102	Surgical Instruments
Product listing	In alphabetical order	103 – 106	G

General information: Some products may not be available in all countries. For further information please contact the appropriate country representative and / or refer to our international trading partners list.

Certified according to EN ISO 13485:2016



Certificate

The Certification Body

MEDCERT Zertifizierungs- und Prüfungsgesellschaft für die Medizin GmbH Pilatuspool 2 – 20355 Hamburg – Germany

herewith confirms that the company

Trusetal Verbandstoffwerk GmbH Konrad-Zuse-Straße 15 33758 Schloß Holte - Stukenbrock Germany

has introduced, applies and maintains a Quality Management System in the area of:

Design, purchase, manufacture, final inspection, storage and distribution of medical devices as per attachment 1

The compliance of the Quality Management System with the requirements of the below mentioned standard was verified by an audit:

EN ISO 13485:2016

The license of certification is subject to surveillance by MEDCERT.

This certificate is valid until: 06 October 2021

Report No.: 1779FS21F Process No.: QS - 1779 Certificate No.: 1779GB445181025

Hamburg, 25 October 2018

MEDCERT Certification Body (Rainer Klatt)







We will continue to strive to protect the environment.





is made of an exceptionally soft and breathable fleece with special light-excluding pad and very skin-friendly hypo-allergenic adhesive.

All ORTOPAD[®] eye patches are latex-free and hypo-allergenic.

General information:

Every box of ORTOPAD[®] SOFT boys and girls, ORTOPAD[®] ELITE boys, ELITE girls, ORTOPAD[®] boys, ORTOPAD[®] girls and ORTOPAD[®] funpack contains

- 5 different designs
- individually wrapped occlusion eye patches and
- one set of instructions

Sizes of ORTOPAD[®] eye patches:

approx. 67 mm x 50 mm
(up to 2 years old)
approx. 76 mm x 54 mm
(from 2 to 4 years old)
approx. 85 mm x 59 mm
(upwards of 4 years old)

The advantages at a glance:

- ergonomic shape
- nasal slits for improved fitting
- soft light-excluding pad
- hypo-allergenic adhesive





The designs on these occlusion eye patches were created especially to appeal to boys. Five designs with a soft layer, ergonomic shape, nasal slits, a light-excluding centre pad and a very skin-friendly adhesive. ORTOPAD® boys: Junior Qty: 50 Stock co Medium Qty: 50 Stock co Regular Qty: 50 Stock co

Stock code: US70234 Stock code: US70235 Stock code: US70236





These occlusion eye patch designs were created especially for girls. Five designs with a soft layer, ergonomic shape, nasal slits, a lightexcluding centre pad and a very skin-friendly adhesive.

ORTOPAD[®] girls:

JuniorQty: 50StocMediumQty: 50StocRegularQty: 50Stoc

Stock code: US70231 Stock code: US70232 Stock code: US70233

rom natura

amboo





eye patches can be removed without any pain.



IVE



UNIQUE SOFT TEXTURE

OPFOODAD



R

ORTOPAD SOFT BOYS

Unique texture eye patches for boys with a soft fleece, ergonomic shape, nasal slits, a light-excluding centre pad and a very skin-friendly adhesive.

 ORTOPAD* SOFT boss

 Junior
 Qty: 50
 Stock code: IN73521

 Medium
 Qty: 50
 Stock code: IN73522

 Regular
 Qty: 50
 Stock code: IN73524

Made from natural bamboo



Unique texture eye patches for girls with a soft fleece, ergonomic shape, nasal slits, a light-excluding centre pad and a very skin-friendly adhesive.

ORTOPAD® SOFT girls

Junior	Qty: 50	Stock code: IN73421
Medium	Qty: 50	Stock code: IN73422
Regular	Qty: 50	Stock code: IN73424

8 TRUSETAL VERBANDSTOFFWERK GMBH Stock codes may change during the year - please enquire.

Note: Qty = Quantity



The large scale designs on these occlusion eye patches were created especially to appeal to boys. Five designs with a soft layer, ergonomic shape, nasal slits, a light-excluding centre pad and a very skin-friendly adhesive.



ORTOPAD® boys large scale designs:JuniorQty: 50Stock code: IN73321MediumQty: 50Stock code: IN73322RegularQty: 50Stock code: IN73324



Large

scale

designs



The large scale designs on these occlusion eye patches were created especially to appeal to girls. Five designs with a soft layer, ergonomic shape, nasal slits, a light-excluding centre pad and a very skin-friendly adhesive.



Made rom natura

bamboo

Eye Patches, Eye and Vound Dressing Materials

ORTOPAD® girls large scale designs:

Junior	Qty: 50	Stock code: IN73221
Medium	Qty: 50	Stock code: IN73222
Regular	Qty: 50	Stock code: IN73224





Occlusion eye patches with large scale designs for boys and girls. Ergonomic shape, nasal slits and a very skin-friendly adhesive, a lightexcluding centre pad on a soft layer ensure optimal comfort.

ORTOPAD[®] funpack

Junior Qty: 50	Stock code: US70131
Medium Qty: 50	Stock code: US70132
Regular Qty: 50	Stock code: US70134





White occlusion eye patches for use in occlusion treatment. ORTOPAD[®] is made of exceptionally comfortable and breathable fleece, is remarkably soft and especially suitable for use on all sensitive skin types. With light-excluding centre pad and very skin-friendly adhesive.

Made from natural bamboo

ORTOPAD®

Junior	Qty: 50	Stock code: US70021
Medium	Qty: 50	Stock code: US70022
Regular	Qty: 50	Stock code: US70024

Every box includes colourful stickers for decorating the occlusion eye patches.





Made from natural bamboo

Every box includes colourful stickers for decorating the occlusion eye patches.



comes with a special light-excluding centre pad and very skin-friendly adhesive.

the year - please enquire.

This beige-coloured occlusion eye patch is

extremely gentle to skin. The soft fleece offers

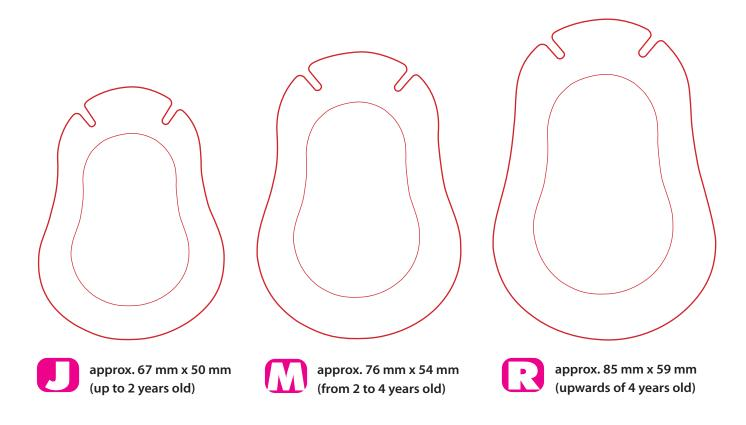
outstanding comfort and breathability and

ORTOPAD[®] Skin Junior Qty: 50 Stock code: US70121 Regular Qty: 50 Stock code: US70124

Stock codes may change during

Note: Qty = Quantity

Illustration of the ORTOPAD® outlines in original size





10 TRUSETAL

Properties

The adhesive dressings of the MASTER·AID[®] product family are produced using an adhesive without solvent and latex free. These UV-crosslinked pressure-sensitive adhesives are applied by transfer coating and ensure excellent adhesion to the substrate. For the consumer it is especially important that the product, in comparison to other adhesives, is solvent-free and latex-free, therefore does not cause irritation and allergies.

Application

The pressure-sensitive adhesive is activated only by slight pressure or friction during application. It is then the body temperature which keeps the adhesive properties active. The pressure-sensitive adhesives have optimum adhesive properties, can be removed again painlessly and leaves no residue on the skin

Protection of the environment

The adhesives in use with our products ensure a clean production process. The coating does not release any solvents that are harmful for the environment or the production staff. This obviates the need for fume hoods or systems for disposal of toxic materials. These features ensure production of unique dressings that excel in environmental protection as well.





The alternative

...to occlusion eye patches and press-on foils!

Especially suitable for use by allergy sufferers and in cases of psychological resistance to use of adhesive eye patches. Attaches simply to glasses by means of a velcro fastener. Breathable, very comfortable Alcantara® material. luxeye® is available in three colours and sizes as well as two fastening types. To determine the correct size, use the maximum diameter of the eyeglass lens and the rim extension.





Product list luxeye® rectangular

	Colour	Size	Eyeglass Side	Silicone/Saddle Bridge	Stock code
	red	4 cm x 3.5 cm 5 cm x 3.5 cm	left left	Nose Nose	51101 51102
and	red	4 cm x 3.5 cm 5 cm x 3.5 cm	right right	Nose Nose	51111 51112
(19)	red	4 cm x 3.5 cm 5 cm x 3.5 cm	left left	Sil Sil	51121 51122
	red	4 cm x 3.5 cm 5 cm x 3.5 cm	right right	Sil Sil	51131 51132
	blue	4 cm x 3.5 cm 5 cm x 3.5 cm	left left	Nose Nose	51201 51202
TED	blue	4 cm x 3.5 cm 5 cm x 3.5 cm	right right	Nose Nose	51211 51212
	blue	4 cm x 3.5 cm 5 cm x 3.5 cm	left left	Sil Sil	51221 51222
	blue	4 cm x 3.5 cm 5 cm x 3.5 cm	right right	Sil Sil	51231 51232
	beige	4 cm x 3.5 cm 5 cm x 3.5 cm	left left	Nose Nose	51301 51302
Tot	beige	4 cm x 3.5 cm 5 cm x 3.5 cm	right right	Nose Nose	51311 51312
140	beige	4 cm x 3.5 cm 5 cm x 3.5 cm	left left	Sil Sil	51321 51322
	beige	4 cm x 3.5 cm 5 cm x 3.5 cm	right right	Sil Sil	51331 51332



Product list luxeye® round

	Colour	Size	Eyeglass Side	Silicone/Saddle Bridge	Stock code
	red	3.5 cm 4.0 cm 4.5 cm	left left left	Nose Nose Nose	50101 50102 50103
	red	3.5 cm 4.0 cm 4.5 cm	right right right	Nose Nose Nose	50111 50112 50113
	red	3.5 cm 4.0 cm 4.5 cm	left left left	Sil Sil Sil	50121 50122 50123
	red	3.5 cm 4.0 cm 4.5 cm	right right right	Sil Sil Sil	50131 50132 50133
	blue	3.5 cm 4.0 cm 4.5 cm	left left left	Nose Nose Nose	50201 50202 50203
(G)-	blue	3.5 cm 4.0 cm 4.5 cm	right right right	Nose Nose Nose	50211 50212 50213
	blue	3.5 cm 4.0 cm 4.5 cm	left left left	Sil Sil Sil	50221 50222 50223
	blue	3.5 cm 4.0 cm 4.5 cm	right right right	Sil Sil Sil	50231 50232 50233
	beige	3.5 cm 4.0 cm 4.5 cm	left left left	Nose Nose Nose	50301 50302 50303
(CO)	beige	3.5 cm 4.0 cm 4.5 cm	right right right	Nose Nose Nose	50311 50312 50313
	beige	3.5 cm 4.0 cm 4.5 cm	left left left	Sil Sil Sil	50321 50322 50323
	beige	3.5 cm 4.0 cm 4.5 cm	right right right	Sil Sil Sil	50331 50332 50333



Comment: Sil = Silicone bridge Nose = Nose pads

VERBANDSTOFFWERK GMBH 13

Eye patches

Size: approx. 75 mm x 55 mm

Eye patch beige with elastic band

Qty: 1 Stock code: 59016

SLOCK CO



Large eye patches


Soft eye patch for the extensive coverage of the eye. Also as cover for visual field examination.

Fixing with elastic band

Size: approx. 130 mm x 60 mm

Qty: 1

Stock code: 59017



ORTOLUX[®]

Sterile, ergonomically contoured self-adhesive eye shield with transparent, unbreakable chamber (11 mm depth). Hypo-allergenic due to a very skin-friendly adhesive. Especially suitable for maintaining a moisture chamber in cases of lagophthalmus and after care for LASIK surgeries. The shield enables a wide visual field.

Chamber depth: 11 mm Chamber size: approx. 56 mm x 37 mm

ORTOLUX®AIR

Sterile, ergonomically contoured self-adhesive eye shield with transparent, unbreakable chamber (11 mm depth) and with peripheral perforation for a comfortable aeration of the eye area, without visual field limitation.

Especially suitable for post-operative use (e.g. after cataract operations) and for protective care of the eye.

Chamber depth: 11 mm Chamber size: approx. 56 mm x 37 mm

Available in two different sizes:

small	Qty: 1	Stock code: 70105		
small	Qty: 20	Stock code: 70106		
Total size: approx. 96 mm x 67 mm				

large	Qty: 1	Stock code: 70107	
large	Qty: 20	Stock code: 70108	
Total size: approx. 113 mm x 80 mm			

Available in two different sizes:

small	Qty: 1	Stock code: 70135	
small	Qty: 20	Stock code: 70136	
Total size: approx. 96 mm x 67 mm			

large	Qty: 1	Stock code: 70137	
large	Qty: 20	Stock code: 70138	
Total size: approx. 113 mm x 80 mm			

Eye Patches, Eye and Nound Dressing Materials

> 14 TRUSETAL VERBANDSTOFFWERK GMBH



With nasal slits for better fitting

OPTOMED[®]

Sterile, self-adhesive eye compresses. Made of comfortable and breathable non-woven fleece with a thick wound pad and a remarkably gentle adhesive. Suitable for quick and sterile wound care in medical practices and clinics or for after care by patients at home. Also as cover for visual field examination.

Qty: 10	Stock code: 70118
Qty: 25	Stock code: 70119

Size: approx. 96 mm x 66 mm Wound cover: approx. 66 mm x 37 mm



OPTOMED[®] SIMPLEX

Sterile, fused edge, non-adhesive eye compresses with outstanding moisture absorbency and a thick wound pad. Also comfortable when wearing glasses and for children. For use in postoperative treatment, with corneal injuries and ointment dressings.

New box:	
Qty: 25	Stock code: 70205

Sterile bulk for major use:			
Qty: 500 Stock code: 7020	6		
Non-sterile bulk for major use:			
Qty: 500 Stock code: 7020	7		

Size: approx. 65 mm x 57 mm



Eye shields

Aerated eye shields, for protective care of the eye and after eye-surgery, transparent.

Transparent,	non-sterile
--------------	-------------

Qty: 125	Stock code: 59012
Qty: 1	Stock code: 59011

Size: approx. 80 mm x 66 mm





White, remarkably soft plaster for highly sensitive skin; with hypoallergenic adhesive. Rolled up on an x-ray translucent plastic ring. The supporting material consists of thin polyester viscose fleece.

1.25 cm x 5 m	Qty: 18	Stock code: 70055
2.5 cm x 5 m	Qty: 12	Stock code: 70056
5 cm x 5 m	Qty: 6	Stock code: 70057



ROLLSILK[®]

White silk plaster with hypo-allergenic adhesive rolled up on an x-ray translucent plastic ring. Breathable, easy to tear material.

1.25 cm x 5 m	Qty: 18	Stock code: 70050
2.5 cm x 5 m	Qty: 12	Stock code: 70051
5 cm x 5 m	Qty: 6	Stock code: 70052



With glitter

effect!

With glow effect!

INJECTION und INJECTION COLOR

All around adhesive injection plaster on a roll. Breathable strip made of soft non woven fleece (cotton). Particularly indicated for wound dressing and protection after injection. Hypo-allergenic adhesive, suitable even to sensitive skin of children and seniors.

Size: approx. 39 mm x 18 mm Qty: 100 on a roll

INJECTION white

Qty: 100 on a roll	Stock code: 70425
INJECTION color	Ladybird beetle
Qty: 100 on a roll	Stock code: 70424
INJECTION color	SPOOKY
Qty: 100 on a roll	Stock code: 70477

QUADRA®MED ROUND/SQUARE

The small, white adhesive wound dressings made of soft non-woven fabric are particularly kind to the skin. The antiseptic wound pad effectively supports the prevention and treatment of bacterial wound infections. Both formats are on a roll, hygienically protected in the dispenser box and easy to tear off thanks to the perforation.

QUADRA®MED	ROUND Ø = 25 mm
Qty: 150	Stock code: 70074
QUADRA®MED	SQUARE 38 mm x 38 mm
Qty: 100	Stock code: 70075

CUTIFLEX[®] ROUND/SQUARE

Both small-format adhesive film dressings offer waterproof and visually discreet wound protection. They are individually sealed, rolled (with perforation for tearing off) and hygienically protected in the dispenser box. The polyurethane film allows moisture to pass through unhindered from inside outwards. Two base film layers allow wrinklefree application.

CUTIFLEX®	ROUND	Ø = 25 mm
Qty: 150	Sto	ck code: 70007
CUTIFLEX®	SQUARE	38 mm x 38 mm
Qty: 100	Sto	ck code: 70008

STERIGRAP®

Sterile wound closure strips made of non-elastic supporting fleece. Extremely effective wound closure and to treat lacerations without the need for suturing. Only 2.5 mm (3.5 mm) wide in the middle, ends widened to 8 mm (13 mm). With hypo-allergenic adhesive.

Format	
--------	--

Format 2

Format 1

32 mm x 8 mm	Qty: 5	Stock code: 70345
70 mm x 13 mm	Qty: 5	Stock code: 70340
32 mm x 8 mm	Qty: 60	Stock code: 70379
70 mm x 13 mm	Qty: 60	Stock code: 70380

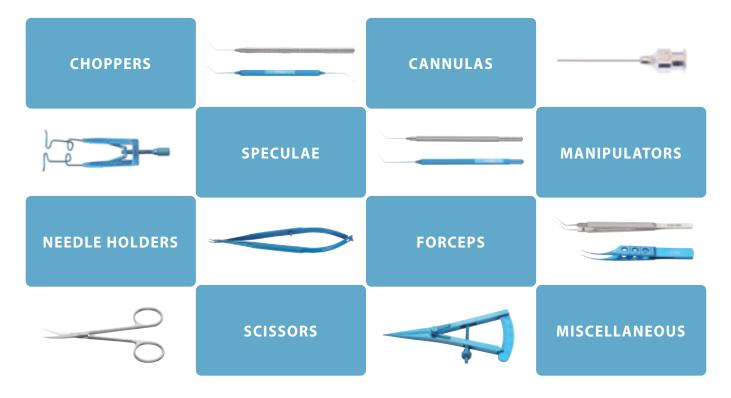
75 mm x 3 mm Qty: 15 Stock code: 70443 75 mm x 6 mm Qty: 12 Stock code: 70445 75 mm x 3 mm Qty: 180 Stock code: 70444 75 mm x 6 mm Qty: 144 Stock code: 70446	Format 2		
75 mm x 3 mm Qty: 180 Stock code: 70444	75 mm x 3 mm	Qty: 15	Stock code: 70443
	75 mm x 6 mm	Qty: 12	Stock code: 70445
75 mm x 6 mm Otv: 144 Stock code: 70446	75 mm x 3 mm	Qty: 180	Stock code: 70444
	75 mm x 6 mm	Qty: 144	Stock code: 70446





Surgical Instruments





www.eyesfirst.eu

Please find more information also in our online-shop:



Each prism foil with marking of base and power

Adhesive Prism foils

For use in diagnostics and treatment, especially for pre-operative prism compensation and medium-term use with changing angles. High image quality because of high quality plastic support material.

Available power:

 $\begin{array}{c} 1\bigtriangleup, 2\bigtriangleup, 3\bigtriangleup, 4\bigtriangleup, 5\bigtriangleup, 6\bigtriangleup, 7\bigtriangleup, 8\bigtriangleup, 9\bigtriangleup, 10\bigtriangleup, \\ 12\bigtriangleup, 15\bigtriangleup, 17.5\circlearrowright, 20\circlearrowright, 25\circlearrowright, 30\circlearrowright, 35\circlearrowright\end{array}$

Please specify the desired power when placing your order.

Size:

approx. 67 mm x 67 mm

INVERTING 4.1 INVERTING 6.4 TRUSETAL OCCLUSION TRUSETAL OCCLUSION INVERTING 6.4 INVERTING INVERTING

Adhesive Occlusion foils

For use with amblyopia and strabismus treatment as an alternative to occlusion eye patches (ORTOPAD®) and glassmounted occluders (luxeye®). Especially suitable for treatment of diplopia and for use as gradually reduced occlusion.

Available power:

Full occlusion: beige, neutral grey, blue (patterned). Light perception foils as:

light perception, < 0.10, 0.10, 0.20, 0.30, 0.40, 0.60, 0.80

The grades indicate the possible visual acuity through the film (for a reference visual acuity of 1.00 decimal).

Available as sheet, suitable for up to 10 foils or as individual foil.

Individual foil sizes blue :

approx. 4,3 cm x 5,2 cm Individual foil sizes (except blue): approx. 5,3 cm x 5,2 cm Sheet size: approx. 21,5 cm x 10,5 cm

Please specify the desired power when placing your order.



NEW!

Adhesive Spherical foils segments

For medium-term use with accommodative strabismus and hypo-accommodation prior to prescription of bifocal glasses.

Also suitable for use in treatment of Low Vision.

Available power: +1.25 D, +1.50 D, +1.75 D, +2.00 D, +2.50 D, +3.00 D Please specify the desired power when placing your order.

Size: approx. 30 mm x 17 mm

Each pack contains two lens segments.





Prism Bars

 Prism Bar – horizontal (Luneau)

 Available power: 1△, 2△, 4△, 6△, 8△, 10△, 12△, 14△, 16△, 18△,

 20△, 25△, 30△, 35△, 40△

 Prism Bar – vertical (Luneau)
 S

 Available power: 1△, 2△, 3△, 4△, 5△, 6△, 8△, 10△, 12△, 14△, 16△,
 18△, 20△, 25△

Prism Bar set (Luneau) Horizontal and vertical Power from $1 \triangle$ to $40 \triangle$ horizontal, $1 \triangle$ to $25 \triangle$ vertical, $30 \triangle$ and $45 \triangle$ as individual prism. Stock code: 55401

Stock code: 55402

Stock code: 55400

Individual Prisms

Individual prisms rounded (Luneau) For individual choice. Available power: $2\triangle, 4\triangle, 6\triangle, 10\triangle, 12\triangle, 14\triangle, 20\triangle, 50\triangle$

 Individual prisms square (Gulden)

 For individual choice.

 Available power:

 1△, 2△, 3△, 4△, 6△, 8△, 10△, 12△, 18△, 20△, 25△, 30△, 35△,

 40△, 45△, 50△

Please specify the desired power whenplacing your order.



Prism Vergence stick and glasses

Prism Vergence stick For easy vergence testing and treatment. Prism power: 3 cm/m and 12 cm/m

Stock code: 53011

(GL 477700)

Stock code: 53024



Prism Vergence glasses Prism power: 3 cm/m and 12 cm/m Without handle

(GL 477701)







Stock code: 55403

Stock code: 55404

Stock code: 55405

Stock code: 55406

	Stock code: 55425
(GL 113040)	
	Stock code: 55426
(GL 113080)	

Stock code: 55427

(GL 444900)

Stock code: 55428

(GL 444500)

PAEDIATRIC VISION TESTS

Far distance tests

LEA SYMBOLS [®] – single book	Stock code: 52008	Page 29
LEA SYMBOLS®/Tumbling E wallchart 15 lines	Stock code: 52035	Page 28
LEA SYMBOLS® – foldable 10 lines	Stock code: 52054	Page 28

Near vision tests

LEA SYMBOLS® card	Stock code: 52016	Page 3
LEA SYMBOLS® / LEA™ NUMBERS® card	Stock code: 52018	Page 3

0000



1





Stereo tests

Lang test I	Stock code: 54000	Page 68
Lang test II	Stock code: 54001	Page 68
Stereopsis Fly with LEA SYMBOLS®	Stock code: 54006	Page 69
Stereopsis Butterfly	Stock code: 54007-A	Seite 69

Colour tests

Ishihara colour test 14 plates (or similar)	
Matsubara colour plates 10 plates in a book	S

Stock code: 56010	Page 70
Stock code: 56011	Page 70

Opaque Glass Occluders

Butterfly opaque glass occluder (or similar) Stock code: 53009 Page 58

Ophthalmoscopes

HEINE K 180° Ophthalmology set
HEINE mini 3000° LED Ophthalmoscope

Stock code: 57567	Page 81	
Stock code: 57556	Page 80	

Paediatric Visual Acuity Set

Consisting of #52018, #52035, #54000, #56011, #53009 Stock code: 52233 Page 33

All items can be ordered by fax, phone or via our online-shop:









00		
00	Visual Development/Rehab	tests
	All tests and materials for visual development ca with elderly patients suffering from perception o in visual rehabilitation as well as for Neuro-Orth	difficulties and
	LEA 3-D PUZZLE® For training and testing of eye and hand co-ordination. To be used reciprocally. Symbol-size: 5.1 cm x 5.1 cm Format: 17.2 cm x 17.2 cm (GL 251600)	Stock code: 52022
	LEA MAILBOX GAME® For assessment of visual recognition of line orientations. Patients with brain lesions may show a discrepancy between the perception of a line orientation alone (mailbox slot) and the combination with hand function (putting the "letter" in the slot). Ø ca. 21.60 cm (GL 254700)	Stock code: 53509
	LEA RECTANGLES GAME® For the testing of size perception in disabled children. Contains 10 rectangles in 2 colours and 5 sizes with a surface of 10.16 cm ² each. (GL 254600)	Stock code: 53505
	LEA [™] Cone Adaptation test The test does not replace a colour perception test, but allows the assessment of whether definite colour assignment is still possible at reduced luminance levels. The test is everyday-life like and can be performed in the play situation. Contents: 15 red, blue and white plastic chips Format: 5 cm x 5 cm (GL252900)	Stock code: 53506
	LEA SYMBOLS® Playing Cards Symbols of different sizes for testing of near visual acuity in preschool children in the play situation. Contents: 64 cards with symbols Card size: 4 cm x 7 cm (GL 252500)	Stock code: 53504
CD	LEA [™] Domino Set The domino set allows testing near-range vision in a child-oriented manner. Contents: 3 x 16 cards Size: 4 cm x 7 cm (GL251500)	Stock code: 53520



Stock code: 52096



Stock code: 52099



Stock code: 52021



Stock code: 52011





Visual Development/Rehab tests

All tests and materials for visual development can also be used with elderly patients suffering from perception difficulties and in visual rehabilitation as well as for Neuro-Orthoptics.

99	Form-Colour Preference test Test to examine form and colour perception. Contents: Set of 48 test cards, 8 motifs and frames of coloured backgrounds (yellow, green, orange, pin Size: 25 cm × 25 cm Form-Colour Preference test, version II 48 test cards with coloured figures and frames on v Specifically used for additional differentiated testin subjects with perceptual problems.	k, red). vhite background.	Stock code: 52096 Stock code: 52099
21	LEA™ Fixation Stick With LEA SYMBOLS® and fixation targets To effortlessly practice near vision in young childr Length: 11.5 cm	en (GL 486200)	Stock code: 52021
011	LEA™ Single Presentation Cards 30 symbol cards with response plate included VA from 0.10 to 2.50 (3 m) Format: from 10 cm x 12.7 cm to 12 cm x 12 cm	(GL 252700)	Stock code: 52011
Stock code: 52052	HEIDI® Expressions Test Game The test enables early evaluation of vision for con particularly useful with children with multiple disa Set contains 18 cards. Format: 10.16 cm x 10.16 cm		Stock code: 52052
Stock code: 52026	HIDING HEIDI [®] – Low Contrast Test with 4 cards Playful face test for testing of low contrast vision i In the contrast levels: black, 25 %, 10 %, 5 %, 2.5 % Contents: 4 cards, reciprocally printed Format: 23 cm x 23 cm		Stock code: 52026
NEW! Stock code: 52228	HIDING HEIDI [®] – Low Contrast Test with 7 cards In the contrast levels: black, 25 %, 10 %, 5 %, 2.5 % Contents: 7 cards, single printed Format: 23 cm x 23 cm	o and 1.25 % (GL 253510)	Stock code: 52228



NEURO-ORTHOPTIC TESTS

Form-Colour Preference tests

Form-Colour Preference test Form-Colour Preference test, version II

Stock code: 52096	Page 23
Stock code: 52099	Page 23



Near vision test charts

Near vision test chart 3-1	
Near vision test chart 4-1	

Stock code: 52095 Page 30 Stock code: 52193 Page 30

Stock code: 53512



Page 72



Visual field tests

Confrontation test 30°

LEA Fixation Targets Heidi®

HEIDI [®] /fixation paddle, medium (format: ø 13 cm)	Stock code: 52024	Page 26
HEIDI®/fixation paddle, small (format: ø 5 cm)	Stock code: 52025	Page 26





Low Contrast test

HIDING HEIDI® Low Contrast test

Stock code: 52026 Page 23

Low Contrast ring binders for screening

LEA SYMBOLS® – Low Contrast ring binder
LEA NUMBERS $^{\circ}$ – Low Contrast ring binder
SLOAN LETTERS – Low Contrast ring binder

Stock code: 52028	Page 50
Stock code: 52075	Page 50
Stock code: 52181	Page 50

LEA GRATINGS® tests

LEA GRATINGS®-Paddles

Stock code: 52023

Page 26

All items can be ordered by fax, phone or via our online-shop:





www.eyesfirst.eu

TRUSETAL 🤍 24 WERK GMBH

NEURO-ORTHOPTIC TESTS

Preferential Looking t	ests		
Teller Acuity Cards® II	Stock code: 52001	Seite 27	
Nystagmus glasses			
Nystagmus glasses by Frenzel	Stock code: 53516	Page 60	
Refraction Glasses for	children		
Tiger refraction glasses +3.00 D	Stock code: 57012	Page 63	
Colour test			
LEA™ panel 16 – Colour test (Format: Ø 13 cm) Stock code: 56014	Page 71	
OKN Flags			
OKN flag in red-white OKN flag in black-white	Stock code: 53502 Stock code: 53519	Page 60 Page 60	
OKN hag in black-white	Stock code. 55519	rage ou	
Stereo tests (under elimination	of form detection	ר)	
Random DOT test "E"	Stock code: 54018	Page 69	
Frisby Stereo test™ – standard	Stock code: 54014	Page 69	
PASS Test 3 – "Smiley"	Stock code: 54010	Page 69	PASE Test
Accessories			
Reversible Occluding Glasses	Stock code: 57013	Page 76	
Visual Field Fatigue Diffuser	Stock code: 53536	Page 57	
MASK-it ™	Stock code: 59592	Page 73	
	All items		
	be ordere	ed by	

fax, phone or via our online-shop: www.eyesfirst.eu










Fixation Targets

LANG Fixation Stick Reciprocally printed, Format: 14.7 cm length	Stock code: 59513
LANG Fixation Cube Fixation cube with 5 objects for children, red h	Stock code: 59518 andle
LEA™ Fixation Cube – symbols, black/white With LEA SYMBOLS® on a white background	Stock code: 59530 (GL 256400)
LEA™ Fixation Cube – figures, multicoloured Motifs suitable for children, red handle	Stock code: 59531 (GL 256300)
GOOD-LITE [®] Fixation Cube Fixation Cube with green handle, suitable for chil	Stock code: 59595 dren (GL 731010)
HOTV Fixation Cube Black handle	Stock code: 59565 (GL 731011)
Bernell Fixation Stick With red-green suppression test	Stock code: 59579 (GL 542050)
LEA [™] Fixation Targets Heidi®/fixation paddle, medium Format: Ø 1 Heidi®/fixation paddle, small Format: Ø	(,

LEA GRATINGS® tests

LEA GRATINGS® Paddles LEA GRATINGS® are for preferential looking test situation or children and adults with disabilities to determine of Contains 4 paddles incl. case. VA 0.25 cpcm, 0.50 cpcm, 1.00 cpcm, 2.00 cpcm, 4 8.00 cpcm Format: Ø 20.3 cm	etection acuity.	Stock code: 52023
LEA GRATINGS® Acuity Test Allows determination of the distance at which the or grating can be detected. In contrast to the grating patient is asked about how he/she perceives the lines length and width of the test chart. 4 test charts in increments of 8.00 cpcm, 4.00 cpcm, 0.50 cpcm with demonstration card for the patient. Format: Ø 20.3 cm	paddles, the over the entire	Stock code: 52089
LEA GRATINGS [®] Contrast Test For testing of contrast sensitivity under different contra on 4 grades (Contrast 10 %: 0.50 cpcm, 8.00 cpcm; 4 0.50 cpcm and 4.00 cpcm). The test serves to determin in which the patient can identify the direction of line Includes recording forms Format: Ø 20.3 cm	Contrast 2.5 %: ne the distance	Stock code: 52051





Preferential Looking tests

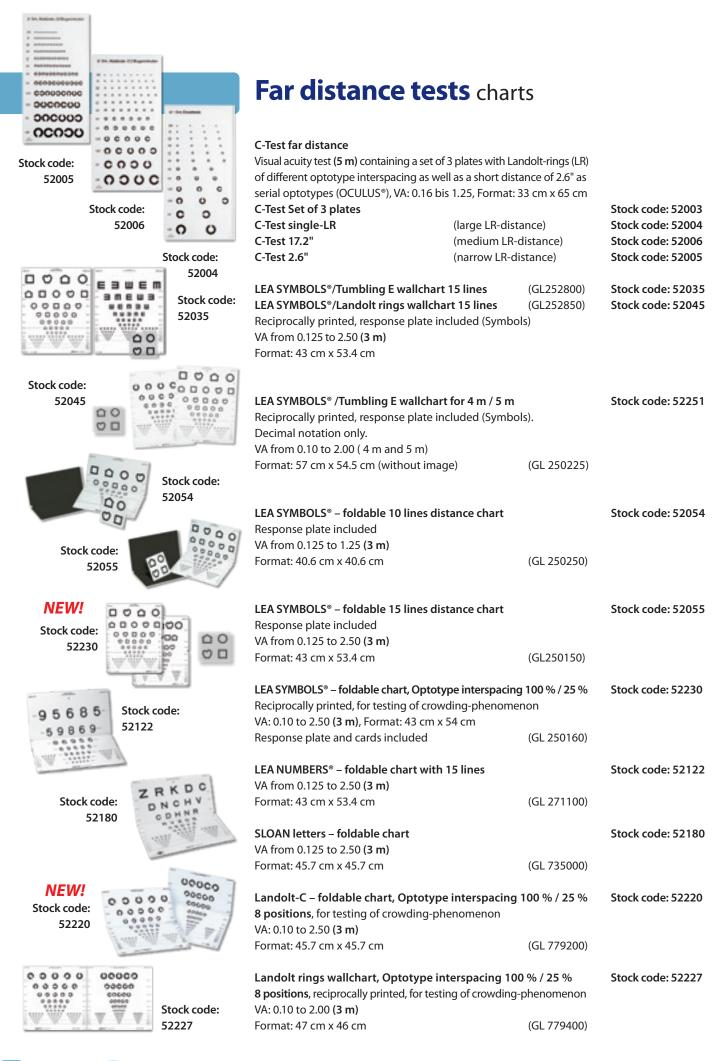
For the testing of visual acuity in non-verbal children or for persons with reduced vision and sensory disorders. Based on the principle of preferential looking.

ode:	Teller Acuity Cards® II For the testing of VA in non-verbal children or in subjects with reduced vision and perceptual disorders. Contents: 16 plates, Size: 56 cm (width) x 25 cm (height)	Stock code: 52001
	Teller Acuity Cards[®] II Half set with 8 plates (without image)	Stock code: 52001-H
3	Cardiff Acuity Cards Standard Set (for age 6 months and older) Visual acuity test based on the principle of preferential looking. Contents: 36 plates (B to M), Size: 23 cm (width) x 30 cm (height)	Stock code: 52000
	Cardiff Acuity Cards Low Vision Set (without image) Contents: 36 plates (LVA to J), Size: 23 cm x 30 cm	Stock code: 52093
	Cardiff Acuity Cards Screening Set (without image) Contents: 25 plates (LVA to M), Size: 23 cm x 30 cm	Stock code: 52092
	Cardiff Low Vision supplementing Cards (without image) 3 additional plates for Low Vision, VA 0.03, 0.039 and 0.05	Stock code: 59805
	Cardiff Contrast Sensitivity Test For the evaluation of contrast sensitivity with toddlers, infants, older children and persons with intellectual and perception impairment. All plates have images of the same size but in 12 contrast levels. 3 plates each per contrast level are based on the preferential looking principle. Contrast levels from 46 % to 1 %, equivalent to a contrast sensitivity of 2.17 to 100. Contents: 36 plates, Format: 23 cm x 30 cm	Stock code: 52200



Stock code: 52200 **Vision Tests**





28 TRUSETAL VERBANDSTOFFWERK GMBH

Stock code: 52008			
0	LEA™ Ring Binders d	listance 3	m
Co la la			
- I A A A A A A A A A A A A A A A A A A	LEA SYMBOLS [®] – single book		Stock code: 52008
Stock code:	With response chart and cover plate VA from 0.10 to 2.50 (3 m)		
52236	Format: 12.7 cm x 12.7 cm	(GL 250600)	
NEW!	LEA SYMBOLS [®] – single book		Stock code: 52236
-	Contrast: 2.5 % With response chart and cover plate		
	VA from 0.10 to 2.50 (3 m)		
Stock code:	Format: 12.7 cm x 12.7 cm	(GL 250625)	
52010			
and a little	LEA SYMBOLS [®] crowded symbol book		Stock code: 52010
A & 000 0	With response chart without cover plate		
	VA from 0.32 to 1.25 (3 m) Format: 12.7 cm x 12.7 cm	(GL 250700)	
Stock code:		(GE 250700)	
52088	LEA SYMBOLS [®] ring binder – crowding edging		Stock code: 52088
	With response chart without cover plate		
	VA from 0.32 to 1.25 (3 m)		
NEW!	Format: 12.7 cm x 12.7 cm	(GL 259200)	
Stock code:	LEA SYMBOLS® ring binder – crowding edging		Stock code: 52239
52239	Contrast: 2.5 %		
	With response chart without cover plate		
Stock code:	VA from 0.20 to 1.00 (3 m) Format: 10.2 cm x 10.2 cm	(GL 259225)	
52009		(GL 239223)	
	LEA NUMBERS [®] – single book		Stock code: 52009
5	Without response chart included cover plate		
	VA from 0.10 to 2.50 (3 m)		
	Format: 12.7 cm x 12.7 cm	(GL 274000)	
-3	LEA NUMBERS® ring binder – crowding edging		Stock code: 52237
Stock code:	VA from 0.20 to 1.00 (3 m)		
52237	Format: 10.2 cm x 10.2 cm	(GL 274400)	
NEW!			

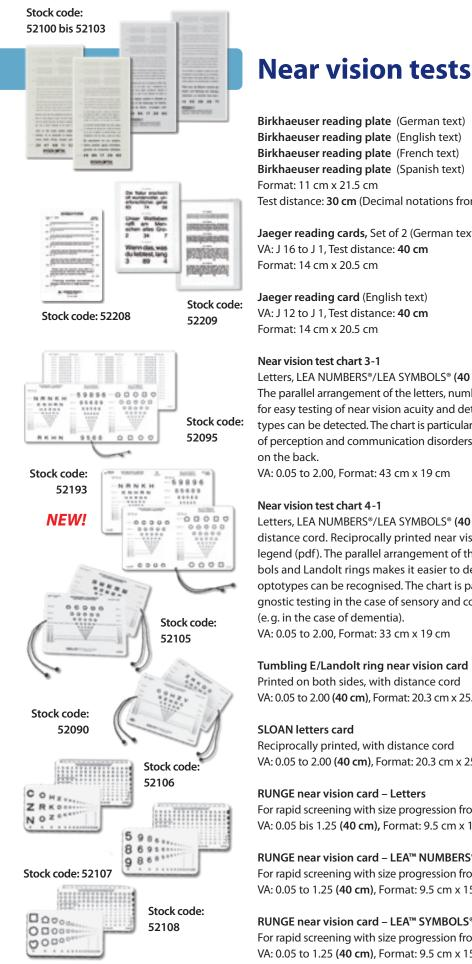


LEA[™] Core Tests Basic set

LEA[™] Core Tests – Basic set Please ask for details

Stock code: 52238 (GL 258600)





reading plate (German text)		Stock code: 52100
reading plate (English text)		Stock code: 52101
reading plate (French text)		Stock code: 52102
reading plate (Spanish text)		Stock code: 52103
n x 21.5 cm		
: 30 cm (Decimal notations from 0.10 to 1	.00)	
ng cards, Set of 2 (German text)		Stock code: 52209
, Test distance: 40 cm		
m x 20.5 cm		
		e. I. I
ng card (English text)		Stock code: 52208
, Test distance: 40 cm	(CL 110600)	
n x 20.5 cm	(GL 119680)	
est chart 3-1		Stock code: 52095
NUMBERS [®] /LEA SYMBOLS [®] (40 cm), with 0	distance cord.	Stock couci 52075
irrangement of the letters, numbers and sy		
ng of near vision acuity and determinatio		
detected. The chart is particularly useful in		
and communication disorders (e.g. deme	-	
-	-	
00, Format: 43 cm x 19 cm	(GL 759000)	
est chart 4-1		Stock code: 52193
NUMBERS [®] /LEA SYMBOLS [®] (40 cm), Land	olt rings, with	
d. Reciprocally printed near vision chart v		
The parallel arrangement of the letters, n	-	
dolt rings makes it easier to determine v		
n be recognised. The chart is particularly	suited for dia-	
ng in the case of sensory and communicat	tion disorders	
ase of dementia).		
00, Format: 33 cm x 19 cm	(GL 759100)	
Landolt ring near vision card		Stock code: 52105
oth sides, with distance cord		510CK COUE. 52105
00 (40 cm) , Format: 20.3 cm x 25.4 cm	(GL 728000)	
	(02,20000)	
rs card		Stock code: 52090
printed, with distance cord		
00 (40 cm) , Format: 20.3 cm x 25.4 cm	(GL 729000)	
vision card – Letters		Stock code: 52106
ening with size progression from left to ri	ght.	
.25 (40 cm), Format: 9.5 cm x 15.9 cm	(GL 756000)	
		Ct
vision card – LEA [™] NUMBERS [®]	abt	Stock code: 52107
eening with size progression from left to ri		
25 (40 cm) , Format: 9.5 cm x 15.9 cm	(GL 756100)	
vision card – LEA™ SYMBOLS®		Stock code: 52108
eening with size progression from left to ri	ght.	
25 (40 cm), Format: 9.5 cm x 15.9 cm	(GL 756200)	



Stock code: 52198

Stock code: 52016

Stock code: 52018

> Stock code: 52020

CD S õ

H NN

Stock code: 52211

Stock code:

52224

Near vision tests

The VA charts #52016, #52087, #52127, #52227 and #52020 have one side with 50% and 25% optotype interspace for testing of crowding phenomenon.

	LEA SYMBOLS® card Reciprocally printed, with response plate and cord VA from 0.05 to 2.00 (40 cm), Format: 20.3 cm x 25.4 cm	(GL 250800)	Stock code: 52016
	LEA SYMBOLS [®] / LEA [™] NUMBERS [®] card Reciprocally printed, with response plate and cord (syr VA from 0.05 to 2.00 (40 cm), Format: 20.3 cm x 25.4 cm (-	Stock code: 52018
Stock code: 52087	LEA NUMBERS® card Reciprocally printed, with distance cord VA from 0.05 to 2.00 (40 cm), Format: 20.3 cm × 25.4 cm ((GL 270900)	Stock code: 52087
	HOTV crowded card Reciprocally printed, with response plate and cord VA from 0.05 to 2.00 (40 cm), Format: 20.3 cm x 25.4 cm ((GL 731000)	Stock code: 52020
Stock code: 52218	Landolt-C near card 8 positions, reciprocally printed, with distance cord VA from 0.05 to 2.00 (40 cm), Format: 20.3 cm x 25.4 cm	(GL 779000)	Stock code: 52218
52210	SLOAN letters card		Stock code: 52198
OHZV	VA from 0.05 to 1.25 (40 cm), Format: 14.0 cm x 20.3 cm	(GL 725000)	
	Lighthouse Near Chart Low Vision Letters (40 cm) VA from 0.025 to 0.80, Format: 23 cm x 35.5 cm	(GL 925400)	Stock code: 52211
ck code: 198			
COHZY SZNDO	Near Vision Card (English text) Combination Near Vision and Reading Card (40 cm) VA from 0.20 to 1.00, Format: 25.4 cm x 20.32 cm	(GL 684600)	Stock code: 52223
W.F	Near Vision Card (French text)		Stock code: 52224
Parallel and the second	Combination Near Vision and Reading Card (40 cm)	<i></i>	
	VA from 0.20 to 1.00, Format: 25.4 cm x 20.32 cm	(GL 658300)	
Stock code:	Near Vision Card (Spanish text)		Stock code: 52225
52223	Combination Near Vision and Reading Card (40 cm)		
*** **********************************	VA from 0.20 to 1.00, Format: 25.4 cm x 20.32 cm	(GL 658100)	
	Near Vision Card (Portuguese text, without image) Combination Near Vision and Reading Card (40 cm) VA from 0.20 to 1.00, Format: 25.4 cm x 20.32 cm	(GL 658200)	Stock code: 52226
	LEA NUMBERS® – Near vision card for 60 cm		Stock code: 52127
0	Reciprocally printed, without response plate	(61.0746.00)	
Stock code: 52225	VA from 0.05 to 2.00 (60 cm) , Format: 20.3 cm × 25.4 cm ((GL 274100)	







ò 0 0 895 0

O. D

0000 0

689

568

00000 C

000

000

o

õ

00000

0000 0000

هغغ

...

Ø

ø

a

Near vision tests

17	NEW!			Ci 50004
	INE VV:	Reading chart – high/10 % low contrast English (40 cm)		Stock code: 52201
	Stock code:	VA from 0.05 to 2.00 (SLOAN) and 0.20 to 1.00 (text)	/ -	
	52201	Format: 20.4 cm x 25.5 cm	(GL 684700)	
	NEU!	Reading chart – high/10 % low contrast		Stock code: 52213
000	1	French (40 cm) VA from 0.05 to 2.00 (SLOAN) and 0.20 to 1.00 (text)		
00000	2/	Format: 20.4 cm x 25.5 cm (without image)	(GL 658700)	
00 000			(,	
Active on Concel	Stock code:			
	52017	LEA SYMBOLS [®] – pocket card Reciprocally printed, without response plate		Stock code: 52017
in Asten		VA from 0.05 to 2.00 (40 cm)		
59896		Format: 9.5 cm x 15.9 cm	(GL 250950)	
6598 568			(02230730)	
	Stock code:	LEA NUMBERS [®] – pocket card		Stock code: 52019
	52019	Reciprocally printed, without response plate		
		VA from 0.05 to 2.00 (40 cm)		
		Format: 9.5 cm x 15.9 cm	(GL 271000)	
and the second	1			
0000		Landolt rings – pocket card		Stock code: 52094
00000		Reciprocally printed, without response plate		510CK COUC. 52074
	Stock code:	VA from 0.05 to 2.00 (40 cm)		
加叉要请	52094	Format: 9.5 cm x 15.9 cm	(GL 758700)	
-				
		Landolt rings – pocket card		Stock code: 52219
Allan .		8 positions (without image)		
0000	1	VA from 0.05 to 2.00 (40 cm) Format: 9.5 cm x 15.9 cm	(GL 779100)	
90000	/	Format. 9.5 cm x 15.9 cm	(GL 779100)	
1.00000	Stock code:			
SIL-W-I	52119	LEA SYMBOLS [®] /Landolt rings – pocket card		Stock code: 52119
10 cm 1		Reciprocally printed, without response plate		
9895	1	VA from 0.05 to 2.00 (40 cm)		
88689	/	Format: 9.5 cm x 15.9 cm	(GL 257900)	
	Stock code:	LEANUMPERC®// and alt vin sectors and		Stock code: 52126
新聞目	52126	LEA NUMBERS [®] /Landolt rings – pocket card Reciprocally printed, without response plate		Stock code: 52126
the second have	52120	VA from 0.05 to 2.00 (40 cm)		
		Format: 9.5 cm x 15.9 cm	(GL 273100)	
"Reality of the				
ZRKE	1			
PNCHY	1	SLOAN-letters/Landolt rings – pocket card		Stock code: 52186
	Stock code:	Reciprocally printed, without response plate VA from 0.05 to 2.00 (40 cm)		
IV Wall	52186	Format: 9.5 cm x 15.9 cm	(GL 758300)	
the second second	52.00			
"HENG"		SLOAN-letters – pocket card, English	(GL 744000)	Stock code: 52253
ZRKD		SLOAN-letters – pocket card, Spanish	(GL 745000)	Stock code: 52183
DNCHY		Reciprocally printed, without response plate		
TORON	Stock code:	VA from 0.05 to 2.00 (40 cm)		
HV-Vi	52183	Format: 9.5 cm x 15.9 cm		





Near vision tests

C-test – Ring Binder (Haase)

Particularly suitable for near vision testing in Low Vision patients. Pages with Landolt rings in wide and narrow interspacing of 2.6". Contains 6 pages with series LR (OCULUS®)

Individual insert sheets C-Test near vision (without image)

Single-LR	0.02 – 0.10
Single-LR	0.10 – 0.70
Single-LR	0.32 – 1.40
Series-LR	0.02 - 0.10
Series-LR	0.10 – 0.70
Series-LR	0.32 – 1.40

Stock code: 52038 Stock code: 52039 Stock code: 52040 Stock code: 52041 Stock code: 52042 Stock code: 52043

Stock code: 52002



Examination Sets

LEA SYMBOLS® – Distance Screener Set(GL 259900)Contents: flipchart with 10 pages, VA from 0.25 to 1.25 (3 m)Format: 8.25 cm x 22.9 cm, response plate and cards included	Stock code: 52049
LEA SYMBOLS® – Near Vision Screener(GL 252000)Contents: 1 card (40 cm), reciprocally printedFormat: 20.3 cm x 25.4 cm, with response plates and cord	Stock code: 52050
HOTV Screening flip chart Massachusetts For Screening in pre-school children as from 3 years onwards Contents: 4 plates (3 m), VA: 0.50 and 0.625 decimal Format: 8.25 cm x 22.9 cm, with response cards (GL 600304)	Stock code: 52204
AAPOS Vision – Screening Set Contents: Distance visual acuity letter chart; distant visual acuity chart with LEA SYMBOLS [®] ; black cover for visual acuity testing, alternatively paediatric glasses occluder for visual acuity testing; 3 m distance cord; answer chart, DVD (in english) (GL 120 AAPOS)	Stock code: 52109
AAPOS Vision – Screening Add-on Set Contents: Near visual acuity chart with Sloan letters; near visual acuity chart with LEA SYMBOLS [®] ; black cover for visual acuity testing; alternatively paediatric glasses occluder for visual acuity testing; butterfly stereo test with polarisation glasses; colour test, DVD (in English) (GL 130 AAPOS)	Stock code: 52110
PROVIKIT VA tests (Provision Project) Contents: LEA SYMBOLS® card #52016, LEA 3-D PUZZLE® #52022, LEA SYM- BOLS® – Low Contrast ring binder #52028, LEA SYMBOLS® Playing Cards #53504, LEA RECTANGLES GAME® #53505, LEA MAILBOX GAME® #53509, LANG stereo test II #54001	Stock code: 52234
Paediatric Visual Acuity Set Contents: LEA SYMBOLS® / LEA NUMBERS® card #52018, LEA SYMBOLS® / Tumbling E wallchart #52035, LANG stereo test I #54000, Matsubara colour plates #56011, Butterfly opaque glass occluder #53009	Stock code: 52233





KAY PICTURES

KAY PICTURES provides an alternative to other vision tests designed for young children. The picture charts were developed in the UK to allow easy visual acuity screening with pictures in preschool children. The revised version is already suitable for screening from 18 months of age.



KAY PICTURES Single Crowded Book (3 m)

Individual pictures with LogMAR visual acuity steps from 1.00 to -0.10 and additional near test and answer chart. The pictures each have a border to test the crowding phenomenon. Altogether, the test contains six different pictures, four per visual acuity step. Suitable for nonverbal visual acuity screening from 18 months of age.

n 18 months of age. (KPTSINGLE)

Stock code: 52247

Stock code: 52246



KAY PICTURES Linear Crowded Book (3 m)

Series test with LogMAR visual acuity steps from 0.70 to - 0.20 and additional near test and answer chart. The pictures are arranged in a row of five boxes to produce a continuous crowding effect. Four different picture arrangements are present per visual acuity step. Suitable for nonverbal visual acuity screening from 30 months of age. (KPTLINEAR)



KAY PICTURES Screening Book (3 m)

Compact book in DIN A5 format with individual pictures and picture series for screening. Suitable for nonverbal vision screening from 18 months of age. LogMAR visual acuity: 0.80 to – 0.10 (3 m) With answer chart (KPTSCREEN)

This book was developed specially for screening the visually impaired. It has individual picture presentations in fourteen LogMAR visual acuity steps from 1.30 to 0.00. With additional near vision test and answer chart. Suitable for nonverbal visual acuity screening from Stock code: 52248

Stock code: 59813

Stock code: 59813

NEW!

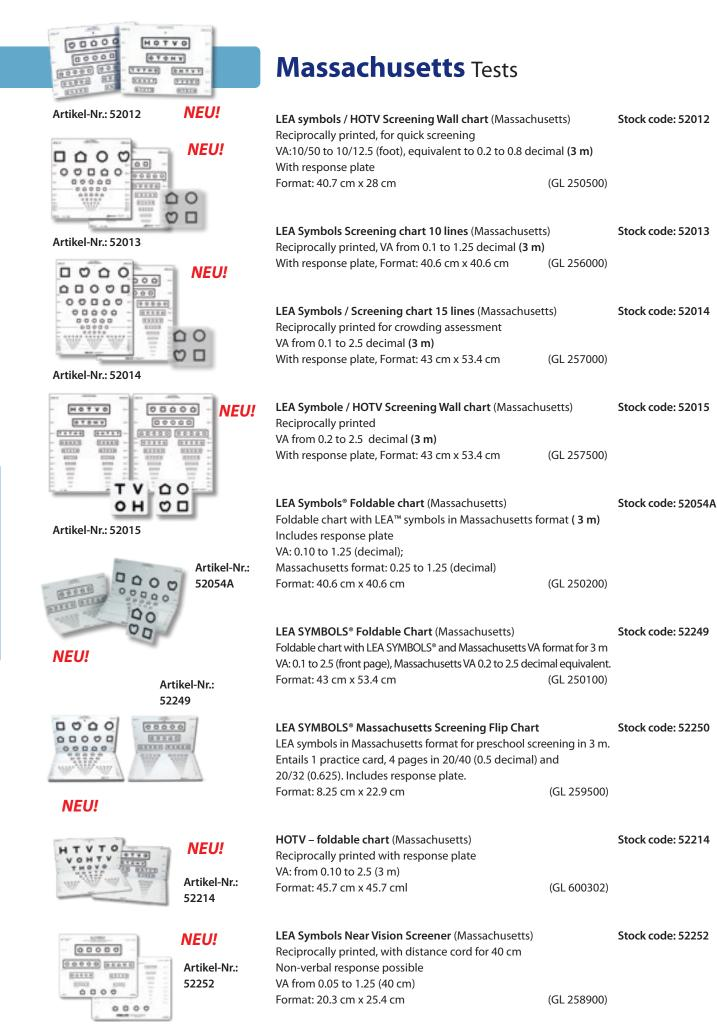


34 TRUSETAL VERBANDSTOFFWERK GMBH

KAY PICTURES Low Vision Book (3 m)

18 months of age.

(KPTLOW)



Online-shop: www.eyesfirst.eu

TRUSETAL VERBANDSTOFFWERK GMBH





Illuminated Cabinets

Illuminated Cabinets allow constant indirect illumination of vision tests, as recommended by the WHO.

Specifically suitable for portable use:

Illuminated Cabinet ESV 1200 Cabinet with LED lights for best illumination. Com 23 cm x 35.6 cm charts. Includes storage compartm (without chart).	Stock code: 52067	
Format: 36 cm x 23.2 cm x 5.4 cm (H/W/D)	(GL ESV1200)	
Illuminated Cabinet Quantum ESV 1500 (without o	Stock code: 52197	
Variant to ESV 1200, calibrated for study purposes (sim		
Corresponds in dimensions to ESV 1200 light box.		
Format: 36 cm x 23.2 cm x 7.8 cm (H/W/D)	(GL ESV1500)	

Illuminated Cabinets ETDRS

Self-calibrating ESV 3000 ETDRS Viewer (without chart)	Stock code: 52069
Illuminated cabinet with LED lights (can be wall mounted), illumination	
for both photopic and mesopic light levels.	
3 adjustable luminance levels upon choice (the viewer automatically calibrates to 85 cd/m ² or 3 cd/m ²).	
Format: approx. 62 cm x 65 cm x 9.75 cm (H/W/D) (GL ESV3000)	



сонгу

SZNDC

V K C N R

ESC 2000 ETDRS Viewer (without chart)	Stock code: 52104	
The ESC 2000 ETDRS Viewer is a priceworthy alternative to the		
ETDRS Viewer ESV 3000. All ETDRS charts fit both viewers.		
Format: approx. 62 cm x 65 cm x 7.65 cm (H/W/D) (GL ESC2000)		

Please see matching Visual Acuity charts on page 39 to page 49.

Image shows

ESV 3000 with

additional

glare lights









Stock code: 52168







Stock code: 52194

LUVIS mini - Illuminated Cabinet

NEW! LUVIS mini - Illuminated Cabinet

Stock code: 52207

Standardized conditions for testing contrast vision, appropriate for MARS contrast tests and smaller eye chart formats and colour tests with a size up to approx. 38 cm x 28 cm.

Examinations to record visual acuity and contrast threshold require homogeneous illumination of the visual tests according to DIN EN ISO 8596:2009 and DIN 58220. These requirements are not met with conventional room lighting or a desk lamp.

Luvis mini uses diffuse reflected light to allow even light distribution over the entire eye chart. An illumination difference of only 3% is made possible with the device; at present, a 25% tolerance in uniformity of illumination is specified.

Advantages of the LUVIS mini:

- Meets the lighting specifications of EN ISO 8596 (luminance ca. 200 cd/m²)
- Achieves standardized, comparable and reproducible results
- Innovative and simple lighting solution
- Format: 47 cm (height) x 37 cm (width) x 16 cm (depth)

Illuminated Cabinets accessories

k code: 52168	ESV 3000 Glare Lighting for ETDRS viewer ESV 3000	(GL 500100)	Stock code: 52168
T	Floor stand ESV 3000 for light boxes ETDRS and CSV	, (GL 500004)	Stock code: 52070
1	Floor stand for ESV 1200 and ESV 1500 (image as for item no. 52070)	(GL 705000)	Stock code: 52178
Stock code: 52070	Transport bag for ESV 1200 and ESV 1500 Bag for light boxes ESV 1200 and ESV 1500 with adjus strap.	table carrying (GL 904020)	Stock code: 52194
E	Replacement cable for light box Super Pinhole Macu l (without image)	l a (GL 300320)	Stock code: 52135

Vision Tests






Stock code: 52137

CSV System

Stock code: 52163 CSV-1000 HGT viewer with glare lighting and 1 test chart #52138 The gold standard for measuring contrast vision and glare sensitivity. Self-calibrating light system. Please see the matching CSV charts at the bottom of this page. Weight: approx. 13.6 kg Format: 69.69 cm x 53.34 x 10 cm (GL 500050) Illuminated viewer CSV-1000 and 1 test chart #52091 Stock code: 52137 Standardised contrast test device with corresponding CSV vision testing chart. Self-calibrating light system without glare sensitivity testing. Please see the matching CSV charts at the bottom of this page. Weight: approx. 13.6 kg Format: 69.69 cm x 53.34 x 10 cm (GL 500000)

.	
•••••	
•••••••••••••	
÷*******	





CSV charts

CSV charts only suitable for CSV-1000 HGT viewer

CSV Contrast chart test "1000 E" Contrast chart with grid pattern for differentiated contesting. At the recommended test distance of 2.5 m to will test 3, 6, 12 and 18 cycles / degree. Does not fit ETDRS Viewers. Format: 49.5 cm × 44.5 cm		Stock code: 52091
CSV contrast chart "10005" The CSV contrast chart "10005" is generally used for co for cataracts in the office or for mobile clinics. The uppe with the usual visual acuity test series from 0.1 to 1.33, grid pattern (6 or 12 cycles/degree), lowest segment traffic situations. Format: 49.5 cm × 44.5 cm	ermost segment a segment with	Stock code: 52138
CSV-1000 ETDRS chart – SLOAN letters "R" The CSV-1000 ETDRS chart "R" offers a standardised tes on American standard illumination 85 cd/m2. Format: 49.5 cm × 44.5 cm	st surface, based (GL 500003)	Stock code: 52139






> Stock code: 52221



Stock code: 52059



Stock code: 52060



Stock code: 52205

NEU!

Stock code: 52112



Stock code: 52202



Stock code:52062

Vision charts distance · translucent

LogMAR charts for illuminated cabinets #52067 and #52197. Please note the various test distances.


Landolt ring chart, translucent		Stock code: 52058
Repetitive groups		
Without response plate		
VA from 0.125 to 2.00 (3 m)		
Format: 23 cm x 35.6 cm	(GL 600703)	
Landolt ring chart, translucent		Stock code: 52221
8 positions		
Repetitive groups		
Without response plate		
VA from 0.125 to 2.00 (3 m)		
Format: 23 cm x 35.6 cm	(GL 779300)	
LEA SYMBOLS [®] chart, translucent		Stock code: 52059
Response plate included		
Repetitive groups		
VA from 0.16 to 2.50 (3 m)		
Format: 23 cm x 35.6 cm	(GL 252401)	
I EA SYMPOLS® translucant chart with 12 lines of		Stock code: 52112
LEA SYMBOLS [®] , translucent chart with 13 lines, set With response plate		Stock code: 52112
VA from 0.16 to 2.50 (3 m)		
Format: 23 cm x 35.6 cm	(GL 250400)	
Format: 25 cm x 55.6 cm	(GL 230400)	
LEA NUMBERS [®] chart, translucent		Stock code: 52060
Repetitive groups		
Without response plate		
VA from 0.16 to 2.50 (3 m)		
Format: 23 cm x 35.6 cm	(GL 271200)	
Tumbling E chart, translucent		Stock code: 52202
Linear-spaced Distance chart in American notation (2	.0/20)	
VA from 0.20 to 1.25 (3 m)		
Format: 23 cm x 35.6 cm	(GL 600738)	
Tumbling E chart, translucent wide-spaced		Stock code: 52205
Linear-spaced Distance chart in American notation (20	/20) and wide	
inter-optotype distance		
VA from 0.20 to 1.25 (3 m)		
Format: 23 cm x 35.6 cm	(GL 600722)	
HOTV chart, translucent		Stock code: 52062
Without response plate		
VA from 0.16 to 2.50 resp. 20/125 to 20/8 (3 m)		
Format: 23 cm x 35.6 cm	(GL 600736)	

Vision Tests





Stock code: 52171



Stock code: 52115




Stock code: 52123


40



LogMAR charts for illuminated cabinets #52067 and #52197. Please note the various test distances.

Translucent chart with 13 lines – SLOAN letters Repetitive groups Without response plate		Stock code: 52172
VA from 0.16 to 2.00 (4 m) Format: 23 cm x 35.6 cm	(GL 600739)	
SLOAN letters chart, translucent Without response plate Repetitive groups VA from 0.12 to 2.00 (3 m)		Stock code: 52061
Format: 23 cm x 35.6 cm	(GL 600705)	
SLOAN letters chart, translucent Scrambled version with Repetitive groups Without response plate VA from 0.16 to 2.00 (4 m)	Stock code: 522	240
Format: 23 cm x 35.6 cm	(GL 600762)	
Translucent chart with 13 lines – SLOAN letters Repetitive groups Without response plate VA from 0.16 to 2.00 (6 m) Format: 23 cm x 35.6 cm	(GL 600737)	Stock code: 52171
LEA SYMBOLS® – Translucent chart with 12 lines, set Repetition groups Response plate included VA from 0.20 to 2.50 (4 m)		Stock code: 52115
Format: 23 cm x 35.6 cm	(GL 255100)	
LEA SYMBOLS [®] – Translucent chart with 12 lines, set Repetition groups Without response plate (without image) VA from 0.20 to 2.50 (4 m)		Stock code: 52116
Format: 23 cm x 35.6 cm	(GL 255101)	
LEA NUMBERS [®] – Translucent chart with 12 lines, set Repetition groups Without response plate VA from 0.20 to 2.50 (4 m)		Stock code: 52123
Format: 23 cm x 35.6 cm	(GL 271300)	





Stock code: 52125



Stock code: 52184



Stock code: 52185

Vision charts near · translucent

LogMAR charts for illuminated cabinets #52067 and #52197. Please note the various test distances.

LEA SYMBOLS® – Translucent chart With response plate VA from 0.05 to 2.00 (**66 cm**) Format: 23 cm x 35.6 cm Stock code: 52118

(GL 257800)

LEA NUMBERS® – Translucent chart near with 12 lines Without response plate VA from 0.05 to 2.00 (66 cm) Format: 23 cm x 35.6 cm (GL

Translucent near vision card – SLOAN letters Without response plate VA from 0.05 to 2.00 (**66 cm**) Format: 23 cm x 35.6 cm Stock code: 52125

(GL 273000)

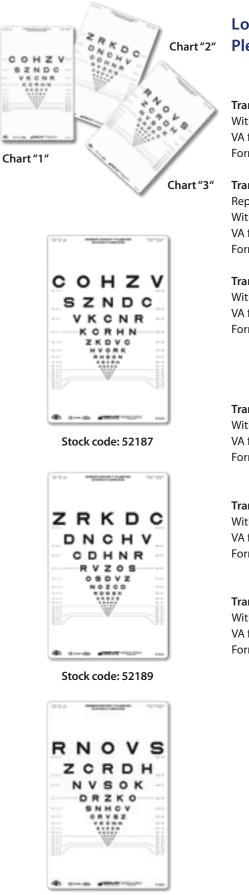
Stock code: 52184

(6) ---

(GL 756300)

Translucent near vision card – SLOAN letters Without response plate VA from 0.05 to 2.00 **(66 cm)** Format: 23 cm x 35.6 cm Stock code: 52185

(GL 756400)




42 TRUSETAL VERBANDSTOFFWERK GMBH

Vision charts intermediate distance · translucent


LogMAR charts for illuminated cabinets #52067 and #52197. Please note the various test distances.

Translucent chart, near – SLOAN letters, chart "1" Without response plate VA from 0.05 to 2.00 (66 cm) Format: 23 cm x 35.6 cm	(GL 758410)	Stock code: 52188
Translucent chart, near – SLOAN letters, chart "2" Repetition groups Without response plate VA from 0.05 to 2.00 (66 cm)		Stock code: 52190
Format: 23 cm x 35.6 cm Translucent chart, near – SLOAN letters, chart "3" Without response plate VA from 0.05 to 2.00 (66 cm) Format: 23 cm x 35.6 cm	(GL 758510) (GL 758610)	Stock code: 52192
Translucent chart, near – SLOAN letters, chart "1" Without response plate VA from 0.05 to 2.00 (80 cm) Format: 23 cm x 35.6 cm	(GL 758400)	Stock code: 52187
Translucent chart, near – SLOAN letters, chart "2" Without response plate VA from 0.05 to 2.00 (80 cm) Format: 23 cm x 35.6 cm	(GL 758500)	Stock code: 52189
Translucent chart, near – SLOAN letters, chart "3" Without response plate		Stock code: 52191





LEA[™] Low Contrast chart – symbols 2,5 %



LEA[™] Low Contrast chart – symbols 10 %

	9 5	8 9)
8	396	58	5
11-			\$1.00
- 11	685	596	11++
= (1	569	958	
11	968	585-	
	6.9.1	359	
11-	05905	59858	114
4.4-4	00015	06965	114
ii:	11110 11110 1111	11111 11111 11111	
	States and a	100.00	

LEA^m Low Contrast chart – numbers 10 %



SLOAN Low Contrast chart – letters 25 %

Low Contrast charts translucent

LogMAR charts for illuminated cabinets #52067 and #52197. Please note the various test distances.

LEA SYMBOLS [®] Low Contrast chart – 1.25 % (withou With response plate, VA from 0.12 to 2.50 (3 m)	t image) (GL 253700)	Stock code: 52076
LEA SYMBOLS [®] Low Contrast chart – 2.5 %		Stock code: 52027
With response plate, VA from 0.12 to 2.50 (3 m)	(GL 253800)	
LEA SYMBOLS® Low Contrast chart - 5 % (without in	nage)	Stock code: 52077
With response plate, VA from 0.12 to 2.50 (3 m)	(GL 253900)	
LEA SYMBOLS [®] Low Contrast chart – 10 %		Stock code: 52078
With response plate, VA from 0.12 to 2.50 (3 m)	(GL 254000)	
LEA SYMBOLS® Low Contrast chart - 25 % (without i	mage)	Stock code: 52079
With response plate, VA from 0.12 to 2.50 (3 m)	(GL 254100)	

LEA NUMBERS [®] Low Contrast chart – 1.25 % (withou VA from 0.12 to 2.50 (3 m)	ut image) (GL 271500)	Stock code: 52080
LEA NUMBERS® Low Contrast chart – 2.5 % (without VA from 0.12 to 2.50 (3 m)	image) (GL 271600)	Stock code: 52081
LEA NUMBERS [®] Low Contrast chart – 5 % (without in VA from 0.12 to 2.50 (3 m)	nage) (GL 271700)	Stock code: 52082
LEA NUMBERS [®] Low Contrast chart – 10 % VA from 0.12 to 2.50 (3 m)	(GL 271800)	Stock code: 52083
LEA NUMBERS [®] Low Contrast chart – 25 % (without VA from 0.12 to 2.50 (3 m)	image) (GL 271900)	Stock code: 52084


SLOAN letters Low Contrast chart – 1.25 % (without in VA from 0.12 to 2.50 (3 m)	image) (GL 600754)	Stock code: 52177
SLOAN letters Low Contrast chart – 2.5 % (without in VA from 0.12 to 2.50 (3 m)	nage) (GL 600753)	Stock code: 52176
SLOAN letters Low Contrast chart – 5 % (without ima VA from 0.12 to 2.50 (3 m)	ige) (GL 600752)	Stock code: 52175
SLOAN letters Low Contrast chart – 10 % (without im VA from 0.12 to 2.50 (3 m)	age) (GL 600751)	Stock code: 52174
SLOAN letters Low Contrast chart – 25 % VA from 0.12 to 2.50 (3 m)	(GL 600750)	Stock code: 52173




at 400 at			
-00000-			
- 00000 - - 00000 -	ETDRS charts LogMAR		
- 00000 -	-		
i W i	ETDRS translucent charts for ETDRS	/iewer #5200	59 and #52104.
-1 10-1-1	Please note the various test distance	25.	
Stock code: 52063			
- 00000 -	ETDRS chart – Landolt rings		Stock code: 52063
- 00000 -	Translucent chart for 4 m distance VA from 0.10 to 2.00		
	Format: 62 cm x 65 cm	(GL 500037)	
Stock code: 52167	ETDRS chart – Landolt rings		Stock code: 52167
- 0 0 0 0 0 -	Translucent chart for 4 m distance, 8 positions		Stock code. 32107
00000	VA from 0.10 to 2.00		
	Format: 62 cm x 65 cm	(GL 500070)	
1 W 1			
Stock code: 52215	ETDRS chart – Landolt rings, scrambled version Translucent chart for 4 m distance, 8 positions		Stock code: 52215
NEW! - 00000 -	VA from 0.10 to 2.00		
- 00000 -	Format: 62 cm x 65 cm	(GL 500071)	
i	ETDRS chart – Landolt rings		Stock code: 52216
a. American → a	Translucent chart for 3 m distance, 8 positions VA from 0.10 to 2.00		
Stock code: 52216	Format: 62 cm x 65 cm	(GL 500072)	
- 00000 - NEW!			
- 00000 -	ETDRS chart – Landolt rings, scrambled version		Stock code: 52217
i W i	Translucent chart for 3 m distance, 8 positions		
	VA from 0.10 to 2.00 Format: 62 cm x 65 cm	(GL 500073)	
Stock code: 52217 HOTVO		. ,	
NEW! VTHOV	ETDRS chart – HOTV		Stock code: 52064
тоуно	Translucent chart for 4 m distance		Stock couc. 32004
HOTHYT HOTTY HOTTY	VA from 0.10 to 2.00		
1 V 1	Format: 62 cm x 65 cm	(GL 500025)	
Stock code: 52064			
-101 121 181 171-	ETDRS chart – HOTV, 50 % Crowding		Stock code: 52229
0 0 0 0 0	Translucent chart for 4 m distance		
• • • • • • • • • • • • • • • • • • •	VA from 0.20 to 1.25 Format: 62 cm x 65 cm	(GL 500035)	
Stock code:		(GE 500055)	
52229			
	ETDRS chart – Tumbling E		
	Translucent chart for 4 m distance	(GL 500044)	Stock code: 52159
	Translucent chart for 3 m distance VA from 0.10 to 2.00	(GL 500061)	Stock code: 52243
	Format: 62 cm x 65 cm		
Stock code: 52159			



Chart "R"







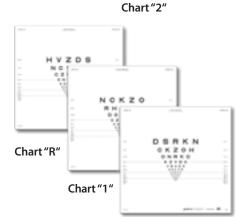


Chart "2"



Stock code: 52170

ETDRS charts Original series · LogMAR

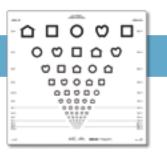
ETDRS charts for ETDRS Viewer #52069 and #52104. Please note the various test distances.

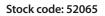
ETDRS original series 4 m – SLOAN letters, chart "R" Standard translucent chart for 4 m distance VA from 0.10 to 2.00, Format: 62 cm x 65 cm	(GL 500013)	Stock code: 52037
ETDRS original series 4 m – SLOAN letters, chart "1" Translucent chart for 4 m distance VA from 0.10 to 2.00, Format: 62 cm x 65 cm	(GL 500014)	Stock code: 52097
ETDRS original series 4 m – SLOAN letters, chart "2" Translucent chart for 4 m distance VA from 0.10 to 2.00, Format: 62 cm x 65 cm	(GL 500037)	Stock code: 52098
ETDRS original series 2 m – SLOAN letters, chart "R" Translucent chart for 2 m distance VA from 0.10 to 2.00, Format: 62 cm x 65 cm	(GL 500038)	Stock code: 52153
ETDRS original series 2 m – SLOAN letters, chart "1" Translucent chart for 2 m distance VA from 0.10 to 2.00, Format: 62 cm x 65 cm	(GL 500039)	Stock code: 52154
ETDRS original series 2 m – SLOAN letters, chart "2" Translucent chart for 2 m distance VA from 0.10 to 2.00, Format: 62 cm x 65 cm	(GL 500040)	Stock code: 52155
ETDRS original series 3 m – SLOAN letters, chart "R" Translucent chart for 3 m distance VA from 0.10 to 2.00, Format: 62 cm x 65 cm	(GL 500046)	Stock code: 52160
ETDRS original series 3 m – SLOAN letters, chart "1" Translucent chart for 3 m distance VA from 0.10 to 2.00 Format: 62 cm x 65 cm	(GL 500047)	Stock code: 52161
ETDRS original series 3 m – SLOAN letters, chart "2" Translucent chart for 3 m distance VA from 0.10 to 2.00, Format: 62 cm x 65 cm	(GL 500048)	Stock code: 52162


The roll-up charts are made of thin styrene plastic material and can be easily rolled up for transport. Each of these charts can be secured with a wall hanger.

ETDRS roll-up chart "R" – original series (letter sequence as for #52160) Translucent chart for 4 m distance, can be rolled up Visus: 0.10 bis 2.50, Format: 62 cm x 65 cm	(GL 511113)	Stock code: 52169
ETDRS roll-up chart "1" – original series Translucent chart for 4 m distance, can be rolled up Visus: 0.10 bis 2.50, Format: 62 cm x 65 cm	(GL 511114)	Stock code: 52170

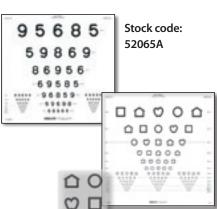








Stock code: 52196



Stock code: 52066



ETDRS charts LEA[™] · LogMAR

ETDRS translucent charts for ETDRS Viewer #52069 and #52104. Please note the various test distances.

ETDRS chart – LEA SYMBOLS® Translucent chart for 4 m distance VA from 0.125 to 2.50		Stock code: 52114
Format: 62 cm x 65 cm	(GL 253333)	
ETDRS chart – LEA NUMBERS® Translucent chart for 4 m distance VA from 0.10 to 2.50		Stock code: 52065
Format: 62 cm x 65 cm	(GL 270200)	
ETDRS chart "A" – LEA NUMBERS® Translucent chart for 4 m distance VA from 0.10 to 2.50		Stock code: 52195
Format: 62 cm x 65 cm	(GL 270200A)	
ETDRS chart "B" – LEA NUMBERS® Translucent chart for 4 m distance VA from 0.10 to 2.50		Stock code: 52196
Format: 62 cm x 65 cm	(GL 270200B)	
ETDRS chart – LEA NUMBERS® Translucent chart for 3 m distance VA from 0.10 to 2.50 Format: 62 cm x 65 cm	(GL 271400)	Stock code: 52065A
	(GE 27 1400)	
ETDRS chart – LEA SYMBOLS [®] Translucent chart for 3 m distance. VA from 0.10 to 2.50 Format: 62 cm x 65 cm		Stock code: 52066
Response plate included	(G-L 250300)	

The roll-up charts are made of thin styrene plastic material and can be easily rolled up for transport. Each of these charts can be secured with a wall hanger.

ETDRS roll-up chart – LEA SYMBOLS® Translucent chart for 3 m distance VA from 0.10 to 2.5		Stock code: 52111
Format: 62 cm x 65 cm		
Response chart included	(GL 250311)	
ETDRS roll-up chart – LEA NUMBERS® Translucent chart for 4 m distance VA from 0.10 to 2.5 Format: 62 cm x 65 cm Response chart included	(GL 270211)	Stock code: 52121

ETDRS charts "2000" · LogMAR

ETDRS translucent charts for ETDRS Viewer #52069 and #52104. Please note the various test distances.

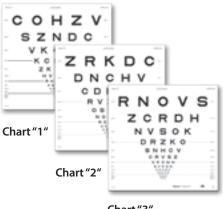


Chart "3"

	ETDRS "2000" – SLOAN letters, chart "1" Chart for 4 m distance VA from 0.10 to 2.00 Format: 62 cm x 65 cm	(GL 500016)	Stock code: 52140
S H H	ETDRS "2000" – SLOAN letters, chart "2" Chart for 4 m distance VA from 0.10 to 2.00 Format: 62 cm x 65 cm	(GL 500017)	Stock code: 52141
	ETDRS "2000" – SLOAN letters, chart "3" Chart for 4 m distance VA from 0.10 to 2.00 Format: 62 cm x 65 cm	(GL 500018)	Stock code: 52142
	ETDRS "2000" – SLOAN letters, chart "1" Chart for 2 m distance VA from 0.10 to 2.00 Format: 62 cm x 65 cm	(GL 500041)	Stock code: 52156
-	ETDRS "2000" – SLOAN letters, chart "2" Chart for 2 m distance VA from 0.10 to 2.00 Format: 62 cm x 65 cm	(GL 500042)	Stock code: 52157

Chart "3"

KDO

ETDRS "2000" – SLOAN letters, chart "3" Chart for 2 m distance VA from 0.10 to 2.00 Format: 62 cm x 65 cm

ETDRS "2000" - SLOAN letters, chart "1"

Chart for 3 m distance VA from 0.10 to 2.00 Format: 62 cm x 65 cm (GL 500043)



Online-shop: www.eyesfirst.eu

Chart "1"

Chart "2"

ö HZV

Chart "1"

Stock code: 52231

Stock code: 52158

(GL 500010)







Stock code: 52071



Stock code: 52072



Stock code: 52073



Stock code: 52074

ETDRS Low Contrast charts LogMAR

ETDRS charts for ETDRS Viewer #52069 and #52104. Please note the various test distances.

ETDRS Low Contrast chart – SLOAN letters 1.25 % Chart for 4 m distance VA from 0.10 to 2.00, Format: 62 cm x 65 cm	(GL 500022)	Stock code: 52143
ETDRS Low Contrast chart – SLOAN letters 2.5 % Chart for 4 m distance VA from 0.10 to 2.00, Format: 62 cm x 65 cm	(GL 500021)	Stock code: 52071
ETDRS Low Contrast chart – SLOAN letters 5 % Chart for 4 m distance VA from 0.10 to 2.00, Format: 62 cm x 65 cm	(GL 500020)	Stock code: 52072
ETDRS Low Contrast chart – SLOAN letters 10 % Chart for 4 m distance VA from 0.10 to 2.00, Format: 62 cm x 65 cm	(GL 500019)	Stock code: 52073
ETDRS Low Contrast chart – SLOAN letters 25 % Chart for 4 m distance		Stock code: 52074
VA from 0.10 to 2.00, Format: 62 cm x 65 cm	(GL 500023)	

ETDRS Low Contrast chart – SLOAN letters 2.5 % Chart for 3 m distance (without image)		Stock code: 52147
VA from 0.10 to 2.00, Format: 62 cm x 65 cm	(GL 500029)	
ETDRS Low Contrast chart – SLOAN letters 5 % Chart for 3 m distance (without image)		Stock code: 52146
VA from 0.10 to 2.00, Format: 62 cm x 65 cm	(GL 500028)	
ETDRS Low Contrast chart – SLOAN letters 10 % Chart for 3 m distance (without image)		Stock code: 52145
VA from 0.10 to 2.00, Format: 62 cm x 65 cm	(GL 500027)	
ETDRS Low Contrast chart – SLOAN letters 25 % Chart for 3 m distance (without image)		Stock code: 52144
VA from 0.10 to 2.00, Format: 62 cm x 65 cm	(GL 500026)	

86		de: 52128	ETDRS Low Contrast chart – LEA NUMBERS [®] 2.5 % Chart for 4 m distance VA from 0.10 to 2.00, Format: 62 cm x 65 cm	(GL 274200)	Stock code: 52128
95	96895	Stock code: 52129	ETDRS Low Contrast chart – LEA NUMBERS® 10 % Chart for 4 m distance VA from 0.10 to 2.00, Format: 62 cm x 65 cm	(GL 274300)	Stock code: 52129



8 9

Ν	С	ĸ	z	0	R	
z	S	D	κ	۷	0	
V	н	R	С	Ζ	R	
н	S	0	Ν	Н	R	
Z	К	R	D	Ν	С	
R	Н	S	Z,	0	V	



Chart "2"



52130	COHZN SZNDC VKONR KORHN XXOVO
ZRKDC DNCHV CDHNR RVZOS 05042 05042	Stock code: 52
-	Stock code:
	52132
Stock code: 52133	59869 86956 69585 ****
	-

Chart"1"

Evans Low Contrast charts

The Evans contrast charts are suitable for ETDRS viewers #52069 and #52104 (see page 36)

The Evans letter contrast test (ELCT) is a standardised test for testing contrast sensitivity using SLOAN letters. Displayed at a test distance of 1 m, the optotype size corresponds to a visual acuity of 0.031. Each of the 3 consecutive letters has the same contrast value. The contrast increases from a group of three to the next group of three in increments of 0.15 log.

Evans contrast test – ELCT chart "1" 12 contrast levels from standard 100 % contrast to 1.65 lo 2.24% contrast. Studies show that 1.65 log contrast corres contrast sensitivity of the normal elderly population (b Weber contrast)	Stock code: 52151	
Format: 62 cm x 65 cm	(GL 500331)	
Evans contrast test – ELCT chart "2" 4 contrast levels from 1.80 to 2.25 log contrast	(GL 500332)	Stock code: 52152
Evans contrast test – ELCT set	(GL 500330)	Stock code: 52150
ELCT chart "1" and ELCT chart "2" as a set for testing co	ntrast vision	

All Evans contrast charts have a format of 62 cm x 65 cm.

Super Pinhole Macula System

COHZV SZNDC VKONR XKORHN XKORHN	Super Pinhole Macula Cabinet Black housing (26 cm x 24.1 cm), LED illumination, partic assessment of potential visual acuity in combined catarac disease (macular degeneration) cases. Eye chart #52 cable and pinhole occluder are part of light box #5213 Format: 26 cm x 24.1 cm x 5 cm	ct and retinal 131 (letters),	Stock code: 52130
Stock code: 52131	Super Pinhole Macula chart "1" – SLOAN letters High-contrast chart for the Super Pinhole Macula ligh VA from 0.25 to 1.25 (1.5 m)	nt box. (GL 300304)	Stock code: 52131
Stock code: 52132 5 9 8 6 9	Super Pinhole Macula chart "2" – SLOAN letters High-contrast chart for the Super Pinhole Macula ligh VA from 0.25 to 1.25 (1.5 m)	nt box. (GL 300305)	Stock code: 52132
8 6 9 5 6 9 5 8 5 9 5 8 5 9 5 8 5	Super Pinhole Macula chart – LEA NUMBERS® High-contrast chart for the Super Pinhole Macula ligh VA from 0.25 to 1.25 (1.5 m)	nt box. (GL 300306)	Stock code: 52133
	Super Pinhole Macula chart – LEA SYMBOLS® High-contrast chart for the Super Pinhole Macula ligh VA from 0.25 to 1.25 (1.5 m)	(GL 300307)	Stock code: 52134
Stock code: 52134	All Super Pinhole Macula charts have a format of 25	cm x 23 cm.	







Stock code: 52086



Stock code: 52235

> Stock code: 52236





Stock code: 52181

10000

0.0

00

00

Stock code: 52036 Stock code: 52046

00

00

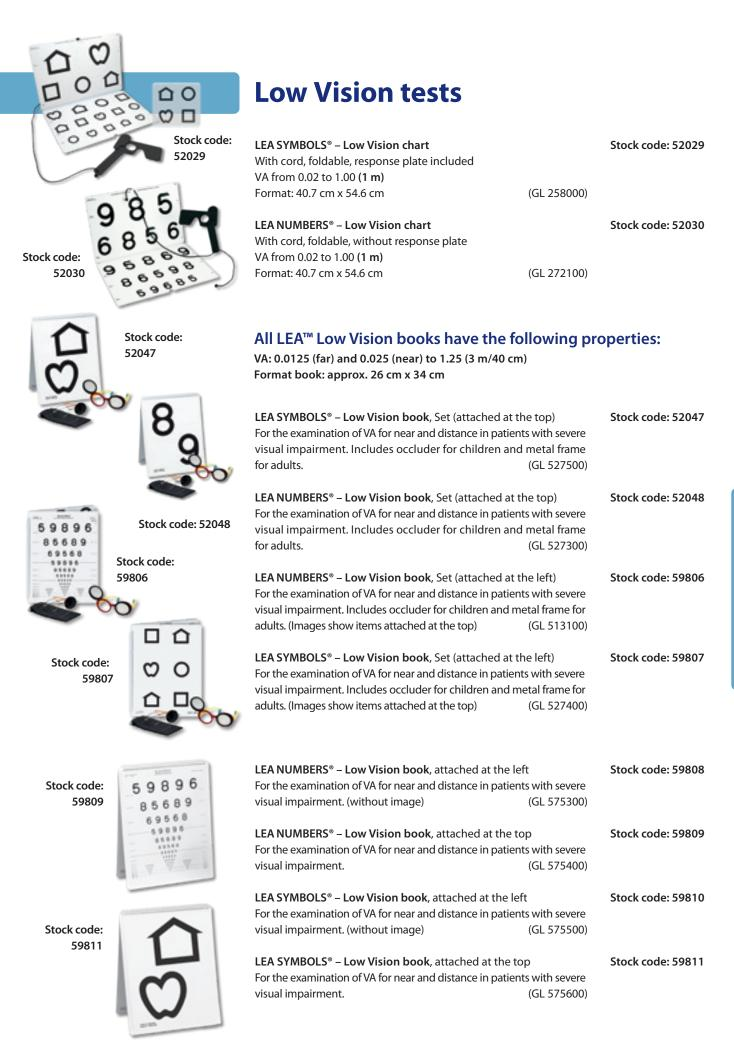
Stock code: 52051

Low Contrast tests charts/ring binders

MARS low contrast tests and low contrast ring binders can be used for low contrast screening. Ideal illumination can be achieved with the new Luvis mini (see page 37).

MARS Low Contrast test – letters MARS Low Contrast test – numbers Three plates with 48 optotypes in 0.04 log steps. Format: 22.8 cm x 35.6 cm		Stock code: 52085 Stock code: 52086
Adult Near Low Contrast Test – ring binder 7 pages with ETDRS Letters and Continuous Text in 100	%, 25%, 10%,	Stock code: 52222
5%, and 2.5% contrast level. VA from 0.20 to 1.00 as reading text, 0.05 to 2.00 as ETDRS	chart (40 cm)	
Format: 15.8 cm x 15.8 cm	(GL 587700)	
Paediatric Near Low Contrast Test – ring binder 7 pages full contrast (100%), 25%, 10%, 5%, 2.5% an LEA SYMBOLS [®] and LEA NUMBERS [®] .	d 1.25% with	Stock code: 52235
VA from 0.05 to 1.25 (40 cm)	(CL (10000)	
Format: 15.8 cm x 15.8 cm	(GL 610800)	
LEA SYMBOLS [®] – ring binder		Stock code: 52236
With response chart and cover plate		Stock couch 52250
Contrast: 2,5 %		
VA from 0.10 to 2.50 (3 m) , Format: 12.7 cm x 12.7 cm	(GL 250625)	
LEA SYMBOLS [®] – ring binder – crowding edging		Stock code: 52239
Contrast: 2,5 %	(CL 250225)	
VA from 0.20 to 1.00, Format: 10.2 cm x 10.2 cm	(GL 259225)	
LEA SYMBOLS [®] – Low Contrast ring binder	(GL 251100)	Stock code: 52028
LEA NUMBERS [®] – Low Contrast ring binder	(GL 270400)	Stock code: 52075
SLOAN Low Contrast ring binder – letters	(GL 736000)	Stock code: 52181
5 pages in 25 %, 10 %, 5 %, 2.5 % and 1.25 % contrast (l m)	
Mixed arrangement (without image), Format: 8.25 cm		
LEA SYMBOLS [®] – Low Contrast ring binder	(GL 251200)	Stock code: 52028A
LEA NUMBERS [®] – Low Contrast ring binder	(GL 270500)	Stock code: 52075A
SLOAN Low Contrast ring binder – letters	(GL 737000)	Stock code: 52182
5 pages in 25 %, 10 %, 5 %, 2.5 % and 1.25 % contrast (Mixed arrangement (without image), Format: 8.25 cm >		
LEA SYMBOLS [®] / E-hooks – Low Contrast wallchart	(GL 254900)	Stock code: 52036 Stock code: 52046
LEA SYMBOLS [®] / Landolt rings – Low Contrast wallchar 15 lines in 2.5 % contrast, reciprocally printed, response VA from 0.1 to 2.50 (3 m), Format: 43 cm x 53.4 cm		Slock code: 52046
LEA GRATINGS [®] Low Contrast test		Stock code: 52051
For testing of contrast sensitivity at different contrast	levels based	
on 4 grades (Contrast 10 %: 0.5 cpcm, 8.0 cpcm; Co	ntrast 2.5 %:	
0.5 cpcm and 4.0 cpcm). The test serves to determine		
at which the patient can identify the direction of the	ines.	
Includes recording forms		
Format: Ø 20.3 cm	(GL 253400)	

50 TRUSETAL VERBANDSTOFFWERK GMBH







Stock code: 52056

Stock code: 59800



Reading plate in German – reciprocally printed (Verdana) Reading plate in English – reciprocally printed (Verdana) Both reading plates come with a distance cord The text in all VA lines has the same features: Continuous text of approx. 17 words, 5 single words, numbers VA from 0.063 to 1.25 (40 cm), Format: 38 cm x 25 cm The images show each front and back of the reading plates.

.



Stock code: 59801

Amsler test forms

(50 page pad)

Amsler test ring binder (Keeler) 7 charts for testing of functional central retinal disorders, particularly for AMD. With analysis pad

Stock code: 59800

Stock code: 52056

Stock code: 52057

Stock code: 59801

Stock code: 59812

Amsler test ring binder (GOOD-LITE®)Stock code: 598127 pages: Standard (Amsler Chart), Central (Scotoma Diagonal), ColorScotoma (Red on Black), No Lines (Dots), Metamorphopsia (ParallelLines on Black), Metamorphopsia Reading card (Added Central Lines),Juxta-central (Standard with small squares).

LEA SYMBOLS® cards (40 M/60 M, reciprocally printed) 5 cards each, can be used as individual symbols or placed in a row Size 60 M Cards: approx. 21.9 cm x 21.9 cm Size 40 M Cards: approx. 15.25 cm x 15.25 cm (GL 256100) Stock code: 52117



96585

Stock code: 52124

LEA NUMBERS® cards (40 M/60 M, reciprocally printed) 5 cards each, can be used as individual symbols or placed in a row Size 60 M Cards: approx. 15.25 cm x 22.9 cm Size 40 M Cards: approx. 10.2 cm x 15.25 cm (GL 272400) Stock code: 52124

The numerator (m) indicates the test distance, the denominator (M) indicates the distance at which the gap of the equivalent Landolt ring subtends 1 minute of arc. Example for Test distance 3 m: 3/40 = 0.075





Bagolini hand-held frame and lenses

Bagolini hand-held frame

Stock code: 53005

Cylinders in 45°/135° for testing of binocular vision under close to natural conditions (OCULUS®).

Stock code: 53019

Bagolini lenses For trial frames (2 pieces), format: 38 mm

Red-green glasses, frames & flippers

Red-green glasses (OCULUS®)		Stock code: 53001
Red-green hand-held frame (OCULUS®)		Stock code: 53002
Red-green flipper (4 lenses)	(GL494300)	Stock code: 53016
Red-green glasses for children with horse design Red-green glasses for children with butterfly design Red-green glasses for children with parrot design Red-green glasses for children with tiger design	(GL 461300) (GL 461200) (GL 461400) (GL 461500)	Stock code: 53007 Stock code: 59538 Stock code: 59539 Stock code: 59540
Red-green glasses (curved, with elastic strap)		Stock code: 53014



Maddox cylinder

Maddox cylinder For use in trial frames, for measuring deviation at fusion break point. Size: Ø 38 mm (OCULUS[®]) Stock code: 53004



Dark-red glasses

Dark-red glass For diplopia-provocation and angle-determination with the Maddox cross. Size: Ø 38 mm (OCULUS[®])

Trapezoid dark-red glass For tangent screen and examinations requiring a large glass diameter. Size: 10 cm x 6 cm

Stock code: 53003

Stock code: 59520

Online-shop: www.eyesfirst.eu

Comment: GL XXXXXX = GOOD-LITE®-Stock code



Diagnostics



AWAYA test

Awaya Aniseikonia test

Near distance aniseikonia test as booklet with direct side-to-side comparison of red/green anaglyphs with size differences of 0 to 24 %, including red/green metal frame. (GL 137800)

Stock code: 53012



Red-green tests

Berens red-green test Simple test to check binocular vision and fusion with three objects (dot/circle, figure, elephant).		Stock code: 53013
	(GL 153090)	
Flashlight LEA SYMBOLS®	(GL 520600)	Stock code: 53017
WORTH 4-Dot Flashlight	(GL 950100)	Stock code: 53018

Customary batteries not included

Accommodometer RAF

Accommodometer German Text RAF accommodometer with continous German text for assessment of accommodation and convergence near point.

Accommodometer English text RAF rule with English text Stock code: 53527

Stock code: 53527-E



indigities 1

10

Stock code: 53525

Stock code: 53503

Classical mirror exophthalmometer for measuring protrusion in bilateral comparison. Scale with mm increments (OCULUS[®]).

Hertel Mirror Exophthalmometer



Luedde Exophthalmometer Exophthalmometer as handy pocket instrument. Useful for quick reading in exophthalmos patients. Format: 8 cm length (GL 781000)

Dual Luedde Exophthalmometer The double exophthalmometer enables a direct comparison of the exophthalmos of the right and left eye. Format: 20.5 cm x 10 cm (GL 161030)

Lewerenz Occluder

Lewerenz Occluder

Maddox cylinder with occluder and scale in cm and diopters for quick assessment of accommodation and convergence near point (GL 121370)

Stock code: 59578



55

Diagnostics



Occluders and Paddles

Classic Cover-Test Paddle (OCULUS®)		Stock code: 59501
Spielmann Occluder, semi-transparent		Stock code: 59517
Semi-transparent Occluder, short handle	(GL 590200)	Stock code: 59590
Pinhole Occluder , small 17 pinholes for trial-frames with Ø 38 mm	(GL 120400)	Stock code: 53507
Pinhole Occluder 49 pinholes	(GL 120300)	Stock code: 59574
Small Pinhole Occluder , white 1 central pinhole (Ø 1,0 mm)	(GL 605800)	Stock code: 59575
Small Pinhole Occluder , white 17 pinholes for trial-frames with Ø 38 mm	(GL 605900)	Stock code: 59576
Pinhole Occluder 1 central pinhole (Ø 1,5 mm)	(GL 479500)	Stock code: 59581
Pinhole Occluder 49 pinholes	(GL 478500)	Stock code: 59582

The images of the following items might differ slightly from the original.

	Occluder red glass		Stock code: 59507
•	Occluder Maddox cylinder	(GL 205001)	Stock code: 59508
	Occluder Maddox cylinder / black	(GL 207000)	Stock code: 59509
	Occluder Maddox cylinder / red	(GL 209000)	Stock code: 59510
	Maddox Cylinder - central Pinhole	(GL 543500)	Stock code: 59584

Occluders and Paddles



LEA [™] Face disposable occluder 50 pcs., can be used to give to the child following a hea or a preventive paediatric check-up	lth screening (GL 253200)	Stock code: 59544
Plastic Occluder, curved (grey) 1 pc. (without image)	(GL 700544)	Stock code: 59547
Plastic Occluder set, curved (grey) 6 pcs.	(GL 750000)	Stock code: 59549
Plastic Occluder, curved (black) 1 pc. (without image)	(GL 700545)	Stock code: 59548
Plastic Occluder set, curved (black) 6 pcs.	(GL 751000)	Stock code: 59550
Multiple Pinhole Spectacle Occluder The holder enables rapid, complete coverage of the ey acuity testing via multiple pinholes	ye and visual (GL 700010)	Stock code: 59545
Spectacle Occluder (without image) The holder enables rapid, complete coverage of the e	eye (GL 700012)	Stock code: 59546
Polarisation/Red-green Flipper (4 lenses)	(GL 488400)	Stock code: 53015
Clip-on Occluder, beige To be mounted on a frame (Set of 6 pcs.)	(GL 481150)	Stock code: 53531
Clip-on Occluder, black To be mounted on a frame (1 pcs.)	(GL 121002)	Stock code: 59567
Visual Field Fatigue Diffuser For testing of VA and to conduct perimetry by fogging lateral eye. Plastic material (3 pieces)	g the contra- (GL166000)	Stock code: 53536







Sets for Visual Testing

Paediatric Visual Acuity Set

LEA SYMBOLS[®] / LEA NUMBERS[®] card #52018, LEA SYMBOLS[®] / Tumbling E wallchart #52035, LANG stereo test I #54000, Matsubara colour plates #56011, Butterfly opaque glass occluder #53009

PROVIKIT VA tests (Provision Project) Contents:

LEA SYMBOLS® card #52016, LEA 3-D PUZZLE® #52022, LEA SYM-BOLS® – Low Contrast ring binder #52028, LEA SYMBOLS® Playing Cards #53504, LEA RECTANGLES GAME® #53505, LEA MAILBOX GAME® #53509, LANG stereo test II #54001

Stock code: 52233

Stock code: 52234





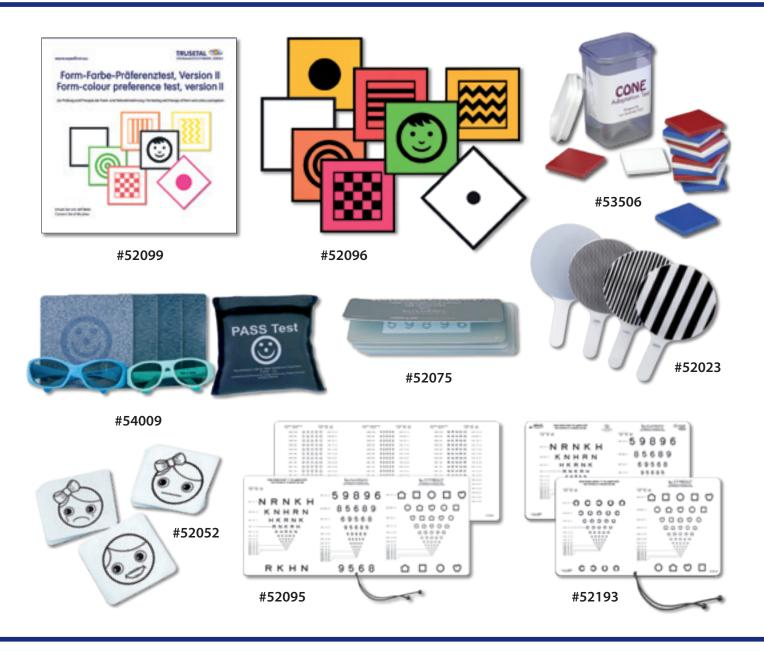
Visual Acuity Tests for dementia patients



innovative

easy and discreet testing

quick evaluation



All items can be ordered by fax, phone or via our online-shop: www.eyesfirst.eu



OKN Instruments

The slow phase of the nystagmus is in the same direction as the movement of the flag or the drum.

OKN flag in red-white for provocation and testing opto-kinetic nystagmus, Size: 9.5 cm x 71 cm	(GL 547400)	Stock code: 53502
OKN flag in black-white, Size: 9.5 cm x 71 cm	(GL 607700)	Stock code: 53541
OKN flag in black-white, Size: 25 cm x 68 cm	(GL 607800)	Stock code: 53519
OKN drum for provocation and testing opto-kinetic Height of drum: 26 cm, Overall height: 44 cm, $\emptyset = 18$		Stock code: 53510
Replacement handle for OKN drum		Stock code: 53518



Nystagmus glasses Frenzel

Nystagmus glasses (Frenzel)

High plus lenses disable fixation and therefore allow to test for spontaneous nystagmus. The +15 D glasses provide magnification for easy assessment of eye movements. Battery version with illumination (OCULUS®)

Customary batteries not included

Stock code: 53516





Kestenbaum glasses

Kestenbaum glasses 59529

The Kestenbaum glasses are suitable for simple measurement of horizontal and vertical eye movements and motility using the Kestenbaum limbus test. Precise alignment of the glasses through an integrated level.

The following excursions (in millimetres) are considered normal: Adduction and abduction: 9 to 10 mm, upwards gaze: 5 to 7 mm, downwards gaze: 9 to 10 mm Each lateral difference of more than 1 mm between the two eyes is considered to be pathological.

Available with red grid only.

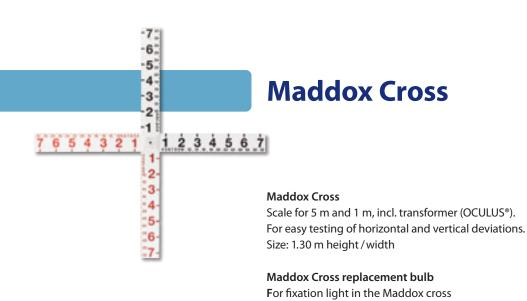


Maddox-Wing test

Maddox-Wing test

Quick and efficient near test for horizontal, vertical and cyclodeviations. Differentiation between phoria and tropia must be carried out separately. Stock code:

Stock code: 59521



Stock code: 59519

Stock code: 59524





	Trial Frames adults and children	
Stock code: 57019	Universal Trial frame – our "special brand" Priceworthy classic standard trial frame for a maximum of 5 lenses in either aperture. Ø 38 mm, PD 50 mm to 80 mm. (GL 455500)	Stock code: 57019
Stock code: 57001	Trial frame UB 3+ (OCULUS®) Trial frame for clinics and medical practices, can hold a maximum of 5 lenses (Ø 38 mm) in either aperture (PD 48 mm to 80 mm).	Stock code: 57001
Stock code: 57005	Trial frame UB4 (OCULUS®) Modern trial frame in appealing design. R/L adjustable PD (48 to 80 mm). For up to 5 lenses (Ø 38 mm) in either aperture.	Stock code: 57005
Stock code: NEW! 57005-A	Height adjustable trial frame UB4 (OCULUS®) (without image)	Stock code: 57005-A
Stock code: 57042	Polarisation filter for UB 4 (OCULUS®) As an accessory to attach on the UB 4 measurement glasses, with height adjustment for distance- and near-vision testing; can be pivoted and rotated. The picture shows UB4 with polarisation filters already mounted.	Stock code: 57042
Stock code: 57006	Trial frame UB5 (OCULUS®) Light-weight trial frame in attractive design. With removable coloured knobs and adjustable PD (40 to 72 mm). For up to 5 small lenses (Ø 28 mm) in either aperture.	Stock code: 57006
Stock code: 57049	Trial frame UB6 (OCULUS®) The new development focused on ergonomics, simple handling and optimal wear comfort. Can be fitted with 6 trial lenses (Ø 38 mm) in either aperture (PD 46 mm to 80 mm).	Stock code: 57049
Stock code: 57046	Trial frame, robust Trial frame in robust quality with adjustable PD (54 mm to 70 mm). (GL 469900)	Stock code: 57046
NEW! Stock code: 57053	Adult trial frame (OCULUS®) Light weight trial frame for up to 3 lenses (Ø 38 mm) in either aperture. For refraction with adjustable PD (59 mm to 67 mm) and nose-pad.	Stock code: 57053
AN T	Children trial frame (OCULUS®) For up to 3 lenses (Ø 38 mm) in either aperture. For refraction with adjustable PD 54 mm to 58 mm and nose-pad.	Stock code: 57004
Stock code: 57004	Children trial frame – simple version (OCULUS®) Without adjustable nose-pad (without image).	Stock code: 57007





Trial Frames children

	Baby trial frame COMO (PD 50 mm) For up to 2 lenses (Ø 38 mm) in either aperture.	(GL 472300)	Stock code: 57050
2	Toddler trial frame COMO (PD 57 mm) For up to 2 lenses (Ø 38 mm) in either aperture. (without image)	(GL 472400)	Stock code: 57052
	Children trial frame, robust (image similar) Trial frame for children in robust quality (Ø 38 mm) v	vith adjustable	Stock code: 57046-A

Refraction Trial Frame sets

Refraction set for children 4 trial frames (Ø 38 mm) **with fixed PD** in the following sizes: PD 50, 52, 54, 56 mm

Refraction set for adolescents and adults 6 trial frames (Ø 38 mm) **with fixed PD** in the following sizes: PD 58, 60, 62, 64, 66, 68 mm Stock code: 57015A

Stock code: 57015B









Refraction Glasses children

Usefull for retinoscopy, testing of convergence excess and AC:A ratio.

Tiger refraction glasses	+1.5 D	(GL 528900)	Stock code: 57010
Butterfly refraction glasses	+1.5 D	(GL 516000)	Stock code: 57039
Horse refraction glasses	+1.5 D	(GL 525900)	Stock code: 57041
Parrot refraction glasses	+1.5 D	(GL 525700)	Stock code: 57040
Tiger refraction glasses	+2.0 D	(GL 491300)	Stock code: 57011
Butterfly refraction glasses	+2.0 D	(GL 491000)	Stock code: 57029
Horse refraction glasses	+2.0 D	(GL 491100)	Stock code: 57030
Parrot refraction glasses	+2.0 D	(GL 491200)	Stock code: 57031
Tiger refraction glasses	+2.5 D	(GL 500611)	Stock code: 57035
Tiger refraction glasses Butterfly refraction glasses	+2.5 D +2.5 D	(GL 500611) (GL 500300)	Stock code: 57035 Stock code: 57032
5		,	
Butterfly refraction glasses	+2.5 D	(GL 500300)	Stock code: 57032
Butterfly refraction glasses Horse refraction glasses	+2.5 D +2.5 D	(GL 500300) (GL 500400)	Stock code: 57032 Stock code: 57033
Butterfly refraction glasses Horse refraction glasses	+2.5 D +2.5 D	(GL 500300) (GL 500400)	Stock code: 57032 Stock code: 57033
Butterfly refraction glasses Horse refraction glasses Parrot refraction glasses	+2.5 D +2.5 D +2.5 D	(GL 500300) (GL 500400) (GL 500500)	Stock code: 57032 Stock code: 57033 Stock code: 57034
Butterfly refraction glasses Horse refraction glasses Parrot refraction glasses Tiger refraction glasses	+2.5 D +2.5 D +2.5 D +3.0 D	(GL 500300) (GL 500400) (GL 500500)	Stock code: 57032 Stock code: 57033 Stock code: 57034 Stock code: 57012







Trial Lenses set

Trial Lenses set – 90 big aperture lenses

90 lenses (Ø 38 mm) with metal rim, spherical ± 0.25 D to ± 10.00 D, minus cylinders 0.25 D to 3.00 D, 6 additional lenses (Occluder, Pinhole, Slit, Red Filter, Maddox Red Filter, Green Filter) plus Jackson cross cylinder ± 0.25 D with handle (all lenses without anti reflective coating).

For a selection of single lenses and additional lenses see page 66

Jackson Cross cylinders

For subjective refraction Jackson cross cylinder ±0.25 D Jackson cross cylinder ±0.50 D Jackson cross cylinder ±0.75 D Jackson cross cylinder ±1.00 D

Confirmation bar

Confirmation bar (OCULUS®) For spherical fine adjustment in subjective refraction. ±0.25 D and ±0.50 D Stock code: 57008

Stock code: 57002

Stock code: 57003

Stock code: 57043

Stock code: 57044

Retinoscopy Bar sets

Retinoscopy bar set (Glass diameter approx. 15 mm)		Stock code: 57000
Retinoscopy bars in parallel arrangement, one plus and	minus bar	
each from 0.5 D to 15.0 D. Incl. case (Luneau), Powers pe	er bar: 0.5; 1.0;	
1.5; 2.0; 2.5; 3.0; 3.5; 4.0; 5.0; 6.0; 7.0; 8.0; 9.0; 10.0; 12.0;	15.0 D	
Retinoscopy bar set with axis specification (Glass diameter a	approx. 16 mm)	Stock code: 57020
Powers per bar: 0.5; 1.0; 1.5; 2.0; 2.5; 3.0; 3.5; 4.0; 4.5; 5.0); 5.5; 6.0; 6.5;	
7.0; 8.0 and 12 D.		
One plus and minus bar of 0.5 D to 12.0 D in case.		
The 180° Tabo scheme above the lenses facilitates dete	ermination of	
the cylinder axis position.	(GL 506600)	

Diagnostics



Stock code: 57045



TRUSETAL 🤜

WERK GMBH



Confirmation Flippers spherical

Binocular confirmation flippers of various power, each with 2 parallel plus and minus lenses

Confirmation flipper ± 0.25 D	(GL 127025)	Stock code: 57021
Confirmation flipper ± 0.50 D	(GL 127050)	Stock code: 57022
Confirmation flipper ± 0.75 D	(GL 127075)	Stock code: 57023
Confirmation flipper ± 1.00 D	(GL 127100)	Stock code: 57024
Confirmation flipper ± 1.25 D	(GL 127125)	Stock code: 57025
Confirmation flipper ± 1.50 D	(GL 127150)	Stock code: 57026
Confirmation flipper ± 1.75 D	(GL 127175)	Stock code: 57027
Confirmation flipper ± 2.00 D	(GL 127200)	Stock code: 57028
Confirmation flipper ± 2.50 D	(GL 127250)	Stock code: 57047
Confirmation flipper ± 3.00 D	(GL 127300)	Stock code: 57048

 Confirmation flipper set (6 pieces)
 (GL 499700)
 Stock code: 57051

 Powers: ± 0.25 D; ± 0.50 D; ± 0.75 D; ± 1.00 D; ± 1.50 D; ± 2.00 D

Prism Flippers

Prism flipper 1 pdpt.	(GL 137001)	Stock code: 55435
Prism flipper 2 pdpt.	(GL 137002)	Stock code: 55429
Prism flipper 3 pdpt.	(GL 137003)	Stock code: 55430
Prism flipper 4 pdpt.	(GL 137004)	Stock code: 55431
Prism flipper 6 pdpt.	(GL 137006)	Stock code: 55432
Prism flipper 8 pdpt.	(GL 137008)	Stock code: 55433



Prism flipper set Set with 6 prism powers: $1\triangle$, $2\triangle$, $3\triangle$, $4\triangle$, $6\triangle$, $8\triangle$ (image similar)	(GL 624500)	Stock code: 55434
Stand for 6 Confirmation/Prism Flippers (without image)	(GL 501600)	Stock code: 59964







Metal Rim lenses

Suitable for perimetry and any examinations where a large visual field is required.

Stock code:

NEW!	Ste	ock code:
Metal Rim lens	+0.25 D	57200
Metal Rim lens	–0.25 D	57201
Metal Rim lens, cylinder	–0.25 D	57202
Metal Rim lens	+0.50 D	57203
Metal Rim lens	–0.50 D	57204
Metal Rim lens, cylinder	–0.50 D	57205
Metal Rim lens	+0.75 D	57206
Metal Rim lens	–0.75 D	57207
Metal Rim lens, cylinder	–0.75 D	57208
Metal Rim lens	+1.00 D	57209
Metal Rim lens	–1.00 D	57210
Metal Rim lens, cylinder	–1.00 D	57211
Metal Rim lens	+1.25 D	57212
Metal Rim lens	–1.25 D	57213
Metal Rim lens, cylinder	–1.25 D	57214
Metal Rim lens	+1.50 D	57215
Metal Rim lens	–1.50 D	57216
Metal Rim lens, cylinder	–1.50 D	57217
Metal Rim lens	+1.75 D	57218
Metal Rim lens	–1.75 D	57219
Metal Rim lens, cylinder	–1.75 D	57220
Metal Rim lens	+2.00 D	57221
Metal Rim lens	–2.00 D	57222
Metal Rim lens, cylinder	–2.00 D	57223
Metal Rim lens	+2.25 D	57224
Metal Rim lens	–2.25 D	57225
Metal Rim lens, cylinder	–2.25 D	57226
Metal Rim lens	+2.50 D	57227
Metal Rim lens	–2.50 D	57228
Metal Rim lens, cylinder	–2.50 D	57229
Metal Rim lens	+2.75 D	57230
Metal Rim lens	–2.75 D	57231
Metal Rim lens, cylinder	–2.75 D	57232
Metal Rim lens	+3.00 D	57233
Metal Rim lens	-3.00 D	57234
Metal Rim lens, cylinder	-3.00 D	57235
Metal Rim lens	+3.25 D	57236
Metal Rim lens	–3.25 D	57237
Metal Rim lens, cylinder	–3.25 D	57238
Metal Rim lens	+3.50 D	57239
Metal Rim lens	–3.50 D	57240
Metal Rim lens, cylinder	–3.50 D	57241
Metal Rim lens	+3.75 D	57242
Metal Rim lens	–3.75 D	57243
Metal Rim lens, cylinder	–3.75 D	57244
Metal Rim lens	+4.00 D	57245
Metal Rim lens	-4.00 D	57246

Metal Rim lens, cylinder	-4.00 D	57247
Metal Rim lens	+4.25 D	57248
Metal Rim lens	–4.25 D	57249
Metal Rim lens	+4.50 D	57250
Metal Rim lens	–4.50 D	57251
Metal Rim lens, cylinder	–4.50 D	57252
Metal Rim lens	+4.75 D	57253
Metal Rim lens	–4.75 D	57254
Metal Rim lens	+5.00 D	57255
Metal Rim lens	–5.00 D	57256
Metal Rim lens, cylinder	–5.00 D	57257
Metal Rim lens	+5.25 D	57258
Metal Rim lens	–5.25 D	57259
Metal Rim lens	+5.50 D	57260
Metal Rim lens	–5.50 D	57261
Metal Rim lens, cylinder	–5.50 D	57262
Metal Rim lens	+5.75 D	57263
Metal Rim lens	–5.75 D	57264
Metal Rim lens	+6.00 D	57265
Metal Rim lens	–6.00 D	57266
Metal Rim lens, cylinder	–6.00 D	57267
Metal Rim lens	+6.50 D	57268
Metal Rim lens	–6.50 D	57269
Metal Rim lens	+7.00 D	57270
Metal Rim lens	–7.00 D	57271
Metal Rim lens	+7.50 D	57272
Metal Rim lens	–7.50 D	57273
Metal Rim lens	+8.00 D	57274
Metal Rim lens	-8.00 D	57275
Metal Rim lens	+8.50 D	57276
Metal Rim lens	-8.50 D	57277
Metal Rim lens	+9.00 D	57278
Metal Rim lens	-9.00 D	57279
Metal Rim lens	+9.50 D	57280
Metal Rim lens	-9.50 D	57281
	+10.00 D	57282
	-10.00 D	57283
	+11.00 D	57284
	-11.00 D	57285
	+12.00 D	57286
	-12.00 D	57287
	+13.00 D	57288
	-13.00 D	57289
	+14.00 D	57290
	-14.00 D	57291
	+15.00 D -15.00 D	57292
wetar kim iens	-15.00 D	57293

	St	ock code
Metal Rim lens	+16.00 D	57294
Metal Rim lens	-16.00 D	57295
Metal Rim lens	+18.00 D	57296
Metal Rim lens	–18.00 D	57297
Metal Rim lens	+20.00 D	57298
Metal Rim lens	-20.00 D	57299
Plano lens		57300
Frosted lens		57301
Occluder, black		57302
Red filter		57303
Green filter		57304
Pinhole	1.5 mm	57305
Pinhole	1.0 mm	57306
Slit	1.5 mm	57307
Slit	1 0 mm	57308
Marking cross		57310
Prism lens	0.50 cm/m	57311
Prism lens	1.00 cm/m	57312
Prism lens	2.00 cm/m	57313
Prism lens	3.00 cm/m	57314
Prism lens	4.00 cm/m	57315
Prism lens	5.00 cm/m	57316
Prism lens	6.00 cm/m	57317
Prism lens	8.00 cm/m	57318
Prism lens	10.00 cm/m	57319
Maddox Cylinder	white	57309
	(GL473200)	
Maddox Cylinder	red (GL473000))	57320

All lenses have a diameter of 38 mm.





Loupe easyloupe® 2.5 x Titanium

Loupe easyloupe[®] 2.5 x – Titanium (OCULUS[®])

Modern loupe in attractive design, 2.5 x magnification. Adjustable pupillary distance (50-75mm), fixed convergence-angles, high depth perception with excellent bright image. Working distance of 400 mm (16"), working field of 80 mm (3.2"), comes with a solid case Weight: 50 g

Indicators for testing VA

Indicator – E-hook

Stock code: 53500

Stock code: 53800

Stock code: 53501

Indicator – Landolt ring

Optoquick self-adhesive rings

Optoquick are particularly useful for subjective refraction, near-distance addition and prism-trial with patient's frames.

Double-sided self-adhesive rings,	Qty: 100	Stock code: 59502
for fixing on worn lenses, Ø 40 mm,	Qty: 200	Stock code: 59503
for glass diameters of 38 mm.	Qty: 500	Stock code: 59504
	Qty: 1000	Stock code: 59505

Retina Lenses MediWorks

Retina lens 20 DStock code: 57700High degree of light transmission, double aspherical precision design,
large observation field (material: glass).High degree of light transmission, double aspherical precision design,
large observation field (material: glass).Magnification: 3.13 x, Lens diameter: 48 mm, Visual field: 46°;
Working distance: 50 mmHigh degree of light transmission, double aspherical precision design,
large observation field (material: glass).

Retina lens 78 D High degree of light transmission, double aspherical precision design, large observation field (material: glass). Magnification: 0.93 x, Lens diameter: 26 mm, Visual field: 81,4° Working distance: 8 mm

Retina lens 90 D

High degree of light transmission, double aspherical precision design, large observation field (material: glass). Magnification: 0.76 x, Lens diameter: 21 mm, Visual field: 74,2° Working distance: 7 mm Stock code: 57701

Stock code: 57702




Online-shop: www.eyesfirst.eu

MediWorks 200 CE











LANG Stereo tests

k code:)1	LANG test I 3 objects, suitable for use with stereopsis screening as of approx. 12 months old.	Stock code: 54000
NEW!	LANG test II 4 objects, with a control that is also recognisable monocularly. Suitable for use with stereopsis screening as of approx. 12 months old.	Stock code: 54001
	LANG-STEREOPAD [®] 6 magnetic test cards from 1.000" to 50", which can be arranged indivi- dually or in groups. Suitable for stereo screening from 12 months of age on a preferential looking basis.	Stock code: 54021
L	Monopod - support for LANG-STEREOPAD®	Stock code: 54021-S
	No glasses are needed to perform the LANG stereo tests.	

Stereo tests diverse

	TNO test With red-green glasses, different tests for binocularity a in a ring binder. Contains 6 plates Please note: the TNO glasses have the red filter on th		Stock code: 54002
¢	TNO test (without red-green glasses)		Stock code: 54002-A
	TNO red-green glasses (red = left)		Stock code: 54002-B
	Titmus stereo test fly (Stereo Optical) Fly, rings, animals, from 3552" to 40" Polarisation glasses included		Stock code: 54003
	Titmus stereo test butterfly (Stereo Optical) Butterfly, rings, animals from 2000" to 40" Polarisation glasses included		Stock code: 54005
	Randot stereo test (Stereo Optical) Symbols, rings, animals, from 500" to 20" Polarisation glasses included		Stock code: 54004
NEW!	Dinosaur stereo test (Bernell) New, glass free stereo test with lenticular technology either appear in front or in the back of the surface. Stereopsis from 400" to 40"	v. Images can (GL 370129)	Stock code: 54020

Stock code: 54003

Stock code: 54005

Stock code: 54004

68 TRUSETAL VERBANDSTOFFWERK GMBH



NEW!

NEW!

Stock code: 54006-A

Stock code: 54007-A

Stereo tests diverse

Stoc	k code: 54006	Stereopsis Fly with LEA SYMBOLS® (Stereo Optical) Random dot Stereo test with fly, rings and LEA SYMBO	DLS®,	Stock code: 54006
		from 4800" to 20" With legend on the back and		
		2 polarisation glasses	(GL 100050)	
0		Stereo test "Fly" - standard test (VAC)		Stock code: 54006-A
		Stereo test with fly, rings and geometric figures, from	4800" to 20"	
			(GL 100055)	
Red)	000		(,	
		Stereopsis Butterfly with LEA SYMBOLS® (Stereo Opti	cal)	Stock code: 54007
)6-A		Random dot Stereo test with butterfly, rings and LEA SY		
-	C	from 2500" to 20"With legend on the back and	,	
-	Stock code: 54007	2 polarisation glasses	(GL 101050)	
2			(02:0:000)	
÷		Stereo test "Butterfly" - standard test (VAC)		Stock code: 54007-A
		Stereo test with butterfly, rings and geometric figures, from	n 2500" to 20"	
	NEW.	, , , , , , , , , , , , , , , , , , ,	(GL 101055)	
, D			(
07-A	A PERSONAL PROPERTY.			
		Distance Stereo test (VAC)		Artikel-Nr.: 54022
	0000	Random dot test for 3 m		
		Includes 4 test cards (400", 200", 100", 63"), demo card,	blank card	
	Stock code:	and 2 Polarisation glasses	(GL 106500)	
	54022		(02:00000)	
1000	Stock code			





Stock code: 54009



Stock code: 54010

Stock code: 54014



Stereo tests with elimination of form recognition based on preferential looking:

Random DOT test "E" Simple stereo screening test using "E". The letter can only in the correct letter alignment when standing in front.	be identified	Stock code: 54018
With test and blank card and 2 polarisation glasses	(GL 101550)	
PASS Test 2		Stock code: 54009
Depth perception test for preschool assessment of stereop babies and non-readers. The smiley test figure makes sur ference with form detection may occur.	-	
Includes 4 cards (480", 240", demo, blank)		
2 Polarisation glasses included	(GL 101200)	
PASS Test 3		Stock code: 54010
Depth perception test for quantitative assessment of ste dren, babies and non-readers. The smiley test figure make interference with form detection may occur.		
Includes 6 cards (480", 240", 120", 60", demo, blank)		
2 Polarisation glasses included	(GL 101300)	
Frisby Stereo test – standard		Stock code: 54014
Standard version with 3 plates. Objects can be presented both hori- zontally and vertically. The examination is based on preferential looking. No polarisation or dissociative glasses required. The stereoskopic effect depends on the distance.		

Online-shop: www.eyesfirst.eu Comm





Diagnostics



Recording forms for HRR Colour test 2 pads of 50 sheets each (without image) (GL 45

(GL 459400)

Stock code: 56028



Stock code: 53538







WERK GMBH



Consumables

Single-use Tonometer Prisms L900 (Luneau)

For all types of Goldmann applanation tonometers. The individually sterile-packaged tonometer heads are particularly useful in infectious diseases and after surgeries. Excellent image quality, simple handling. 100 pieces/box

Please ask for a special discount when ordering big quantities.







Chin rest paper

250 sheets

Schirmer test white, sterile

Qty: 100 pieces

single wrapped

Stock code: 53523

Stock code: 53700

Fitting Haag-Streit, Zeiss, Nikon slitlamps. Hole distance: approx. 91 mm Format: 130 mm x 30 mmm

Stock code: 59913



Visual Field Fatigue Diffuser

Stock code: 53536 For testing of VA and to conduct perimetry by fogging the contra-lateral eye. Plastic material (3 pieces) (GL166000)



MASK-it™

MASK-it[™] are singly applicable eye patches to perform perimetry or for briefly covering an eye. They can be adapted individually, are hygienic and economical. Box of 500 self-adhesive, opaque eye patches

Stock code: 59592

Pro-ophta® Ocular sticks 500 pieces (64 mm x 5 mm), non-sterile Stock code: 58008





Miscellaneous diagnostic eye products

Aesthesiometer Cochet-Bonnet (Luneau) Classic Aesthesiometer to measure cornea sensitivity with nylon thread 12/100 mm.

Helps in reading with Low Vision and multiple handicapped patients.

With small indentation to make keeping to the lines easier.

Stock code: 53540

Stock code: 53513





Brock string with 5 be
Dackage of 12 strings

Reading Aid

Format: 4 cm x 20 cm

eads Package of 12 strings, length 3 m.

Stock code: 59959 (GL 593800)



Marsden Fixation Ball		Stock code: 59596
3" hollow ball made of durable vinyl with applied bla	ck letters and	
numbers on a 10 foot cord.		
For testing and training of eye movements.	(GL 108150)	

Portabook

Bookholder, clipboard and stylish college-map in one. The inner compartment can store A4 formats and up to 5 pencils. For mobile use in Low Vision and for ergonomic work with laptop. Format: 37 cm x 28 cm x 3 cm (H/W/D)

Stock code: 59803

Stock code: 59586



Visual Edge Slant Board

This board is lightweight, durable, transportable and multifunctional. 22-degree angle, as determined by research to enhance reading and writing for optimal learning. Dry Erase board surface for accomplishing direct "on board" tasks. Format: 30.5 cm x 46 cm Weight: 700 g











Miscellaneous diagnostic eye products

LEA[™] book "What and How Does This Child See? (2nd edition) Stock code: 53515 NEW! The book covers different aspects of visual function and maturation (in English). (GL 791000) LEA[™] USB stick "What and How Does This Child See? Stock code: 53542 **NEW!** USB version of the book (in English) (GL 792000)



DVD "Leo Learns By Doing"

The DVD tells the story of a visually impaired child named Leo. Step by step, the therapist explains techniques that parents can use to develop and support Leo's existing abilities. Soundtrack in English, Finnish, Swedish, Russian, Chinese and Spanish. (GL 790000) Stock code: 53517

LEA[™] Symbols response plate (4 objects/plate) (GL 251701) Stock code: 52031 Stock code: 52032 LEA[™] Symbols response cards (4 single cards) (GL 251800) NEW! LEA[™] Symbols response plate – crowding edging Stock code: 52242 (4 objects/plate) (GL 255303) LEA[™] Numbers response plate (4 Numbers/plate) (GL 270030) Stock code: 52241 **HOTV** response cards (4 single cards) Stock code: 52033 (GL 700515) **HOTV** response plate (4 objects/plate) (GL 700523) Stock code: 52034 NEW! HOTV response plate – crowding edging (4 objects/plate) (GL 700530) Stock code: 52245

Reversible Occluding Glasses

Occluding glasses for rapid reversible occlusion in vision tests and monocular exercises.

Stock code: 57013

(GL 452300)

Stock code: 53522

Goniometer Scale with small increments to measure different head postures; modern implementation of the famous German "Strabofix" goniometer Side length: 18 cm

Pupillometer (Bernell) Stock code: 53521 The front shows different pupil diameters, the back lists expected pupil size in different lighting. Set of 5 pieces Format: Ø approx. 83 mm (GL 566500)

Toucan Fixation PD Rule

(GL 497000) Stock code: 53532





Miscellaneous diagnostic eye products

Vectographs

Vectograph VAC 1055 Vectograph VAC 1060 Vectograph VAC 1060PL Vectograph VAC Bear Stock code: 54011 Stock code: 54012 Stock code: 54013 Stock code: 54019



Flashing Fixation StarStoSet of 3 for Welch Alynn® and Keeler Ophthalmoscops and Retinos-
copes. Comes with double-sided tape for mounting. (GL 489000)

Stock code: 53535



HEINE[®] Fixation Cards with holder for the dynamic retinoscopy to be fixed on the BETA[®] 200 retinoscope. (Heine C-000.15.360)

Stock code: 57532



Diagnostic Torch Penlight Handy diagnostic torch with replaceable batteries

Distance cords

Stock code: 59588



For LEA [™] eye test charts and	other eye tests		
Distance cord	6 m	(GL 710006)	Stock code: 59551
Distance cord	4 m	(GL 710004)	Stock code: 59552
Distance cord	3 m	(GL 710003)	Stock code: 59553
Distance cord	1 m	(GL 710001)	Stock code: 59554
Distance cord	40 cm	(GL 710040)	Stock code: 59555
Distance cord	80 cm	(GL 710080)	Stock code: 59556
Distance cord	66 cm	(GL 710066)	Stock code: 59557
Distance cord	60 cm	(GL 710060)	Stock code: 59558

: 59556 : 59557 : 59558

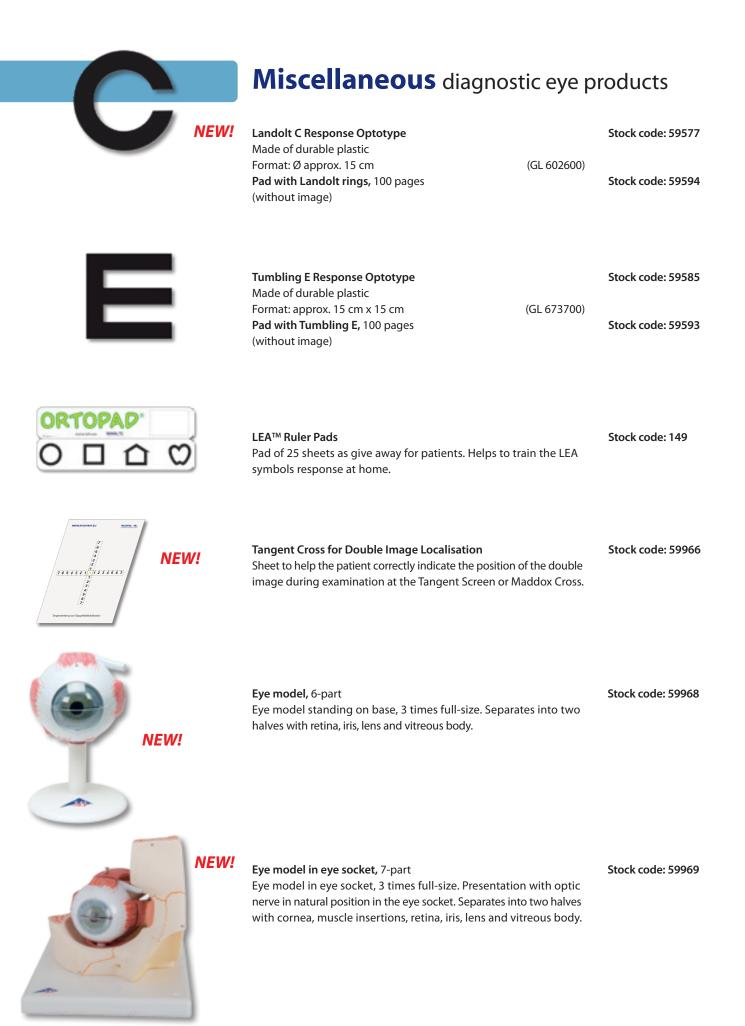


Optoquick self-adhesive rings (please refer to page 65)

Optoquick are particularly useful for subjective refraction, near-distance addition and prism-trial with patient's frames.

Double-sided self-adhesive rings,	Qty: 100	Stock code: 59502
for fixing on worn lenses, Ø 40 mm,	Qty: 200	Stock code: 59503
for glass diameters of 38 mm.	Qty: 500	Stock code: 59504
	Qty: 1000	Stock code: 59505







Online-shop: www.eyesfirst.eu





Ophthalmoscopes

	HEINE BETA® 200S Ophthalmoscope HEINE BETA® 200S LED Ophthalmoscope 74 different diopter-steps, aspherical optics fixation-star with polar coordinate, 3.5 V. LED continuous brightness control between 100 v	Ophthalmoscope with	Stock code: 57500 Stock code: 57500-L
	HEINE BETA® 200 Ophthalmoscope HEINE BETA® 200 LED Ophthalmoscope 28 different diopter-steps, aspherical optics, fixation star with polar coordinate, 3.5 V. LED continuous brightness control between 100	Ophthalmoscope with	Stock code: 57501 Stock code: 57501-L
000	HEINE BETA® 200 Ophthalmoscope M2 filte (without image)	rs (Heine C-002.30.102)	Stock code: 57501A
	HEINE K 180° Ophthalmoscope 28 different diopter-steps, spherical optics, as cope. 5 different filter, incl. fixation star with p		Stock code: 57502
	HEINE mini 3000 [®] LED Ophthalmoscope Handy ophthalmoscope with LED lighting a by standard batteries (size AA). Maintenance replacement is necessary.		Stock code: 57556
	HEINE Mini 3000 [®] LED Ophthalmoscope hea Fits the mini 3000 [®] battery handle	ad (Heine D-008.71.105)	Stock code: 57557
	HEINE [®] Indirect Ophthalmoscope, handheld Monocular ophthalmoscope in pocket form and when out and about. One-handed oper interference red-free filter and + 3 D loupe a binocular attachment available. Fitting 3.5 V incl. Lens attachment.	at for the ward round ration with integrated ttachment. Additional	Stock code: 57541
matching handles	HEINE [®] Binocular Attachment for Indirect C PD selection from 54 to 74 mm. Symmetrical f distance. Multi-coated precision optics with out	ine-tuning of pupillary	Stock code: 57542

For the matching handles please refer to page 83

NEW!



Digital Ophthalmoscope

The new HEINE iC2 funduscope is the next generation of direct, digital ophthalmoscopy. Allows simple, mobile fundus photography with LED illumination. Suitable for Apple iPhone 5s/SE, 6/6s, 7 and 8. Available as a set with funduscope, matching Smartphone dock adapter, USB cable, plug-in power supply unit and case.

The Apple iPhone is not included in the scope of delivery.

Funduscope Set HEINE iC2 for iPhone 7/8(Heine C-152.40.211)Funduscope Set HEINE iC2 for iPhone 6/6s(Heine C-151.40.211)Funduscope Set HEINE iC2 for iPhone 5s/SE(Heine C-150.40.211)

 (Heine C-152.40.211)
 Stock code: 57577

 (Heine C-151.40.211)
 Stock code: 57578

 (Heine C-150.40.211)
 Stock code: 57579

(Heine C-000.33.106)

80 TRUSETAL VERBANDSTOFFWERK GMBH

Online-shop: www.eyesfirst.eu



Ophthalmology Sets

Diagnostic Set HEINE BETA® 200 LED

BETA® 200 Ophthalmoscope with LED, Retinoscope (XHL), BETA 4 USB rechargeable handle and USB cord with plug-in power supply. Including hard box (Heine C-145.28.388)

Ophthalmoscope with battery handle, 2.5 V (Heine C-182.10.118)

Stock code: 57570

Stock code: 57567

Retinoscopes

HEINE K 180[®] Ophthalmology set

HEINE BETA 200° Retinoscope(Heine C-002.15.353)Stock code: 57503Streak-retinoscope with para-stop® for precise adjustment of a parallel
beam course, with integrated polarisation filter. By simply replacing
the lamp, change from streak to spot retinoscopy is possible, 3.5 V.
Detachable orange filter for reflex reduction is separately available
(see page 85).Stock code: 57503

Bulb for spot retinoscopy to be ordered separately (see page 84-85)

NEW!

HEINE BETA 200° LED Retinoscope(Heine C-008.15.353)Stock code: 57503-LLED retinoscope with a brilliant streak image. Completely homogeneous and bright light for a precise, fast diagnosis.Stock code: 57503-L

Hand-held Slit Lamp

HEINE HSL 150[®] hand-held Slit Lamp

Monocular hand-held Slit Lamp for examination of the anterior eye segment. Slit size infinitely adjustable, $6 \times$ magnification, blue interference filter.

With Xenon-halogen lamp. Fits all BETA® handles with 3.5 V.The headpiece HSL 150 weighs only approx. 70 g; the lightest slitlamp of its type.(Heine C-002.14.602)

Stock code: 57552



Ophthalmoscopy Lenses

High quality aspheric ophthalmoscopy lenses with multi coating for distortion-free retinal image (material: glass).

16 D, aspheric, Ø 54 mm	(Heine C-000.17.225)	Stock code: 57559
20 D, aspheric, Ø 50 mm	(Heine C-000.17.228)	Stock code: 57560
30 D, aspheric, Ø 46 mm	(Heine C-000.17.231)	Stock code: 57561





Hand-held Instruments

HEINE® Lambda 100 Retinometer With decimal scale 3,5 V (HEINE C-002.35.010) With fraction scale 3,5 V For determining potential visual acuity in the case of cataracts and other opacities. Can be used anywhere, even on bedridden patients. First compact instrument of this type. XHL xenon halogen technology with brightness control.

(HEINE C-002.35.015)



Stock code: 57565

Stock code: 57563

Stock code: 57564

HEINE® Ophthalmic Examination Lamp Stock code: 57543 For examination of the anterior segment in focal light. Five different luminous-field diaphragms, suitable for detecting erosions, edemas and foreign bodies, 3.5 V. Fits all BETA® handles. alle BETA[®]-Griffe mit 3,5 V. (Heine C-002.14.400)



HEINE

HEINE mini-c[®] Clip Lamp

HEINE® Finoff Transilluminator

For scleral transillumination, 3.5 V.

Long-life pocket diagnostic light in compact, modern design with chrome head. Bright, focused light by means of a novel xenon-halogen lamp. (Heine D-001.73.109)

Stock code: 57539

Stock code: 57568



NEW!



TRUSETAL 🤜

TOFFWERK GMBH

Chargers

HEINE® Charger NT 4 Charger for BETA® 4 NT handles (not suitable for old type NT rechargeable handles and USB rechargeable handle). (Heine X-002.99.494)

Stock code: 57569

Stock code: 57537

HEINE® Charger NT 300® Charger incl. adapter for BETA® handles. LED rings indicate charging process.

(Heine X-002.99.495)

(Heine C-002.17.080)

Online-shop: www.eyesfirst.eu





Handles

Handles for chargers:

HEINE [®] Rechargeable handle B For NT 4 charger. Including Li-Ion BETA® 4 NT.	ETA® 4 NT rechargeable battery and base unit (Heine X-007.99.396)	Stock code: 57573
-	ETA[®] NT with NiMH battery 3.5 V /ithout image)(Heine X-002.99.411)	Stock code: 57505
HEINE® Rechargeable handle B Suitable for the NT 300® charger		Stock code: 57506

Specifically suitable for portable use:

HEINE® Rechargeable handle BETA® 4 USB Li-Ion Rechargeable handle including Li-Ion rechargeable battery, BETA® 4 USB base unit, USB cord, plug-in power supply and handle rest. Does not need a charger. (Heine X-007.99.388)	Stock code: 57571
HEINE® Battery handle (without batteries) for 2 alkali-batteries, size "C", 2.5 V; not suitable for BETA® LED ophthal- moscopes (Heine X-001.99.118)	Stock code: 57531
HEINE® Large battery handle (without batteries) for 2 alkali-batteries, size "D", 2.5 V; not suitable for BETA® LED ophthal- moscopes (without image) (Heine X-001.99.120)	Stock code: 57509
HEINE Mini 3000° battery handle only fits with the Mini 3000° LED ophthalmoscope head. (see page 18) including 2 batteries, size AA. (Heine D-001.79.021)	Stock code: 57558
HEINE® Bottom insert BETA® 4 USB (Heine X-002.99.395)	Stock code: 57572
HEINE® Bottom insert BETA® 4 NT (Heine X-002.99.394)	Stock code: 57574



Rechargeable Batteries

HEINE® Li-lon rechargeable battery / Li-lon L rechargeable battery for BETA® L handles with integrated charging status display in the base unit and rechargeable handle BETA 4 NT and BETA 4 USB (not suitable for charging handles BETA® NT, BETA® R and BETA® TR) (Heine X-007.99.383)

For re-orders kindly specify the type of the battery (e.g.: X-02.99...).

(Heine X-002.99.382

Stock code: 57538

Stock code: 57512



Online-shop: www.eyesfirst.eu

HEINE® NiMH rechargeable battery 3.5 V

for BETA® NT, BETA® R and BETA® TR handles



HEINE Instruments



HEINE® Spare bulbs

HEINE X-E	For HEINE BETA 2005 [®] Ophthalmoscope and HEINE BETA 200 [®] Ophthalmoscope 2.5 V (without image) 3.5 V	(Heine X-001.88.069) (Heine X-002.88.070)	Stock code: 57518 Stock code: 57519
ALLES J.SV	For HEINE K180° Ophthalmoscope 2.5 V (without image) 3.5 V	(Heine X-001.88.084) (Heine X-002.88.086)	Stock code: 57520 Stock code: 57521
- ALL TO-	For HEINE BETA 200® streak Retinoscope 2.5 V (without image) 3.5 V	(Heine X-001.88.087) (Heine X-002.88.089)	Stock code: 57522 Stock code: 57523
	For HEINE BETA 200° spot Retinoscope 2.5 V (without image) 3.5 V	(Heine X-001.88.088) (Heine X-002.88.090)	Stock code: 57524 Stock code: 57525
Annites)	For HEINE® Diagnostic Torch ClipLight®, 2.5	V (Heine X-001.88.094)	Stock code: 57528
	For HEINE [®] mini-c [®] Clip Lamp, Xenon Halog	en bulb (Heine X-001.88.108)	Stock code: 57540
	For HEINE [®] Indirect Ophthalmoscope, 3.5 V	/ (Heine X-002.88.050)	Stock code: 57548
Contraction of the local division of the loc	For HEINE® hand-held Slit Lamp HSL 150®	(Heine X-002.88.099)	Stock code: 57553
	For HEINE® NIKATRON Retinoscope, 3.5 V	(Heine X-002.88.048)	Stock code: 57529
CALL SAV	Spare bulb for HEINE® Ophthalmic Examin HEINE® AUTOFOC Ophthalmoscope, 3.5 V	ation Lamp and (Heine X-002.88.047)	Stock code: 57536
	Spare bulb for HEINE® Lambda Retinomete and HEINE® Finoff Transilluminator, 3.5 V XHL Xenon Halogen	er, 3.5 V (Heine X-002.88.078)	Stock code: 57566
	For re-orders kindly specify the respection indicated on the bulb (e.g.: #089)	ve no. of the bulb as	

HEINE Instruments





HEINE® Accessories

	Loupe attachment 10 x for hand-held Slit La	mp HSL 150° (Heine C-000.14.606)	Stock code: 57555
7	Blue filter for hand-held Slit Lamp HSL 150 [®] (without image)	(Heine C-000.14.605)	Stock code: 57554
	Fundus charts Block of 50 pages	(Heine C-000.33.208)	Stock code: 57546
	HEINE® Fixation Cards with holder For the dynamic retinoscopy to be fixed on th	ne BETA® 200 retinoscope. (Heine C-000.15.360)	Stock code: 57532
E	Orange filter For BETA 200 [®] retinoscope to reduce reflectio	ns (Heine C-000.15.359)	Stock code: 57535
	Patient card HEINE® Lambda 100 Retinomete (for optimal compliance)	er (Heine C-000.35.005)	Stock code: 57565
	Hardbox for Ophthalmology sets For ophtalmoscope, retinoscope, rechargeable BETA [®] handles and BETA [®] R handles fit the bo		Stock code: 57547
P	HEINE [®] Ophthalmoscopy trainer Model eye - teaching aid for ophthalmoscop ophthalmoscope Refraction scale: -10 to +10 D Pupillary diameter: variable between 2, 3, 4, 5 Focal length: F = 18 mm		Stock code: 57544
D	HEINE® Retinoscopy trainer Ideal for practising and teaching retinoscopy. Refraction scale spherical from -7.00 to +6.00 Scale: 0° to 180° for cylindrical lenses Pupillary diameter: variable between 2, 3, 4, Focal length: F = 32 mm	D in steps of 0.5 dpt	Stock code: 57545

For re-orders kindly specify the respective no. of the bulb as indicated on the bulb (e.g.: #089)

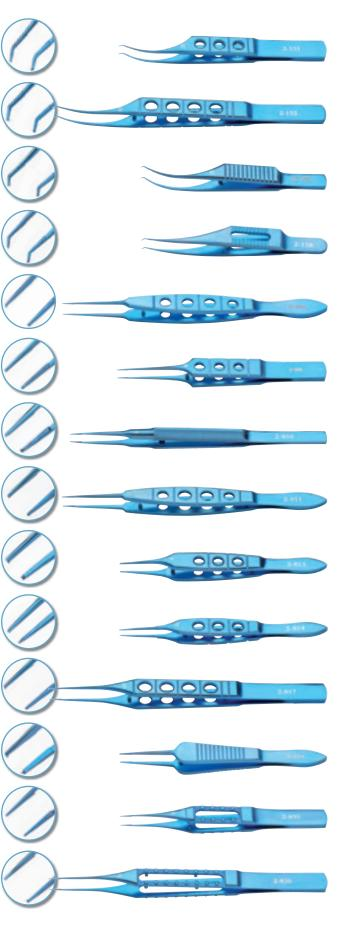


HEINE Instruments

HEINE



Surgical Forceps Titanium



Colibri Forceps 1 x 2 teeth, 0.12 mm, 5 mm tying platform Length: 85 mm	Stock code: CDQ 2-151
Colibri Forceps 1 x 2 teeth, 0.12 mm, 5 mm tying platform Length: 115 mm	Stock code: CDQ 2-152
Harms Colibri Forceps 1 x 2 teeth, 0.12 mm, 4.5 mm tying platform Length: 75 mm	Stock code: CDQ 2-154
Harms Corneal Colibri Forceps 1 x 2 teeth, 0.12 mm, 5.5 mm tying platform Length: 75 mm	Stock code: CDQ 2-158
Castroviejo Suture Forceps 1 x 2 teeth, straight, 0.12 mm 5 mm tying platform, length: 108 mm	Stock code: CDQ 2-804
Suture Forceps 1 x 2 teeth, straight, 0.12 mm 5 mm tying platform, length: 85 mm	Stock code: CDQ 2-809
Suture Forceps 1 x 2 teeth, 0.12 mm, 5 mm tying platform round handle, length: 105 mm	Stock code: CDQ 2-810
Suture Forceps 1 x 2 teeth, straight, 0.12 mm 5 mm tying platform, length: 108 mm	Stock code: CDQ 2-811
Bishop Harmon Forceps 1 x 2 teeth, straight, 0.4 mm Length: 85 mm	Stock code: CDQ 2-813
Suture Forceps Model Bonn 1 x 2 teeth, straight, 0.12 mm Length: 85 mm	Stock code: CDQ 2-814
Suture Forceps 1 x 2 teeth, straight, 0.12 mm 5 mm tying platform, length: 115 mm	Stock code: CDQ 2-817
Paufique Forceps 1 x 2 teeth, straight, 5 mm tying platform Length: 85 mm	Stock code: CDQ 2-834
Toothed Forceps 1 x 2 teeth, straight, 5 mm tying platform	Stock code: CDQ 2-835

Toothed Forceps 1 x 2 teeth, straight, 5 mm tying platform Length: 115 mm

Length: 85 mm

Stock code: CDQ 2-836





Other products on request or visit our eye-products **Online-shop: www.eyesfirst.eu**

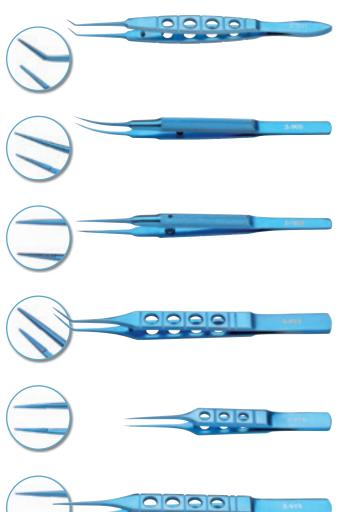
Capsulorhexis Forceps Titanium

Nevyas Capsulorh 11 mm shafts, 45 d Length: 108 mm
O'Gawa-Utrata Ca 12 mm shafts, 45 de guide pin, round ha Length: 105 mm
Utrata Capsulorhe 10 mm shafts, 45 de guide pin, round ha Length: 105 mm
Utrata Capsulorhe 12 mm shafts, 45 d Length: 85 mm
Corydon Capsulor 12 mm shafts, 45 d guide pin, round ha Length: 105 mm
Capsulorhexis Ford 12 mm shafts, 45 de round handle Length: 105 mm
Giannetti MICS Ca 10 mm shafts, 45 de round handle Length: 101 mm
Utrata Capsulorhe Delicate 10 mm sha Length: 105 mm
Inamura Capsulori 11 mm shafts, cross Round handle Length: 120 mm
Inamura Capsulori 11 mm shafts, cross Length: 100 mm
Calladine-Inamura 10 mm shafts, cross Length: 120 mm

hexis Forceps Stock code: CDQ 2-017 degree angled, straight apsulorhexis Forceps Stock code: CDQ 2-019 degree angled, straight nandle Stock code: CDQ 2-020 exis Forceps degree angled nandle exis Forceps Stock code: CDQ 2-022 degree angled, straight rhexis Forceps Stock code: CDQ 2-024 degree angled, curved nandle rceps Stock code: CDQ 2-025 degree angled, curved apsulorhexis Forceps Stock code: CDQ 2-028 egree angled, curved Stock code: CDQ 2-041 exis Forceps hafts, angled, straight Stock code: CDQ 2-026 rhexis Forceps ss action, angled, curved rhexis Forceps Stock code: CDQ 2-042 ss action, angled, curved a Capsulorhexis Forceps Stock code: CDQ 2-044 ss action, angled, curved



Tying Forceps Titanium



Castroviejo Tying Forceps 5 mm shafts, 45 degree angled Length: 108 mm

Girard Tying Forceps Curved, 4.5 mm tying platform guide pin, round handle Length: 105 mm

Girard Tying Forceps Straight, 4.5 mm tying platform guide pin, round handle Length: 105 mm

McPherson Tying Forceps 45 degree angled shafts, 4.5 mm tying platform Length: 115 mm

Tying Forceps Straight, 4.5 mm tying platform Length: 85 mm

Tying Forceps Straight, 4.5 mm tying platform Length: 115 mm Stock code: CDQ 2-905

Stock code: CDQ 2-901

Stock code: CDQ 2-906

Stock code: CDQ 2-912

Stock code: CDQ 2-918


Stock code: CDQ 2-919



Various Forceps Titanium

		Bechert Forceps 10 mm shafts, 45 d Length: 108 mm
\bigcirc		Kelman-McPherso 9.5 mm shafts, 45 c Length: 102 mm
		Kelman-McPherso 7.5 mm shafts, 45 c Length: 108 mm
		Moorfields Forcep Straight, serrated Length: 100 mm
	2,507	Jeweler Forceps Length: 110 mm
		Fechner Conjunct Ring tips, tying pla Length: 112 mm
9		Cilia Forceps Length: 70 mm
		Barraquer Cilia Fo Curved Length: 105 mm
		Hunt Chalazion Fo Round, 15 mm Length: 98 mm
		Baird Chalazion Fo Oval, 8 x 11 mm Length: 98 mm
		Heath Chalazion F Oval, 12 x 14 mm Length: 98 mm

Int	Bechert Forceps 10 mm shafts, 45 degree angled, very delicate Length: 108 mm	Stock code: CDQ 2-402
-	Kelman-McPherson Forceps 9.5 mm shafts, 45 degree angled Length: 102 mm	Stock code: CDQ 2-409
2.455	Kelman-McPherson Forceps 7.5 mm shafts, 45 degree angled, very delicate Length: 108 mm	Stock code: CDQ 2-425
140	Moorfields Forceps Straight, serrated Length: 100 mm	Stock code: CDQ 2-503
2.507	Jeweler Forceps Length: 110 mm	Stock code: CDQ 2-507
2.654	Fechner Conjunctiva Forceps Ring tips, tying platform Length: 112 mm	Stock code: CDQ 2-604
	Cilia Forceps Length: 70 mm	Stock code: CDQ 2-501
	Barraquer Cilia Forceps Curved Length: 105 mm	Stock code: CDQ 2-502
11 11 2-101	Hunt Chalazion Forceps Round, 15 mm Length: 98 mm	Stock code: CDQ 2-101
2-102	Baird Chalazion Forceps Oval, 8 x 11 mm Length: 98 mm	Stock code: CDQ 2-102
	Heath Chalazion Forceps	Stock code: CDQ 2-106



Scissors Titanium

)	McPherson-Westcott Conjunctiva Scissors Curved, blunt tips, tip to pivot length 10.5 mm Length: 105 mm	Stock code: CDQ 9-006
1	Castroviejo Corneal Scissors Curved, blunt tips, tip to pivot length 16 mm Length: 115 mm	Stock code: CDQ 9-007
,	Castroviejo Corneal Scissors Curved, blunt tips, tip to pivot length 11 mm Length: 105 mm	Stock code: CDQ 9-010
,	Osher Universal Scissors Curved, blunt tips, tip to pivot length 21 mm Length: 115 mm	Stock code: CDQ 9-013
,	Westcott Stitch Scissors Very sharp tips, tip to pivot length 19 mm Length: 105 mm	Stock code: CDQ 9-504
•	Westcott Tenotomy Scissors Curved, blunt tips, tip to pivot length 19 mm Length: 110 mm	Stock code: CDQ 9-605
,	Westcott Tenotomy Scissors Curved, sharp tips, tip to pivot length 25 mm Length: 130 mm	Stock code: CDQ 9-607
	Vannas Capsulotomy Scissors Angled, pointed tips, tip to pivot length 12.5 mm Length: 95 mm	Stock code: CDQ 9-803
I	Vannas Scissors Angled, pointed tips, 7.5 mm blades Tip to pivot length 9 mm Length: 82 mm	Stock code: CDQ 9-804
1	Vannas Scissors Curved, pointed tips, 7.5 mm blades Tip to pivot length 9.5 mm Length: 82 mm	Stock code: CDQ 9-807
I	Vannas Scissors Straight, extra thin blades, pointed tips Tip to pivot length 15 mm Length: 108 mm	Stock code: CDQ 9-809
I	Vannas Scissors Straight, pointed tips, 7.5 mm blades Tip to pivot length 9.5 mm Length: 82 mm	Stock code: CDQ 9-813
	Vannas Capsulotomy Scissors Curved, pointed tips, tip to pivot length 10,5 mr Length: 95 mm	Stock code: CDQ 9-815 m



Eye Scissors Titanium

Eye Scissors Curved, pointed tips, tip to pivot length 24 mm Length: 90 mm	Stock code: CDQ 9-505
Eye Scissors Curved, pointed tips, tip to pivot length 26 mm Length: 95 mm	Stock code: CDQ 9-506

Eye ScissorsStock code: CDQ 9-601Curved, pointed tips, tip to pivot length 32 mmLength: 110 mm

Eye Scissors Curved, blunt tips, tip to pivot length 32 mm Length: 110 mm

Eye Scissors Straight, pointed tips, tip to pivot length 32 mm Length: 110 mm

Eye Scissors Straight, blunt tips, tip to pivot length 32 mm Length: 110 mm

Stock code: CDQ 9-603

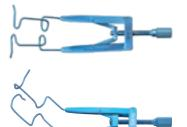
Stock code: CDQ 9-602

Stock code: CDQ 9-604

Specula Titanium







Slade Speculum LASIK Adjustable, open Length: 65 mm

Lieberman Speculum Adjustable V-shaped wires, open Length: 65 mm

Lieberman Speculum Adjustable, open, temporal K-shaped wires Length: 65 mm

Lieberman Speculum Adjustable, open, nasal K-shaped wires Length: 65 mm Stock code: CDQ 4-019

Stock code: CDQ 10-010

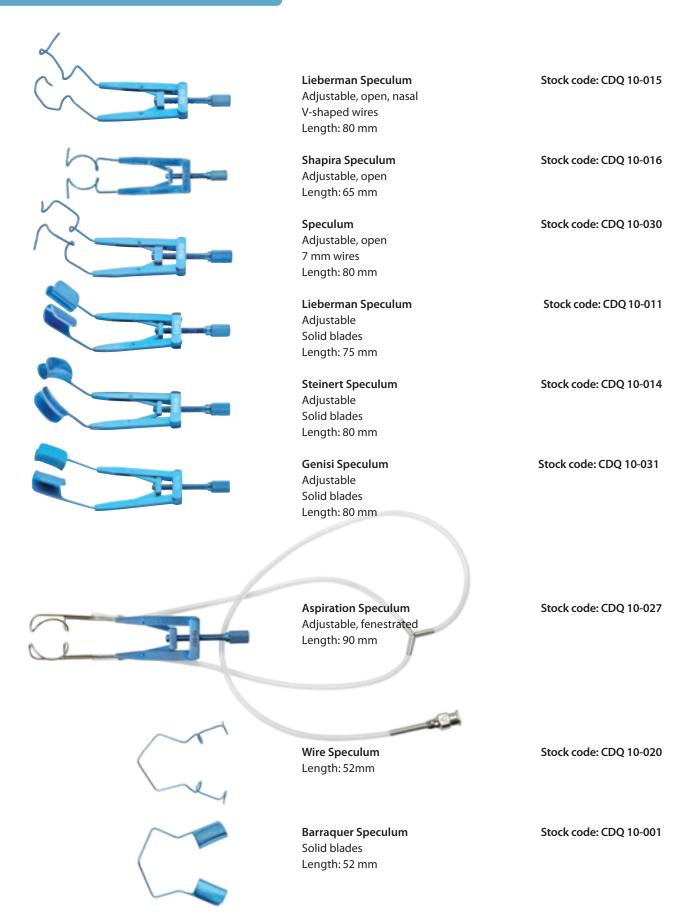
Stock code: CDQ 10-012

Stock code: CDQ 10-013

Other products on request or visit our eye-products **Online-shop: www.eyesfirst.eu**




Specula Titanium





Needle Holders Titanium



Barraquer Needle Holder Curved jaws, sharp tips, without lock Length: 115 mm

Barraquer Needle Holder 9 mm curved jaws, sharp tips, without lock Length: 115 mm

Barraquer Needle Holder 9 mm curved jaws, sharp tips, with lock Length: 115 mm

Castroviejo Needle Holder 11 mm curved jaws, blunt tips, with lock Length: 140 mm

Castroviejo Needle Holder 11 mm curved jaws, blunt tips, without lock Length: 140 mm

Needle Holder 6 mm curved jaws, without lock Length: 110 mm

Needle Holder 6 mm curved jaws, with lock Length: 110 mm (without image)

Needle Holder 11 mm curved jaws, sharp tips, without lock Length: 115 mm

Needle Holder 9 mm curved jaws, sharp tips, without lock Length: 115 mm

Needle Holder 9 mm curved jaws, sharp tips, with lock Length: 115 mm (without image)

Troutman Needle Holder 10 mm curved jaws, blunt tips, with lock Length: 115 mm

Barraquer Needle Holder 10 mm curved jaws, without lock Length: 125 mm Stock code: CDQ 8-004

Stock code: CDQ 8-005

Stock code: CDQ 8-006

Stock code: CDQ 8-015

Stock code: CDQ 8-016

Stock code: CDQ 8-023

Stock code: CDQ 8-024

Stock code: CDQ 8-025

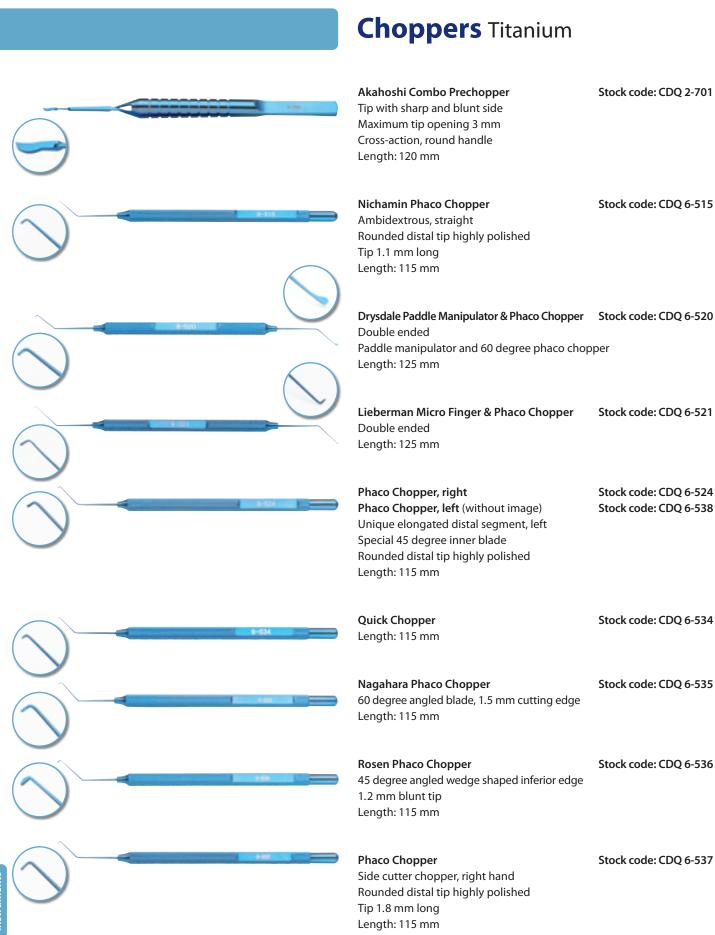
Stock code: CDQ 8-027

Stock code: CDQ 8-028

Stock code: CDQ 8-037

Stock code: CDQ 8-039







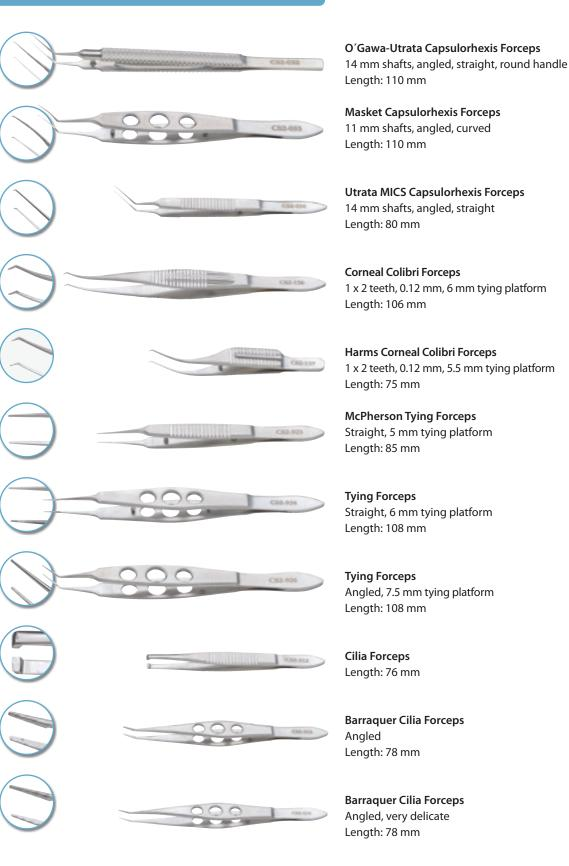
Manipulators/Hooks Titanium



Other products on request or visit our eye-products **Online-shop: www.eyesfirst.eu**



Forceps Stainless steel



s Stock code: CDQ CS2-032 andle

Stock code: CDQ CS2-033

Stock code: CDQ CS2-034

Stock code: CDQ CS2-156

Stock code: CDQ CS2-157

Stock code: CDQ CS2-923

Stock code: CDQ CS2-924

Stock code: CDQ CS2-926

Stock code: CDQ CS2-512

Stock code: CDQ CS2-513

Stock code: CDQ CS2-514



Scissors Stainless steel

	A Constant	Vannas Capsulotomy Scissors Straight, tip to pivot length 6.5 mm Length: 90 mm	Stock code: CDQ CS9-822
\bigcirc	A consist	Vannas Capsulotomy Scissors Curved, tip to pivot length 6.5 mm Length: 90 mm	Stock code: CDQ CS9-823
		Gills-Vannas Capsulotomy Scissors Straight, tip to pivot length 10 mm Length: 90 mm	Stock code: CDQ CS9-824
	Concerned and	Gills-Vannas Capsulotomy Scissors Curved, tip to pivot length 10 mm Length: 90 mm	Stock code: CDQ CS9-825
	And all and a second se	Gills-Vannas Capsulotomy Scissors Angled, tip to pivot length 10 mm Length: 90 mm	Stock code: CDQ CS9-826
	A State of the second s	Gills-Vannas Capsulotomy Scissors Angled, curved, tip to pivot length 10 mm Length: 90 mm	Stock code: CDQ CS9-827
\bigcirc	Contraction of Contraction	Gills-Vannas Capsulotomy Scissors Side-angled, tip to pivot length 10 mm Length: 90 mm	Stock code: CDQ CS9-828
\bigcirc	E and the second	Vannas Scissors Straight, tip to pivot length 9.5 mm Length: 85 mm	Stock code: CDQ CS9-830
	A career	Vannas Scissors Curved, tip to pivot length 9.5 mm Length: 85 mm	Stock code: CDQ CS9-831





Eye Scissors Stainless steel

Eye Scissors (without image)Stock code: CDQ CS9-612Straight, pointed tips, tip to pivot length 32 mm, Length: 110 mm

Eye Scissors (without image)Stock code: CDQ CS9-613Straight, blunt tips, tip to pivot length 32 mm, Length: 110 mm

Eye Scissors Curved, blunt tips, Length: 105 mm

Eye Scissors (without image) Straight, pointed tips, Length: 105 mm

Eye Scissors (without image) Curved, blunt tips, Length: 105 mm

Eye Scissors (without image) Straight, blunt tips, Length: 105 mm Stock code: CDQ CS9-615

Stock code: CDQ CS9-614

Stock code: CDQ CS9-616

Stock code: CDQ CS9-617

Specula Stainless steel

	A
	The H
$\overline{}$	
re	F
L H	
Z H	
1	
	94

Barraquer Speculum for children Stock code: CDQ CS10-006 Fenestrated, wires 11 mm, Length: 35 mm Kratz Barraquer Speculum Stock code: CDQ CS10-009 Fenestrated, wires 14 mm, Length: 38 mm Barraquer Speculum Stock code: CDQ CS10-002 Fenestrated, Length: 45 mm Alfonso Speculum for newborns Stock code: CDQ CS10-010 Wires 5 mm Length: 45 mm Lieberman Speculum Stock code: CDQ CS10-021 Adjustable, open, V-shaped wires 15 mm Length: 85 mm **Kershner Speculum** Stock code: CDQ CS10-022 Adjustable, open, wires 15 mm Length: 85 mm Kershner Speculum for children Stock code: CDQ CS10-023 Adjustable, wires 11 mm, Length: 80 mm **Murdock Speculum** Stock code: CDQ CS10-028 Left side, fenestrated, wires 15 mm Length: 60 mm

Cook Speculum Left side, solid blades 11 mm Length: 60 mm Stock code: CDQ CS10-024





Length: 140 mm Length: 125 mm Length: 100 mm

Needle Holders Stainless steel

Castroviejo Needle Holder Fine 10 mm curved jaws, with lock

Castroviejo Needle Holder Medium 11 mm curved jaws, without lock

Castroviejo Needle Holder Fine 10 mm straight jaws, without lock

Castroviejo Needle Holder Medium 11 mm straight jaws, without lock

Castroviejo Needle Holder Heavy 12 mm straight jaws, without lock

Barraquer Needle Holder 9.5 mm curved jaws, with lock

Barraquer Needle Holder 9 mm curved jaws, without lock

Barraquer Needle Holder 9.5 mm curved jaws, without lock Length: 120 mm

Needle Holder 9.5 mm curved jaws, without lock Length: 130 mm

Stock code: CDQ CS8-042

Stock code: CDQ CS8-044

Stock code: CDQ CS8-045

Stock code: CDQ CS8-046

Stock code: CDQ CS8-048

Stock code: CDO CS8-049

Stock code: CDQ CS8-050

Stock code: CDQ CS8-051

Stock code: CDQ CS8-053

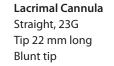
Cannulas Stainless steel











Irrigating Vectis Needle 18G Loop 25G Length: 30 mm

Nichamin Hydrodissection Cannula Angled Curved, 25G Length: 25 mm

Yalon Hydrodissection Cannula Angled, tip 8 mm Straight, 25G Length: 39 mm Stock code: CDQ CS1-023

Stock code: CDQ CS1-040


Stock code: CDQ CS1-026

Stock code: CDQ CS1-042



Simcoe Double-Barreled I/A Unit CannulaStock code: CDQ CS1-034Curved, 23GAspiration port 0.3 mmLength: 28 mmStock code: CDQ CS1-034

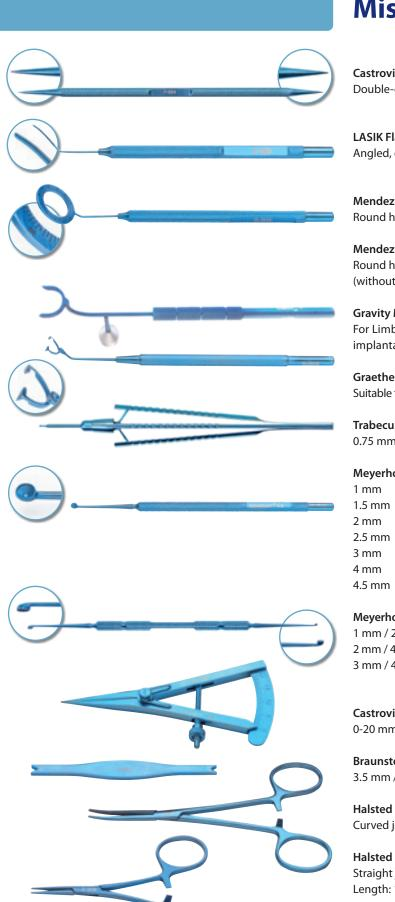
Simcoe Double-Barreled I/A Unit Cannula reversed 23G Length: 28 mm Stock code: CDQ CS1-035



Surgical Container trays

Surgical Container tray small 158 mm x 90 mm x 22 mm (L/W/H))	Stock code: CDQ 11-009
Surgical Container tray medium 225 mm x 142 mm x 22 mm (L/W/H)	Stock code: CDQ 11-010
Surgical Container tray large 265 mm x 160 mm x 22 mm (L/W/H)	Stock code: CDQ 11-001
Surgical Container tray double layered 265 mm x 162 mm x 22 mm (L/W/H)	Stock code: CDQ 11-011





Miscellaneous Titanium

Castroviejo Lacrimal Dilatator Double-ended Stock code: CDQ 7-024

Stock code: CDQ 4-008

Stock code: CDQ 5-211

Stock code: CDQ 5-208

Stock code: CDQ 5-213

Stock code: CDQ 5-605

Stock code: CDQ 5-053

Stock code: CDQ 5-051

Stock code: CDQ 2-505

Stock code: CDQ 2-508

Stock code: CDQ 2-509

LASIK Flap Elevator Angled, curved, flattened tip, Length: 70 mm

Mendez Degree GaugeStock code: CDQ 5-205Round handle, outer Ø 18 mm, inner Ø 12 mm

Mendez Degree Gauge Round handle, outer Ø 16 mm, inner Ø 12 mm (without image)

Gravity Marker For Limbal Relaxing Incisions and toric IOL implantaion

Graether Half-Circle Axis Marker Suitable for article 5-205, Mendez Degree Gauge

Trabeculectomy Punch 0.75 mm

Meyerhoefer Chalazion Curettes

1 mm	Length: 110 mm	(without image)	Stock code: CDQ 5-403
1.5 mm	Length: 110 mm	(without image)	Stock code: CDQ 5-406
2 mm	Length: 110 mm	(without image)	Stock code: CDQ 5-404
2.5 mm	Length: 110 mm		Stock code: CDQ 5-405
3 mm	Length: 110 mm	(without image)	Stock code: CDQ 5-410
4 mm	Length: 110 mm	(without image)	Stock code: CDQ 5-411
4.5 mm	Length: 110 mm	(without image)	Stock code: CDQ 5-412

Meyerhoefer Chalazion Curettes double ended

5-421
-408

Castroviejo Calipers 0-20 mm, straight

Braunstein Fixed Calipers 3.5 mm / 4 mm, Length: 70 mm

Halsted Mosquito Forceps Curved jaws 32 mm, Length: 125 mm


Halsted Mosquito Forceps Straight jaws 32 mm Length: 125 mm (without image)

Hartmann Mosquito Forceps Straight jaws 32 mm, Length: 95 mm

Other products on request or visit our eye-products Online-shop: www.eyesfirst.eu



Miscellaneous Stainless steel



Wilder Lacrimal Dilatator Length: 115 mm

Wilder Lacrimal Dilatator Length: 93 mm

Girard Synechiae Spatula Tip 0,5 mm Length: 115 mm

Foreign Body Needle Straight Length: 120 mm

Foreign Body Needle Curved Length: 120 mm

Phaco Chopper Tip 1.2 mm long Length: 115 mm

Rosen Phaco Chopper 60° angled wedge shaped inferior edge, blunt Length: 115 mm

Phaco Chopper Length: 115 mm

Frenzl Lens Manipulating Hook Length: 115 mm

Kuglen Iris Hook & Lens Manipulator Length: 125 mm

Desmarres Lid Retractors

6 mm		
8 mm	(without image)	
11 mm	(without image)	
13 mm	(without image)	
15 mm	(without image)	
17 mm	(without image)	
Length: 138 mm		

Stock code: CDQ CS6-095 Stock code: CDQ CS6-122 Stock code: CDQ CS6-123 Stock code: CDQ CS6-124 Stock code: CDQ CS6-125 Stock code: CDQ CS6-126

Stock code: CDQ CS6-104

Stock code: CDQ CS6-105

Stock code: CDQ CS6-106

Stock code: CDQ CS5-006

Stock code: CDQ CS5-007

Stock code: CDQ CS6-539

Stock code: CDQ CS6-540

Stock code: CDQ CS6-074

Stock code: CDQ CS6-076

Stock code: CDQ CS6-079



Product	Page
AAPOS Vision - Screening Sets	Page 33
Accommodometer	Page 54
Adhesive Occlusion foils	Page 18
Adhesive Prism foils	Page 18
Adhesive Spherical foils segments	Page 18
Aesthesiometer Cochet-Bonnet Luneau	Page 74
Amsler tests – Ring Binders	Page 52/72
Awaya Aniseikonia test	Page 54
Baby trial frame COMO	Page 63
Bagolini hand-held frame	Page 53
Bagolini lenses	Page 53
Battery handles HEINE®	Page 83
Bernell Fixation Stick	Page 26
Binocular Attachment for Indirect Ophthalmoscope	Page 80
Binocularity tests	Page 53– 61
Birkhaeuser reading plates	Page 30
Block Prism sets	Page 20
Blue filter for hand-held Slit Lamp	Page 85
Bottom insert BETA® 4 (HEINE®)	Page 83
Brock string	Page 74
C-Test far distance	Page 28
C-Test near vision Haase	Page 33
Cannulas Stainless steel	Page 100
Capsulorhexis Forceps Stainless steel	Page 96
Capsulorhexis Forceps Titanium	Page 87
Cardiff Acuity Cards	Page 27
Cardiff Contrast Sensitivity Test	Page 27
Castroviejo Calipers Titanium	Page 101
Chalazion Curettes Titanium	Page 101
Chalazion Forceps Titanium	Page 89
Chargers HEINE®	Page 82
Children Refraction Trial Frame sets	Page 63
Children trial frames	Page 62 – 63
Chin rest paper	Page 73
Chopper Stainless steel	Page 102
Chopper Titanium	Page 94
Cilia Forceps Stainless steel	Page 96
Cilia Forceps Titanium	Page 89
Clip Lamp mini-c [®] (diagnostic light HEINE [®])	Page 82
Clip-on Occluders	Page 57
Colibri Forceps Stainless steel	Page 96

Product	Page
Colibri Forceps Titanium	Page 86
Colour tests	Page 70 – 71
COMO Trial Frames children	Page 63
Confirmation bar	Page 64 / 75
Confirmation Flippers spherical	Page 65
Confrontation test 30°	Page 72
Consumables	Page 73
Corneal Forceps Stainless steel	Page 96
Corneal Forceps Titanium	Page 86
Cover-Test Paddle	Page 56
CSV System	Page 38
Damato Campimeter	Page 72
Desmarres Lid Retractors	Page 102
Diagnostic Eye products Miscellaneous	Page 73 - 78
Diagnostic Torch Penlight	Page 77
Digital Ophthalmoscope HEINE®	Page 80
Dinosaur stereo test Bernell	Page 68
Disposable Occluder	Page 57
Distance cords	Page 77
Dual Exophthalmometer Luedde	Page 55
DVD "Leo Learns By Doing"	Page 76
ESC 2000 ETDRS Viewer	Page 36
ESV 3000 ETDRS Viewer	Page 36
ETDRS "2000" charts	Page 47
ETDRS charts	Page 44 – 48
ETDRS charts – LEA SYMBOLS® and LEA NUMBERS®	Page 44/46/48
ETDRS charts – SLOAN letters	Page 45/47-48
ETDRS Illuminated Cabinets	Page 36
ETDRS Low Contrast charts	Page 48
ETDRS Original series – SLOAN letters charts	Page 45
Evans Low Contrast charts – ELCT set	Page 49
Examination Sets	Page 33
Exophthalmometer	Page 55
Eye compresses OPTOMED [®]	Page 15
Eye Models	Page 78
Eye Patches	Page 14
Eye patches ORTOPAD®	Page 6 – 10
Eye Scissors Stainless steel	Page 98
Eye Scissors Titanium	Page 91
Eye Shields	Page 14 – 15
Eye shields ORTOLUX [®] / ORTOLUX [®] AIR	Page 14

i

Product	Page
Farnsworth Colour tests	Page 70
Finoff Transilluminator HEINE®	Page 82
Fixation cards for HEINE® Retinoscopes	Page 85
Fixation Targets	Page 26
Fixed Calipers Braunstein	Page 101
Flashing Fixation Star	Page 77
Foil wound dressings	Page 16
Foldable charts Far distance	Page 28
Forceps Stainless steel	Page 96
Forceps Titanium	Page 86 – 89
Form-Colour Preference tests	Page 23
Frisby Stereo test	Page 68
Fundus charts HEINE®	Page 85
Glare Lighting for ESV 3000	Page 37
Goniometer	Page 76
Gravity Marker	Page 101
Half-Circle Axis Marker Graether	Page 101
Hand-held Instruments HEINE®	Page 82
Hand-held Slit Lamp HEINE®	Page 81
Hardbox for Ophthalmology sets HEINE°	Page 85
HEIDI® Expressions Test Game	Page 23
HEIDI® Fixation Targets	Page 26
HEINE [®] Accessories	Page 85
HEINE [®] Handles	Page 83
HEINE [®] Instruments	Page 80 – 85
HEINE® Ophthalmoscopes	Page 80
HEINE® Spare bulbs	Page 84
HIDING HEIDI® Low Contrast tests	Page 23
HOTV – foldable chart	Page 28
HOTV Fixation Cube	Page 26
HOTV Screening flip chart Massachusetts	Page 33
HRR Colour tests	Page 71 / 72
Illuminated Cabinets accessories	Page 37
Illuminated Cabinets CSV	Page 38
Illuminated Cabinets ESV 1200, ESV 1500, ESV 3000, ESC 2000	Page 36
Indicators for testing VA	Page 67
Indirect Ophthalmoscope HEINE®	Page 80
Individual Prisms	Page 19
Injection plasters	Page 16
Ishihara Colour tests	Page 70
Jackson Cross cylinders	Page 64

Product	Page
Jaeger reading cards	Page 30
Jeweler Forceps	Page 89
KAY PICTURES	Page 34
Keeler acuity cards – Sets	Page 27
Kestenbaum glasses	Page 61
Lacrimal Dilatator Titanium	Page 101
Lacrimal Dilatator Stainless steel	Page 102
Lambda 100 Retinometer HEINE®	Page 82
Landolt C Response items	Page 78
Landolt ring charts translucent	Page 39
Landolt-C – foldable chart	Page 28
LANG Fixation Stick and Cube	Page 26
LANG Stereo tests	Page 68
LANG STEREOPAD®	Page 68
Lanthony colour test (desaturated Farnsworth D-15)	Page 70
LASIK Flap Elevator	Page 101
LEA 3-D PUZZLE®	Page 22
LEA™ Book "What and how does this child see?"	Page 76
LEA TM Cards Low Vision	Page 52
LEA [™] Cone Adaptation test	Page 22
LEA™ Core Tests Basisausstattungsset	Page 29
LEA™ Domino Set	Page 22
LEA [™] Fixation Cubes	Page 26
LEA™ Fixation Stick	Page 23
LEATM "Fly" and "Butterfly" Stereotests	Page 69
LEA GRATINGS® Acuity Tests	Page 26
LEA GRATINGS [®] Contrast Test	Page 26 / 50
LEA GRATINGS [®] Paddles	Page 26
LEA™ Low Contrast charts	Page 43
LEA TM Low Contrast Wallcharts	Page 50
LEA™ Low Vision books	Page 51
LEA™ Low Vision charts	Page 51
LEA TM Low Vision charts translucent	Page 39 – 41
LEA MAILBOX GAME®	Page 22
LEA™ Panel 16 – Colour tests	Page 71
LEA RECTANGLES GAME®	Page 22
LEA™ Ring Binders	Page 29 / 50
LEA™ Ruler Pads	Page 78
LEA [™] Single Presentation Cards	Page 23
LEA™ Stereo tests	Page 69
LEA SYMBOLS [®] /E-hooks Wallchart	Page 28

Product	Page
LEA SYMBOLS®/Landolt rings Wallchart	Page 28
LEA SYMBOLS® Playing Cards	Page 22
LEA SYMBOLS [®] – Screening Sets	Page 33
LEA™ Translucent charts	Page 39 – 41
LEA™ USB stick "What and How Does This Child See?"	Page 76
Lens Occluders for Glasses luxeye®	Page 12 – 13
Lewerenz Occluder	Page 55
Lid retractors Desmarres	Page 102
Lighthouse Near Chart – Letters	Page 31
Loupe attachment for hand-held Slit Lamp HEINE®	Page 85
Loupe easyloupe® Titanium	Page 67 / 75
Low Contrast Test charts and ring binders	Page 48 – 50
Low Vision tests	Page 51 – 52
LUVIS mini – Illuminated Cabinet	Page 37
luxeye [®] Lens Occluders for Glasses	Page 12 – 13
Maddox Cross	Page 61
Maddox Cylinder for use in trial frames	Page 53
Maddox Cylinders	Page 56 / 66
Maddox-Wing test	Page 61
Magnetic Farnsworth D-15 und 100 hue	Page 70
Manipulators/Hooks Stainless steel	Page 102
Manipulators/Hooks Titanium	Page 95
MARS Low Contrast tests	Page 50
Marsden Fixation ball	Page 74
MASK-it [™] self-adhesive eye patches	Page 73
Matsubara Colour plates	Page 70
Mendez Degree Gauge	Page 101
Metal Rim lenses Overview	Page 66
Mini 3000° (LED Ophthalmoscope HEINE°)	Page 80
Mirror Exophthalmometer Hertel	Page 55
Mosquito Forceps	Page 101
Multiple Pinhole Spectacle Occluder	Page 57 / 75
Near Low Contrast tests – ring binder	Page 50
Near vision tests	Page 30 – 33
Near vision tests – pocket cards	Page 32
Needle Holders Stainless steel	Page 99
Needle Holders Titanium	Page 93
Neuro-Orthoptic tests	Page 24 – 25
Nose pads for trial frames	Page 75
Nystagmus glasses Frenzel	Page 60
Occluders and Paddles	Page 56 – 57

Product	Page
Occlusion glasses	Page 58
OKN Instruments	Page 60
Opaque Glass Occluders for children	Page 58
Ophthalmic Examination Lamp HEINE®	Page 82
Ophthalmology Sets HEINE®	Page 81
Ophthalmoscopes HEINE®	Page 80
Ophthalmoscopy Lenses HEINE®	Page 81
Ophthalmoscopy trainer HEINE®	Page 85
OPTOMED [®] Eye compresses	Page 15
Optoquick self-adhesive rings	Page 67 / 77
Orange filter for BETA 200° retinoscope	Page 85
ORTOLUX®/ORTOLUX® AIR eye shields	Page 14
ORTOPAD [®] Eye patches	Page 6 – 10
ORTOPAD® Paddles	Page 55
Paediatric Vision Tests	Page 21
Paediatric Visual Acuity Sets	Page 33 / 58
PASS stereo tests	Page 69
Patient card LAMBDA 100 Retinometer HEINE®	Page 82 / 85
Pinhole Occluders	Page 56
Plastic Occluders	Page 57
Polarisation filter for UB 4	Page 62
Polarisation Glasses	Page 75
Polarisation Occluders for children	Page 58
Polarisation/Red-green Flippers	Page 57
Portabook	Page 74
Preferential Looking tests	Page 27
Adhesive Occlusion foils	Page 18
Adhesive Prism foils	Page 18
Adhesive Spherical foils segments	Page 18
Prism Bars	Page 19
Prism Flippers	Page 65
Prism sets	Page 20
Prism Vergence glasses	Page 19
Prism Vergence stick	Page 19
Pro-ophta® Ocular sticks	Page 73
PROVIKIT VA tests Provision Project	Page 33 / 58
Pupillometer	Page 76
Random DOT stereo tests	Page 69
Randot stereo test	Page 68
Reading Aid	Page 74
Reading charts – high/10 % low contrast	Page 32

i

Reading plates Low VisionPage S2Rechargeable Batteries HEINE*Page S3Red-green glasses, frames & flippersPage S3Red-green testsPage S4Refraction and accessoriesPage 62-65Refraction Glasses for childrenPage 63Refraction Trial Frame setsPage 73Retina Lenses MediWorksPage 73Retinonscope HEINE *LAMBDA 100Page 83Retinoscope HEINE #ETA* 200Page 83Retinoscope Jace Same Same Same Same Same Same Same Sam	Product	Page
Recording forms for colour testsPage 70Red-green glasses, frames & flippersPage 53Red-green testsPage 62-65Refraction and accessoriesPage 62-65Refraction Glasses for childrenPage 63Retponse plates and cardsPage 70Retina Lenses MediWorksPage 70Retinoscope HEINE PLAMBDA 100Page 82Retinoscope HEINE PETA* 200Page 83Retinoscopy Bar setsPage 70Retinoscopy trainer HEINE*Page 83Reversible Occluding GlassesPage 70Roll-up charts ETDRSPage 70Roll-up charts ETDRSPage 70Scissors Stainless steelPage 70Scissors Stainless steelPage 70Sigle-use Tonometer Prisms L900 LuneauPage 73Spare bulbs HEINE* InstrumentsPage 73Spare bulbs HEINE* InstrumentsPage 73Spare bulbs HEINE* InstrumentsPage 73Spare bulbs HEINE* InstrumentsPage 73Specula Stainless steelPage 74Specula Stainless steelPage 74Specu	Reading plates Low Vision	Page 52
Red-green glasses, frames & flippersPage 53Red-green testsPage 62 - 65Refraction and accessoriesPage 62 - 65Refraction Glasses for childrenPage 63Response plates and cardsPage 70Retina Lenses MediWorksPage 70Retinometer HEINE* LAMBDA 100Page 83Retinoscopes HEINE BETA* 200Page 83Retinoscopes HEINE BETA* 200Page 83Retinoscopes THEINE*Page 83Retinoscopy trainer HEINE*Page 83Roll-up charts ETDRSPage 70Roll-up charts ETDRSPage 70Roll-up charts ETDRSPage 70Scissors Stainless steelPage 73Stinmer testPage 73Single-use Tonometer Prisms L900 LuneauPage 73Single-use Tonometer Prisms L900 LuneauPage 73Specula Stainless steelPage 74Specula Stainless steelPage 74Specula Stainless steelPage 74Specula Stainless steelPag	Rechargeable Batteries HEINE®	Page 83
Red-green testsPage 74Refraction and accessoriesPage 62 - 65Refraction Glasses for childrenPage 63Refraction Trial Frame setsPage 70Retinoneter HEINE* LAMBDA 100Page 82Retinoscops HEINE BETA* 200Page 81Retinoscopy Bar setsPage 70Retinoscopy Trainer HEINE*Page 83Retersible Occluding GlassesPage 70Roll-up charts ETDRSPage 83Roll-up charts ETDRSPage 70Scissors Stainless steelPage 73Scissors Stainless steelPage 73StoAN Lew Contrast chartsPage 73SLOAN Letters - foldable chartPage 73Spectale OccluderPage 73Spectale TrainiumPage 73Spectale TrainiumPage 73Spectale TrainiumPage 73Spectale TrainiumPage 73Spectale TrainiumPage 73Spectale TrainiumPage 74Spectale Trainium <td>Recording forms for colour tests</td> <td>Page 70</td>	Recording forms for colour tests	Page 70
Refraction and accessoriesPage 62-65Refraction Glasses for childrenPage 63Refraction Trial Frame setsPage 63Response plates and cardsPage 70Retina Lenses MediWorksPage 83Retinoscops HEINE LAMBDA 100Page 81Retinoscops HEINE BETA* 200Page 81Retinoscops Trainer HEINE*Page 83Retinoscopy trainer HEINE*Page 70Roll-up charts ETDRSPage 73Roll-up charts ETDRSPage 73Roll-up charts ETDRSPage 97Scissors Stainless steelPage 97Scissors TitaniumPage 73StoAN Low Contrast chartsPage 73Spare bulbs HEINE* InstrumentsPage 73Spare bulbs HEINE* InstrumentsPage 73Spare bulbs HEINE* InstrumentsPage 73Spare bulbs HEINE* InstrumentsPage 93Specula TitaniumPage 93Specula TitaniumPage 93Specula TitaniumPage 93Specula TitaniumPage 93Specula TitaniumPage 93Specula TitaniumPage 94Super Pinhole Macula SystemPage 43Surgical Container TrayPage 43Surgical InstrumentsPage 43	Red-green glasses, frames & flippers	Page 53
Refraction Glasses for childrenPage 63Refraction Trial Frame setsPage 76Retinoneter HEINE* LAMBDA 100Page 82Retinoscops HEINE BETA* 200Page 81Retinoscops Bar setsPage 76Retinoscopy trainer HEINE*Page 82Retinoscopy trainer HEINE*Page 82Retinoscops Trainer JEINE*Page 83Roll-up charts ETDRSPage 76Roll-up charts ETDRSPage 70Scissors Stainless steelPage 97Scissors TitaniumPage 90Single-use Tonometer Prisms L900 LuneauPage 73Spare bulbs HEINE* InstrumentsPage 92Spare bulbs HEINE* InstrumentsPage 93Spare bulbs HEINE* InstrumentsPage 93Spare bulbs HEINE* InstrumentsPage 93Specula TitaniumPage 93Spare bulbs HEINE* InstrumentsPage 93Spare bulbs HEINE* InstrumentsPage 93Spare bulbs HEINE* InstrumentsPage 93Specula TitaniumPage 93Specula TitaniumPage 93Specula TitaniumPage 94Super Pinhole Macula SystemPage 94Surgical Forceps TitaniumPage 84Surgical Instruments MiscellaneousPage 83Surgical Instruments MiscellaneousPage 84Surgical Ins	Red-green tests	Page 54
Refraction Trial Frame setsPage 63Response plates and cardsPage 76Retinoneter HEINE*LAMBDA 100Page 82Retinoscopes HEINE BETA* 200Page 81Retinoscopy Bar setsPage 64Retinoscopy trainer HEINE*Page 82Retinoscopy trainer HEINE*Page 73Retinoscopy trainer HEINE*Page 73Roll-up charts ETDRSPage 73Roll-up charts ETDRSPage 73Schirmer testPage 73Scissors Stainless steelPage 73Stingle-use Tonometer Prisms L900 LuneauPage 73StoAN letters - foldable chartPage 73Special Stainless steelPage 73Special TitaniumPage 73Special TitaniumPage 73Special TitaniumPage 73Special TitaniumPage 73Super Pinhole Macula Cabinet LED illuminationPage 74Surgical Forceps TitaniumPage 74Surgical Instruments MiscellaneousPage 74 <td< td=""><td>Refraction and accessories</td><td>Page 62 – 65</td></td<>	Refraction and accessories	Page 62 – 65
Response plates and cardsPage 76Retina Lenses MediWorksPage 67Retinoscopes HEINE BETA* 200Page 81Retinoscopy Bar setsPage 67Retinoscopy trainer HEINE* LAMBDA 100Page 81Retinoscopy trainer HEINE*Page 67Retinoscopy trainer HEINE*Page 76Reversible Occluding GlassesPage 76Roll-up charts ETDRSPage 73Roll-up charts ETDRSPage 73Schirmer testPage 73Scissors Stainless steelPage 73Scissors TitaniumPage 73StOAN Letters - foldable chartPage 73Spare bulbs HEINE* InstrumentsPage 73Spare bulbs HEINE* InstrumentsPage 73Specula Stainless steelPage 73Specula TitaniumPage 73Specula TitaniumPage 73Super Pinhole Macula SystemPage 74Super Spielman OccluderPage 73Super SitaniesPage 74Super SitaniesPage 74Super SitaniesPage 74Super SitaniesPage 74Super SitaniesPage 74Specula Stainless steelPage 74Super SitaniesPage 74Super SitaniesPage 74Super SitaniesPage 74Super SitaniesPage 74<	Refraction Glasses for children	Page 63
Retina Lenses MediWorksPage 67Retinoscopes HEINE BETA* 200Page 81Retinoscopy Bar setsPage 64Retinoscopy trainer HEINE*Page 81Reversible Occluding GlassesPage 76Roll-up charts ETDRSPage 70Roll-up charts ETDRSPage 73Roll-up charts ETDRSPage 73Schirmer testPage 73Scissors Stainless steelPage 90Scissors TitaniumPage 73StOAN Letters - foldable chartPage 73Spare bulbs HEINE* InstrumentsPage 73Spare Spare Stainless steelPage 73Spare Spare Stainless steelPage 73Spare Spare Stainless steelPage 73Spare Stainless steelPage 73Stere ot estsPage 73Super Pinhole Macula SystemPage 73Surgical Forceps TitaniumPage 83Surgical Instruments MiscellaneousPage 73Surgical Instruments MiscellaneousPage 73Surgical Instruments MiscellaneousPage 73Surgical Instruments MiscellaneousPage 73Surgical	Refraction Trial Frame sets	Page 63
Retinometer HEINE" LAMBDA 100Page 82Retinoscops HEINE BETA* 200Page 81Retinoscopy Bar setsPage 64Retinoscopy trainer HEINE"Page 85Reversible Occluding GlassesPage 76Roll-up charts ETDRSPage 30Roll-up charts ETDRSPage 73Roll-up charts ETDRSPage 73Scissors Stainless steelPage 97Scissors TitaniumPage 73StOAN letters - foldable chartPage 73StOAN Low Contrast chartsPage 73Specula Stainless steelPage 74Specula Stainless steel </td <td>Response plates and cards</td> <td>Page 76</td>	Response plates and cards	Page 76
ParticipantPage 81Retinoscopy Bar setsPage 83Retinoscopy trainer HEINE*Page 85Reversible Occluding GlassesPage 73Roll-up charts ETDRSPage 73Roll-up charts ETDRSPage 73Schirmer testPage 90Scissors Stainless steelPage 73Scissors TitaniumPage 73StOAN letters - foldable chartPage 73StOAN Letters - foldable chartPage 73Spectale OccluderPage 73Spectale Steinless steelPage 73Spectale Steinless steelPage 73Stope Publis HEINE* InstrumentsPage 73Spectale OccluderPage 73Spectale Steinless steelPage 73Spectale Steinless steelPage 73Spectale OccluderPage 73Spectale Steinless steelPage 73Spectale TitaniumPage 73Spectale Steinless steelPage 73Spectale Steinless steelPage 73Spectale Steinless steelPage 73Spectale TitaniumPage 73Spectale Steinless steelPage 73Super Pinhole Macula SystemPage 73Surgical Instruments MiscellaneousPage 74Surgical Strop S	Retina Lenses MediWorks	Page 67
Retinoscopy Bar setsPage 64Retinoscopy trainer HEINE®Page 85Reversible Occluding GlassesPage 76Roll-up charts ETDRSPage 45 - 46RUNGE near vision cardsPage 73Schirmer testPage 73Scissors Stainless steelPage 90Single-use Tonometer Prisms L900 LuneauPage 73SLOAN letters - foldable chartPage 43Spare bulbs HEINE® InstrumentsPage 80Specula Stainless steelPage 90Specula Stainless steelPage 73Specula Stainless steelPage 84Specula Stainless steelPage 90Specula Stainless steelPage 90Specula Stainless steelPage 90Specula Stainless steelPage 91Specula Stainless steelPage 91Specula Stainless steelPage 93Specula Stainless steelPage 93Specula Stainless steelPage 93Specula Stainless steelPage 93Stereo testsPage 43Super Pinhole Macula SystemPage 43Surgical Container TrayPage 80Surgical InstrumentsPage 80Surgical Instruments MiscellaneousPage 70Surgical Instruments MiscellaneousPage 70Surgical Staro Stor Double Image LocalisationPage 73Page 70Page 70Surgical Instruments MiscellaneousPage 70Surgical Staro Stor Double Image LocalisationPage 70Surgical Staro Stor Double Image LocalisationPage 73Surgical Staro Stor Double Image Localisation <td>Retinometer HEINE® LAMBDA 100</td> <td>Page 82</td>	Retinometer HEINE® LAMBDA 100	Page 82
Retinoscopy trainer HEINE®Page 85Reversible Occluding GlassesPage 76RUNGE near vision cardsPage 30Schirmer testPage 73Scissors Stainless steelPage 97Scissors TitaniumPage 90Single-use Tonometer Prisms L900 LuneauPage 73SLOAN letters - foldable chartPage 43Spare bulbs HEINE® InstrumentsPage 84Specula Stainless steelPage 97Specula Stainless steelPage 73Specula Stainless steelPage 84Supper VindougPage 84Specula Stainless steelPage 97Specula Stainless steelPage 97Specula Stainless steelPage 98Specula Stainless steelPage 98Specula Stainless steelPage 98Specula Stainless steelPage 91Specula Stainless steelPage 92Specula Stainless steelPage 93Specula Stainless steelPage 93Super Pinhole Macula SystemPage 93Surgical InstrumentsPage 93Surgical Instruments	Retinoscopes HEINE BETA® 200	Page 81
Reversible Occluding GlassesPage 76Roll-up charts ETDRSPage 30RUNGE near vision cardsPage 30Schirmer testPage 73Scissors Stainless steelPage 97Scissors TitaniumPage 90Single-use Tonometer Prisms L900 LuneauPage 73SLOAN letters - foldable chartPage 83SLOAN Low Contrast chartsPage 84Spare bulbs HEINE* InstrumentsPage 97Specula Stainless steelPage 97Specula Stainless steelPage 98Specula Stainless steelPage 98Super Pinhole Macula SystemPage 68 - 69Surgical Container TrayPage 49Surgical Forceps TitaniumPage 86Surgical InstrumentsPage 86 - 102Surgical Instruments MiscellaneousPage 77Suture Forceps TitaniumPage 78Tangent Cross for Double Image LocalisationPage 77Page 77Page 77Surgical Surgical Su	Retinoscopy Bar sets	Page 64
Roll-up charts ETDRSPage 45 - 46RUNGE near vision cardsPage 30Schirmer testPage 73Scissors Stainless steelPage 90Single-use Tonometer Prisms L900 LuneauPage 73SLOAN letters - foldable chartPage 43Stoars Dation Stainless steelPage 43Supare bulbs HEINE* InstrumentsPage 88Spectacle OccluderPage 90Specula Stainless steelPage 90Specula Stainless steelPage 90Specula Stainless steelPage 93Specula Stainless steelPage 93Super Pinhole Macula SystemPage 93Surgical Instruments MiscellaneousPage 93 <tr< td=""><td>Retinoscopy trainer HEINE®</td><td>Page 85</td></tr<>	Retinoscopy trainer HEINE®	Page 85
RUNGE near vision cardsPage 30RUNGE near vision cardsPage 73Schirmer testPage 97Scissors Stainless steelPage 90Single-use Tonometer Prisms L900 LuneauPage 73SLOAN letters - foldable chartPage 28SLOAN letters - foldable chartPage 84Spare bulbs HEINE* InstrumentsPage 84Spectacle OccluderPage 90Specula Stainless steelPage 97Specula Stainless steelPage 98Specula TitaniumPage 98Specula TitaniumPage 98Specula TitaniumPage 98Super Pinhole Macula Cabinet LED illuminationPage 86Surgical InstrumentsPage 80Surgical InstrumentsPage 80Surgical InstrumentsPage 80Surgical InstrumentsPage 80Surgical Instruments MiscellaneousPage 80Surgical Instruments MiscellaneousPage 70Film Accuity Cards* IIPage 70Tangent Cross for Double Image LocalisationPage 70Film Acuity Cards* IIPage 70Surgical Forceps TitaniumPage 70Surgical Statine StructionPage 70Surgical Container TitaniumPage 80Surgical Instruments MiscellaneousPage 70Surgical Instruments Mi	Reversible Occluding Glasses	Page 76
Schirmer testPage 73Scissors Stainless steelPage 97Scissors TitaniumPage 90Single-use Tonometer Prisms L900 LuneauPage 73SLOAN letters - foldable chartPage 28SLOAN letters - foldable chartPage 84Spare bulbs HEINE* InstrumentsPage 87Spectacle OccluderPage 90Specula Stainless steelPage 91Specula Stainless steelPage 91Specula TitaniumPage 96Spool PlastersPage 19Stereo testsPage 68Surgical Forceps TitaniumPage 49Surgical InstrumentsPage 49Surgical InstrumentsPage 80Surgical InstrumentsPage 80 <t< td=""><td>Roll-up charts ETDRS</td><td>Page 45 – 46</td></t<>	Roll-up charts ETDRS	Page 45 – 46
Scissors Stainless steelPage 97Scissors TitaniumPage 90Single-use Tonometer Prisms L900 LuneauPage 73SLOAN letters - foldable chartPage 28SLOAN Low Contrast chartsPage 43Spare bulbs HEINE® InstrumentsPage 84Spectacle OccluderPage 97Specula Stainless steelPage 98Specula TitaniumPage 98Specula TitaniumPage 98Specula TitaniumPage 98Specula TitaniumPage 96Spool PlastersPage 96Super Pinhole Macula Cabinet LED IlluminationPage 49Surgical Container TrayPage 100Surgical InstrumentsPage 86Surgical InstrumentsPage 86Surgical InstrumentsPage 86Surgical InstrumentsPage 86Tangent Cross for Double Image LocalisationPage 73Faller Acuity Cards* IIPage 27Titmus stereo test "Fly" and "Butterfly"Page 68	RUNGE near vision cards	Page 30
Scissors TitaniumPage 90Single-use Tonometer Prisms L900 LuneauPage 73SLOAN letters - foldable chartPage 28SLOAN Low Contrast chartsPage 43Spare bulbs HEINE* InstrumentsPage 84Spectacle OccluderPage 97Specula Stainless steelPage 91Specula TitaniumPage 91Spielmann OccluderPage 19Spiel PlastersPage 19Stereo testsPage 84Super Pinhole Macula Cabinet LED illuminationPage 49Surgical Container TrayPage 100Surgical InstrumentsPage 86Surgical InstrumentsPage 86Surgical InstrumentsPage 86Surgical InstrumentsPage 86Surgical InstrumentsPage 86Surgical InstrumentsPage 86Tangent Cross for Double Image LocalisationPage 73Faller Acuity Cards* IIPage 86Titmus stereo test "Fly" and "Butterfly"Page 86	Schirmer test	Page 73
Single-use Tonometer Prisms L900 LuneauPage 73SLOAN letters - foldable chartPage 28SLOAN Low Contrast chartsPage 43Spare bulbs HEINE* InstrumentsPage 84Spectacle OccluderPage 57 / 75Specula Stainless steelPage 98Specula TitaniumPage 91 - 92Spielmann OccluderPage 56Spool PlastersPage 68 - 69Super Pinhole Macula Cabinet LED illuminationPage 49Super Pinhole Macula SystemPage 49Surgical Forceps TitaniumPage 86Surgical InstrumentsMiscellaneousSurgical InstrumentsPage 100Surgical InstrumentsPage 86Surgical InstrumentsPage 86Surgical InstrumentsPage 73Suture Forceps TitaniumPage 73Fangent Cross for Double Image LocalisationPage 73Fuller Acuity Cards* IIPage 73Fuller Acuity Cards* IIPage 86Fuller Acuity Cards* IIPage 86Fuller Acuity Cards* IIPage 70Fuller Acuity Cards* II <td< td=""><td>Scissors Stainless steel</td><td>Page 97</td></td<>	Scissors Stainless steel	Page 97
SLOAN letters - foldable chartPage 28SLOAN Low Contrast chartsPage 43Spare bulbs HEINE* InstrumentsPage 84Spectacle OccluderPage 57/75Specula Stainless steelPage 98Specula Stainless steelPage 91 - 92Spielmann OccluderPage 56Spool PlastersPage 68Stereo testsPage 68Super Pinhole Macula Cabinet LED illuminationPage 49Surgical Container TrayPage 80Surgical InstrumentsPage 80Surgical InstrumentsPage 80Surgical InstrumentsPage 80Suture Forceps TitaniumPage 80Fangent Cross for Double Image LocalisationPage 78Faller Acuity Cards* IIPage 70Future stereo test "Fly" and "Butterfly"Page 80	Scissors Titanium	Page 90
SLOAN Low Contrast chartsPage 43Spare bulbs HEINE® InstrumentsPage 84Spectacle OccluderPage 57/75Specula Stainless steelPage 98Specula Stainless steelPage 91-92Spielmann OccluderPage 56Spool PlastersPage 15Stereo testsPage 68-69Super Pinhole Macula Cabinet LED illuminationPage 49Super Pinhole Macula SystemPage 100Surgical Forceps TitaniumPage 86Surgical InstrumentsMiscellaneousSuture Forceps TitaniumPage 86Tangent Cross for Double Image LocalisationPage 78Teller Acuity Cards® IIPage 68Titmus stereo test "Fly" and "Butterfly"Page 68	Single-use Tonometer Prisms L900 Luneau	Page 73
Spare bulbs HEINE® InstrumentsPage 84Spectacle OccluderPage 57/75Specula Stainless steelPage 98Specula TitaniumPage 91 - 92Spielmann OccluderPage 56Spool PlastersPage 15Stereo testsPage 68 - 69Super Pinhole Macula Cabinet LED illuminationPage 49Surgical Container TrayPage 100Surgical InstrumentsPage 86 - 102Surgical InstrumentsPage 86 - 102Surgical InstrumentsPage 86 - 102Surgical Instruments MiscellaneousPage 78Tangent Cross for Double Image LocalisationPage 78Teller Acuity Cards® IIPage 68VerticationPage 27Surgical Struments MiscellaneousPage 27	SLOAN letters – foldable chart	Page 28
Spectacle OccluderPage 57 / 75Specula Stainless steelPage 98Specula TitaniumPage 91 - 92Spielmann OccluderPage 56Spool PlastersPage 15Stereo testsPage 68 - 69Super Pinhole Macula Cabinet LED illuminationPage 49Surgical Container TrayPage 100Surgical InstrumentsPage 86 - 102Surgical Instruments MiscellaneousPage 101 - 102Suture Forceps TitaniumPage 86Tangent Cross for Double Image LocalisationPage 78Teller Acuity Cards* IIPage 68Vertical Stereo test "Fly" and "Butterfly"Page 68	SLOAN Low Contrast charts	Page 43
Specula Stainless steelPage 98Specula TitaniumPage 91 - 92Spielmann OccluderPage 56Spool PlastersPage 15Stereo testsPage 68 - 69Super Pinhole Macula Cabinet LED illuminationPage 49Super Pinhole Macula SystemPage 49Surgical Container TrayPage 80Surgical InstrumentsPage 86Surgical InstrumentsPage 101Suture Forceps TitaniumPage 80Suture Forceps TitaniumPage 80Tangent Cross for Double Image LocalisationPage 78Teller Acuity Cards* IIPage 80Suture Stereo test "Fly" and "Butterfly"Page 80	Spare bulbs HEINE® Instruments	Page 84
Specula TitaniumPage 91 – 92Spielmann OccluderPage 56Spool PlastersPage 15Stereo testsPage 68 – 69Super Pinhole Macula Cabinet LED illuminationPage 49Super Pinhole Macula SystemPage 100Surgical Container TrayPage 86Surgical Forceps TitaniumPage 86Surgical InstrumentsPage 102Suture Forceps TitaniumPage 86Tangent Cross for Double Image LocalisationPage 78Teller Acuity Cards* IIPage 68	Spectacle Occluder	Page 57 / 75
Spielmann OccluderPage 56Spool PlastersPage 15Stereo testsPage 68 - 69Super Pinhole Macula Cabinet LED illuminationPage 49Super Pinhole Macula SystemPage 49Surgical Container TrayPage 100Surgical Forceps TitaniumPage 86Surgical InstrumentsPage 102Surgical Instruments MiscellaneousPage 101 - 102Suture Forceps TitaniumPage 86Tangent Cross for Double Image LocalisationPage 78Teller Acuity Cards* IIPage 68	Specula Stainless steel	Page 98
Spool PlastersPage 15Stereo testsPage 68 – 69Super Pinhole Macula Cabinet LED illuminationPage 49Super Pinhole Macula SystemPage 49Surgical Container TrayPage 100Surgical Forceps TitaniumPage 86Surgical InstrumentsPage 86 – 102Surgical Instruments MiscellaneousPage 80Suture Forceps TitaniumPage 86Tangent Cross for Double Image LocalisationPage 78Teller Acuity Cards* IIPage 68	Specula Titanium	Page 91 – 92
Stereo testsPage 68 – 69Super Pinhole Macula Cabinet LED illuminationPage 49Super Pinhole Macula SystemPage 49Surgical Container TrayPage 100Surgical Forceps TitaniumPage 86Surgical InstrumentsPage 86 – 102Surgical Instruments MiscellaneousPage 86Suture Forceps TitaniumPage 86Tangent Cross for Double Image LocalisationPage 78Teller Acuity Cards® IIPage 68Titmus stereo test "Fly" and "Butterfly"Page 68	Spielmann Occluder	Page 56
Super Pinhole Macula Cabinet LED illuminationPage 49Super Pinhole Macula SystemPage 49Surgical Container TrayPage 100Surgical Forceps TitaniumPage 86Surgical InstrumentsPage 86-102Surgical Instruments MiscellaneousPage 101-102Suture Forceps TitaniumPage 86Tangent Cross for Double Image LocalisationPage 78Teller Acuity Cards® IIPage 68Titmus stereo test "Fly" and "Butterfly"Page 68	Spool Plasters	Page 15
Super Pinhole Macula SystemPage 49Surgical Container TrayPage 100Surgical Forceps TitaniumPage 86Surgical InstrumentsPage 86-102Surgical Instruments MiscellaneousPage 101-102Suture Forceps TitaniumPage 86Tangent Cross for Double Image LocalisationPage 78Teller Acuity Cards® IIPage 68Titmus stereo test "Fly" and "Butterfly"Page 68	Stereo tests	Page 68 – 69
Surgical Container TrayPage 100Surgical Forceps TitaniumPage 86Surgical InstrumentsPage 86 - 102Surgical Instruments MiscellaneousPage 101 - 102Suture Forceps TitaniumPage 86Tangent Cross for Double Image LocalisationPage 78Teller Acuity Cards® IIPage 68Titmus stereo test "Fly" and "Butterfly"Page 68	Super Pinhole Macula Cabinet LED illumination	Page 49
Surgical Forceps TitaniumPage 86Surgical InstrumentsPage 86-102Surgical Instruments MiscellaneousPage 101-102Suture Forceps TitaniumPage 86Tangent Cross for Double Image LocalisationPage 78Teller Acuity Cards* IIPage 27Titmus stereo test "Fly" and "Butterfly"Page 68	Super Pinhole Macula System	Page 49
Surgical InstrumentsPage 86 – 102Surgical Instruments MiscellaneousPage 101 – 102Suture Forceps TitaniumPage 86Tangent Cross for Double Image LocalisationPage 78Teller Acuity Cards® IIPage 27Titmus stereo test "Fly" and "Butterfly"Page 68	Surgical Container Tray	Page 100
Surgical Instruments Miscellaneous Page 101 – 102 Suture Forceps Titanium Page 86 Tangent Cross for Double Image Localisation Page 78 Teller Acuity Cards® II Page 27 Titmus stereo test "Fly" and "Butterfly" Page 68	Surgical Forceps Titanium	Page 86
Suture Forceps Titanium Page 86 Tangent Cross for Double Image Localisation Page 78 Teller Acuity Cards® II Page 27 Titmus stereo test "Fly" and "Butterfly" Page 68	Surgical Instruments	Page 86 – 102
Tangent Cross for Double Image Localisation Page 78 Teller Acuity Cards® II Page 27 Titmus stereo test "Fly" and "Butterfly" Page 68	Surgical Instruments Miscellaneous	Page 101 – 102
Teller Acuity Cards® II Page 27 Titmus stereo test "Fly" and "Butterfly" Page 68	Suture Forceps Titanium	Page 86
Titmus stereo test "Fly" and "Butterfly" Page 68	Tangent Cross for Double Image Localisation	Page 78
	Teller Acuity Cards® II	Page 27
TNO test Page 68	Titmus stereo test "Fly" and "Butterfly"	Page 68
	TNO test	Page 68

Product	Page
Toucan Fixation PD Rule	Page 76
Trabeculectomy Punch	Page 101
Translucent charts Distance, near, intermediary distance	Page 39 – 49
Translucent Low Contrast charts	Page 43
Transport bag for Illuminated Cabinets	Page 37
Trial Frames	Page 62 – 63
Trial Lenses set	Page 64
Tumbling E Response items	Page 78
Tying Forceps Stainless steel	Page 96
Tying Forceps Titanium	Page 88
Universal Trial frame our "special brand"	Page 62
Vectographs	Page 77
Visual Development/Rehab tests	Page 22 – 23
Visual Edge Slant Board	Page 74
Visual Field Fatigue Diffuser	Page 57 / 73
Visual Field tests	Page 72
Waggoner Colour test "Color Vision Testing Made Easy"	Page 71
Wall mount for Illuminated Cabinets	Page 37
Wallcharts	Page 28 / 50
Wound Dressing Materials	Page 16



TRUSETAL VERBANDSTOFFWERK GMBH

... is one of two European partners of the Good-Lite EUROPE Cooperation.

Our brand **eyesfirst**[®] offers you a comprehensive range of Good-Lite products common in Europe as well as products of other highly renownded manufacturers.

In addition to the printed catalogue, we kindly request you to visit our online-shop **www.eyesfirst.eu**, which will be continuously updated during the course of the year.



The company office of **TRUSETAL** VERBANDSTOFFWERK GMBH in Schloss Holte-Stukenbrock (Germany). Your expert partner for all your Ophthalmic products including surgical instruments, dressing materials and wound care needs.





We look forward to being of service to you! Should you have any questions, suggestions or comments please contact us by phone, fax or email.

Please also visit our eyeproducts online-shop: **www.eyesfirst.eu**

Our renowned brands:

EYESFIRST® ORTOPAD® TRU-PACK®

TRUSETAL VERBANDSTOFFWERK GMBH · Konrad-Zuse-Str. 15 · 33758 Schloss Holte-Stukenbrock (Germany) Phone +49 5207 991688 - 0 · Fax +49 5207 991688-28 · info@eyesfirst.eu · orders@eyesfirst.eu · **www.tshs.eu**